3RT2028-2AL24-3MA0

Data sheet



power contactor, AC-3e/AC-3, 38 A, 18.5 kW / 400 V, 3-pole, 230 V AC, 50/60 Hz, auxiliary contacts: 2 NO + 2 NC, spring-loaded terminal, size: S0, captive auxiliary switch, no surge suppressor retrofittable

product brand name	SIRIUS
product designation	Power contactor
product type designation	3RT2
General technical data	
size of contactor	S0
product extension	
 function module for communication 	No
auxiliary switch	No
power loss [W] for rated value of the current	
 at AC in hot operating state 	9.6 W
 at AC in hot operating state per pole 	3.2 W
without load current share typical	10.5 W
insulation voltage	
 of main circuit with degree of pollution 3 rated value 	690 V
of auxiliary circuit with degree of pollution 3 rated value	690 V
surge voltage resistance	
 of main circuit rated value 	6 kV
of auxiliary circuit rated value	6 kV
maximum permissible voltage for protective separation between coil and main contacts according to EN 60947-1	400 V
shock resistance at rectangular impulse	
• at AC	8,3g / 5 ms, 5,3g / 10 ms
shock resistance with sine pulse	
• at AC	13,5g / 5 ms, 8,3g / 10 ms
mechanical service life (operating cycles)	
of contactor typical	10 000 000
 of the contactor with added electronically optimized auxiliary switch block typical 	5 000 000
 of the contactor with added auxiliary switch block typical 	10 000 000
reference code according to IEC 81346-2	Q
Substance Prohibitance (Date)	10/01/2009
Ambient conditions	
installation altitude at height above sea level maximum	2 000 m
ambient temperature	
 during operation 	-25 +60 °C
during storage	-55 +80 °C
relative humidity minimum	10 %
relative humidity at 55 °C according to IEC 60068-2-30 maximum	95 %
Main circuit	
number of poles for main current circuit	3

	3
operating voltage	
 at AC-3 rated value maximum 	690 V
at AC-3e rated value maximum	690 V
operational current	
• at AC-1 at 400 V at ambient temperature 40 °C rated	50 A
value	
• at AC-1	
 up to 690 V at ambient temperature 40 °C rated value 	50 A
— up to 690 V at ambient temperature 60 °C rated	42 A
value	
• at AC-3	
— at 400 V rated value	38 A
— at 500 V rated value	32 A
— at 690 V rated value	21 A
• at AC-3e	
— at 400 V rated value	38 A
— at 500 V rated value	32 A
— at 690 V rated value	21 A
• at AC-4 at 400 V rated value	22 A
• at AC-5a up to 690 V rated value	44 A
• at AC-5b up to 400 V rated value	31.5 A
• at AC-6a	
— up to 230 V for current peak value n=20 rated value	30.8 A
— up to 400 V for current peak value n=20 rated value	30.8 A
— up to 500 V for current peak value n=20 rated value	30.8 A
— up to 690 V for current peak value n=20 rated value	21 A
• at AC-6a	
— up to 230 V for current peak value n=30 rated value	20.5 A
— up to 400 V for current peak value n=30 rated value	20.5 A
— up to 500 V for current peak value n=30 rated value	21.4 A
— up to 690 V for current peak value n=30 rated value	21 A
minimum cross-section in main circuit at maximum AC-1 rated	10 mm²
	10 11111
value	10 11111
value operational current for approx. 200000 operating cycles at	12 A
value operational current for approx. 200000 operating cycles at AC-4	
value operational current for approx. 200000 operating cycles at AC-4 • at 400 V rated value	12 A
value operational current for approx. 200000 operating cycles at AC-4 • at 400 V rated value • at 690 V rated value	12 A
value operational current for approx. 200000 operating cycles at AC-4 • at 400 V rated value • at 690 V rated value operational current	12 A
value operational current for approx. 200000 operating cycles at AC-4 • at 400 V rated value • at 690 V rated value operational current • at 1 current path at DC-1	12 A 12 A
value operational current for approx. 200000 operating cycles at AC-4 • at 400 V rated value • at 690 V rated value operational current • at 1 current path at DC-1 — at 24 V rated value	12 A 12 A 35 A
value operational current for approx. 200000 operating cycles at AC-4 • at 400 V rated value • at 690 V rated value operational current • at 1 current path at DC-1 — at 24 V rated value — at 60 V rated value	12 A 12 A 35 A 20 A
value operational current for approx. 200000 operating cycles at AC-4 • at 400 V rated value • at 690 V rated value operational current • at 1 current path at DC-1 — at 24 V rated value — at 60 V rated value — at 110 V rated value	12 A 12 A 35 A 20 A 4.5 A
value operational current for approx. 200000 operating cycles at AC-4 • at 400 V rated value • at 690 V rated value operational current • at 1 current path at DC-1 — at 24 V rated value — at 60 V rated value — at 110 V rated value — at 220 V rated value	12 A 12 A 35 A 20 A 4.5 A 1 A
value operational current for approx. 200000 operating cycles at AC-4 • at 400 V rated value • at 690 V rated value operational current • at 1 current path at DC-1 — at 24 V rated value — at 60 V rated value — at 110 V rated value — at 220 V rated value — at 440 V rated value — at 440 V rated value	12 A 12 A 35 A 20 A 4.5 A 1 A 0.4 A
value operational current for approx. 200000 operating cycles at AC-4 • at 400 V rated value • at 690 V rated value operational current • at 1 current path at DC-1 — at 24 V rated value — at 60 V rated value — at 110 V rated value — at 220 V rated value — at 440 V rated value — at 600 V rated value	12 A 12 A 35 A 20 A 4.5 A 1 A 0.4 A
value operational current for approx. 200000 operating cycles at AC-4 • at 400 V rated value • at 690 V rated value operational current • at 1 current path at DC-1 — at 24 V rated value — at 60 V rated value — at 110 V rated value — at 220 V rated value — at 440 V rated value — at 600 V rated value — at 600 V rated value — at 600 V rated value • with 2 current paths in series at DC-1	12 A 12 A 35 A 20 A 4.5 A 1 A 0.4 A
value operational current for approx. 200000 operating cycles at AC-4 • at 400 V rated value • at 690 V rated value operational current • at 1 current path at DC-1 — at 24 V rated value — at 60 V rated value — at 110 V rated value — at 220 V rated value — at 440 V rated value — at 600 V rated value — at 22 V rated value • with 2 current paths in series at DC-1 — at 24 V rated value	12 A 12 A 35 A 20 A 4.5 A 1 A 0.4 A 0.25 A
operational current for approx. 200000 operating cycles at AC-4 • at 400 V rated value • at 690 V rated value operational current • at 1 current path at DC-1 — at 24 V rated value — at 60 V rated value — at 110 V rated value — at 220 V rated value — at 440 V rated value — at 600 V rated value • with 2 current paths in series at DC-1 — at 24 V rated value — at 600 V rated value — at 600 V rated value	12 A 12 A 35 A 20 A 4.5 A 1 A 0.4 A 0.25 A
value operational current for approx. 200000 operating cycles at AC-4 • at 400 V rated value • at 690 V rated value operational current • at 1 current path at DC-1 — at 24 V rated value — at 60 V rated value — at 110 V rated value — at 220 V rated value — at 440 V rated value — at 600 V rated value — at 600 V rated value — at 600 V rated value • with 2 current paths in series at DC-1 — at 24 V rated value — at 60 V rated value — at 60 V rated value — at 110 V rated value — at 110 V rated value	12 A 12 A 35 A 20 A 4.5 A 1 A 0.4 A 0.25 A
operational current for approx. 200000 operating cycles at AC-4 • at 400 V rated value • at 690 V rated value operational current • at 1 current path at DC-1 — at 24 V rated value — at 60 V rated value — at 110 V rated value — at 220 V rated value — at 440 V rated value — at 600 V rated value — at 24 V rated value — at 600 V rated value — at 600 V rated value • with 2 current paths in series at DC-1 — at 24 V rated value — at 60 V rated value — at 110 V rated value — at 220 V rated value	12 A 12 A 35 A 20 A 4.5 A 1 A 0.4 A 0.25 A 35 A 35 A 35 A
operational current for approx. 200000 operating cycles at AC-4 • at 400 V rated value • at 690 V rated value operational current • at 1 current path at DC-1 — at 24 V rated value — at 110 V rated value — at 110 V rated value — at 440 V rated value — at 600 V rated value — at 600 V rated value — at 600 V rated value — at 220 V rated value — at 600 V rated value — at 24 V rated value • with 2 current paths in series at DC-1 — at 24 V rated value — at 60 V rated value — at 440 V rated value — at 600 V rated value — at 600 V rated value — at 600 V rated value	12 A 12 A 12 A 35 A 20 A 4.5 A 1 A 0.4 A 0.25 A 35 A 35 A 35 A 35 A 35 A
operational current for approx. 200000 operating cycles at AC-4 • at 400 V rated value • at 690 V rated value operational current • at 1 current path at DC-1 — at 24 V rated value — at 600 V rated value — at 110 V rated value — at 220 V rated value — at 440 V rated value — at 600 V rated value — at 600 V rated value — at 600 V rated value • with 2 current paths in series at DC-1 — at 24 V rated value — at 600 V rated value — at 440 V rated value — at 600 V rated value	12 A 12 A 12 A 20 A 4.5 A 1 A 0.4 A 0.25 A 35 A 35 A 35 A 35 A 36 A 37 A 38
operational current for approx. 200000 operating cycles at AC-4 • at 400 V rated value • at 690 V rated value operational current • at 1 current path at DC-1 — at 24 V rated value — at 60 V rated value — at 110 V rated value — at 220 V rated value — at 440 V rated value — at 600 V rated value — at 600 V rated value — at 600 V rated value • with 2 current paths in series at DC-1 — at 24 V rated value — at 110 V rated value — at 440 V rated value — at 600 V rated value — at 600 V rated value — at 600 V rated value — at 220 V rated value — at 220 V rated value — at 24 V rated value — at 240 V rated value — at 440 V rated value — at 600 V rated value	12 A 12 A 12 A 35 A 20 A 4.5 A 1 A 0.4 A 0.25 A 35 A 35 A 35 A 36 A 37 A 38
poperational current for approx. 200000 operating cycles at AC-4 • at 400 V rated value • at 690 V rated value operational current • at 1 current path at DC-1 — at 24 V rated value — at 60 V rated value — at 110 V rated value — at 440 V rated value — at 600 V rated value • with 2 current paths in series at DC-1 — at 24 V rated value — at 110 V rated value • at 110 V rated value • with 2 current paths in series at DC-1 — at 24 V rated value — at 110 V rated value — at 600 V rated value — at 440 V rated value — at 220 V rated value — at 220 V rated value — at 220 V rated value — at 24 V rated value — at 440 V rated value — at 600 V rated value — at 600 V rated value • with 3 current paths in series at DC-1 — at 24 V rated value • with 3 current paths in series at DC-1 — at 24 V rated value — at 60 V rated value	12 A 12 A 12 A 20 A 4.5 A 1 A 0.4 A 0.25 A 35 A 35 A 35 A 36 A 37 A 38
operational current for approx. 200000 operating cycles at AC-4 • at 400 V rated value • at 690 V rated value operational current • at 1 current path at DC-1 — at 24 V rated value — at 110 V rated value — at 110 V rated value — at 440 V rated value — at 600 V rated value — at 600 V rated value — at 24 V rated value — at 600 V rated value • with 2 current paths in series at DC-1 — at 24 V rated value — at 110 V rated value — at 60 V rated value — at 60 V rated value — at 220 V rated value — at 24 V rated value — at 24 V rated value — at 24 V rated value — at 600 V rated value — at 600 V rated value — at 600 V rated value • with 3 current paths in series at DC-1 — at 24 V rated value — at 100 V rated value	12 A 12 A 12 A 20 A 4.5 A 1 A 0.4 A 0.25 A 35 A 35 A 35 A 36 A 37 A 38
operational current for approx. 200000 operating cycles at AC-4 • at 400 V rated value • at 690 V rated value operational current • at 1 current path at DC-1 — at 24 V rated value — at 110 V rated value — at 220 V rated value — at 440 V rated value — at 600 V rated value — at 600 V rated value • with 2 current paths in series at DC-1 — at 24 V rated value — at 60 V rated value — at 220 V rated value — at 24 V rated value — at 24 V rated value — at 24 V rated value — at 600 V rated value — at 24 V rated value — at 24 V rated value — at 24 V rated value — at 20 V rated value	12 A 12 A 12 A 20 A 4.5 A 1 A 0.4 A 0.25 A 35 A 35 A 35 A 35 A 36 A 37 A 38
operational current for approx. 200000 operating cycles at AC-4 • at 400 V rated value • at 690 V rated value operational current • at 1 current path at DC-1 — at 24 V rated value — at 110 V rated value — at 110 V rated value — at 440 V rated value — at 600 V rated value — at 600 V rated value — at 24 V rated value — at 600 V rated value • with 2 current paths in series at DC-1 — at 24 V rated value — at 110 V rated value — at 60 V rated value — at 60 V rated value — at 220 V rated value — at 24 V rated value — at 24 V rated value — at 24 V rated value — at 600 V rated value — at 600 V rated value — at 600 V rated value • with 3 current paths in series at DC-1 — at 24 V rated value — at 100 V rated value	12 A 12 A 12 A 20 A 4.5 A 1 A 0.4 A 0.25 A 35 A 35 A 35 A 36 A 37 A 38

	1041/	00.4
	— at 24 V rated value	20 A
- with 2 current paths in series at DC-3 at DC-5 - at 24 V raied value - at 60 V raied value - at 110 V raied value - at 220 V raied value - at 440 V raied value - at 600 V raied val		
		0.06 A
	·	
	— at 24 V rated value	35 A
	— at 60 V rated value	35 A
	— at 110 V rated value	15 A
■ with 3 current paths in series at DC-3 at DC-5	— at 220 V rated value	3 A
With 3 current paths in series at DC-3 at DC-5	— at 440 V rated value	0.27 A
	— at 600 V rated value	0.16 A
	 with 3 current paths in series at DC-3 at DC-5 	
	— at 24 V rated value	35 A
- at 220 V rated value - at 440 V rated value - 20 A A - 24 A C A - 25 A C A - 25 A C A - 26 A C A -	— at 60 V rated value	35 A
	— at 110 V rated value	35 A
A	— at 220 V rated value	10 A
at AC-3	— at 440 V rated value	0.6 A
* at AC-3	— at 600 V rated value	0.6 A
at 230 V rated value at 400 V rated value at 690 V rated value at 690 V rated value at 690 V rated value at 230 V rated value at 250 V rated value at 590 V rated value at 590 V rated value at 690 V rated value at	operating power	
at 400 V rated value at 690 V rated value at 690 V rated value at 690 V rated value at 400 V rated value at 690 V roted value at 690 V for current peak value n=20 rated value up to 500 V for current peak value n=20 rated value up to 500 V for current peak value n=20 rated value up to 500 V for current peak value n=30		
at 400 V rated value at 690 V rated value at 690 V rated value at 690 V rated value at 400 V rated value at 690 V roted value at 690 V for current peak value n=20 rated value up to 500 V for current peak value n=20 rated value up to 500 V for current peak value n=20 rated value up to 500 V for current peak value n=30	— at 230 V rated value	11 kW
at 500 V rated value at 690 V rated value at 230 V rated value at 230 V rated value at 400 V rated value at 400 V rated value at 690 V rot current peak value n=20 rated value at 690 V rot current peak value n=20 rated value at 690 V for current peak value n=20 rated value at 690 V for current peak value n=20 rated value at 690 V for current peak value n=30 rated value at 690 V for current peak value n=30 rated value at 690 V for current peak value n=30 rated value at 690 V for current peak value n=30 rated value at 690 V for current peak value n=30 rated value at 690 V for current peak value n=30 rated value at 690 V for current peak value n=30 rated value at 690 V for current peak value n=30 rated value at 690 V for current peak value n=30 rated value at 690 V for current peak value n=30 rated value at 690 V for current peak value n=30 rated value at 690 V for current for 600 V for 600 V for current for 600 V	— at 400 V rated value	
at 690 V rated value at AC-3e — at 230 V rated value — at 400 V rated value — at 500 V rated value — at 500 V rated value — at 690 V rated value operating power for approx. 200000 operating cycles at AC- 4 at 400 V rated value — at 690 V rated value — at 690 V rated value — at 690 V rated value — to 230 V for current peak value n=20 rated value — up to 200 V for current peak value n=20 rated value — up to 800 V for current peak value n=20 rated value — up to 890 V for current peak value n=20 rated value — up to 230 V for current peak value n=30 rated value — up to 400 V for current peak value n=30 rated value — up to 800 V for current to cold operating state up to 40 °C — ilimited to 1 s switching at zero current maximum — ilimited to 1 s switching at zero current maximum — ilimited to 5 s witching at zero current maximum — ilimited to 60 s switching at ze		
at AC-3e —at 230 V rated value —at 690 V rated value —at 680 V r		
- at 230 V rated value - at 400 V rated value - at 590 V rated value - at 590 V rated value - at 590 V rated value - at 690 V rated value - up to 230 V for current peak value n=20 rated value - up to 500 V for current peak value n=20 rated value - up to 500 V for current peak value n=20 rated value - up to 500 V for current peak value n=20 rated value - up to 500 V for current peak value n=20 rated value - up to 500 V for current peak value n=30 rated value - up		
- at 400 V rated value - at 500 V rated value - at 690 V rated value operating power for approx. 200000 operating cycles at AC- 4 • at 400 V rated value • at 690 V rated value • up to 230 V for current peak value n=20 rated value • up to 500 V for current peak value n=20 rated value • up to 500 V for current peak value n=20 rated value • up to 500 V for current peak value n=20 rated value • up to 500 V for current peak value n=20 rated value • up to 500 V for current peak value n=20 rated value • up to 500 V for current peak value n=20 rated value • up to 500 V for current peak value n=30 rated value • up to 500 V for current peak value n=30 rated value • up to 690 V for current peak value n=30 rated value • up to 690 V for current peak value n=30 rated value • up to 690 V for current peak value n=30 rated value • up to 690 V for current peak value n=30 rated value • up to 690 V for current peak value n=30 rated value • up to 690 V for current peak value n=30 rated value • up to 690 V for current peak value n=30 rated value • up to 690 V for current peak value n=30 rated value • up to 690 V for current peak value n=30 rated value • up to 690 V for current peak value n=30 rated value • up to 690 V for current peak value n=30 rated value • short-time withstand current in cold operating state up to 40 °C • limited to 1s switching at zero current maximum • limited to 1s switching at zero current maximum • limited to 3s switching at zero current maximum • limited to 3s switching at zero current maximum • limited to 6s switching at zero current maximum • limited to 6s switching at zero current maximum • limited to 6s switching at zero current maximum • limited to 6s switching at zero current maximum • limited to 6s switching at zero current maximum • limited to 6s switching at zero current maximum • limited to 6s switching at zero current maximum • limited to 6s switching at zero current maximum • limited to 6s switching at zero current maximum •		11 kW
- at 500 V rated value - at 690 V rated value operating power for approx. 200000 operating cycles at AC-4 • at 400 V rated value • at 690 V rated value • at 690 V rated value • up to 230 V for current peak value n=20 rated value • up to 400 V for current peak value n=20 rated value • up to 690 V for current peak value n=20 rated value • up to 690 V for current peak value n=20 rated value • up to 690 V for current peak value n=20 rated value • up to 500 V for current peak value n=20 rated value • up to 500 V for current peak value n=20 rated value • up to 500 V for current peak value n=30 rated value • up to 500 V for current peak value n=30 rated value • up to 500 V for current peak value n=30 rated value • up to 500 V for current peak value n=30 rated value • up to 690 V for current peak value n=30 rated value • up to 690 V for current peak value n=30 rated value • up to 690 V for current peak value n=30 rated value • up to 690 V for current peak value n=30 rated value • up to 500 V for current peak value n=30 rated value • up to 500 V for current peak value n=30 rated value • up to 500 V for current peak value n=30 rated value • up to 500 V for current peak value n=30 rated value • up to 690 V for current peak value n=30 rated value • up to 690 V for current peak value n=30 rated value • up to 500 V for current peak value n=30 rated value • up to 500 V for current peak value n=30 rated value • up to 500 V for current peak value n=30 rated value • up to 500 V for current peak value n=30 rated value • up to 690 V for current peak value n=30 rated value • up to 500 V for current peak value n=30 rated value • up to 690 V for current peak value n=30 rated value • up to 690 V for current peak value n=30 rated value • up to 690 V for current peak value n=30 rated value • up to 690 V for current peak value n=30 rated value • up to 690 V for current peak value n=30 rated value • up to 690 V for current peak value n=30 rated value • up to 690 V for current peak value n=30 rated value • up to 690 V for current peak va		
operating power for approx. 200000 operating cycles at AC-4 at 400 V rated value at 590 V rated value operating apparent power at AC-6a up to 230 V for current peak value n=20 rated value up to 500 V for current peak value n=20 rated value up to 690 V for current peak value n=20 rated value operating apparent power at AC-6a up to 500 V for current peak value n=20 rated value up to 690 V for current peak value n=20 rated value operating apparent power at AC-6a up to 230 V for current peak value n=30 rated value up to 400 V for current peak value n=30 rated value up to 500 V for current peak value n=30 rated value up to 500 V for current peak value n=30 rated value up to 500 V for current peak value n=30 rated value sup to 500 V for current peak value n=30 rated value up to 500 V for current peak value n=30 rated value up to 500 V for current peak value n=30 rated value sup to 690 V for current peak value n=30 rated value up to 500 V for current peak value n=30 rated value sup to 690 V for current peak value n=30 rated value ilimited to 1 s switching at zero current maximum ilimited to 5 s switching at zero current maximum ilimited to 30 s switching at zero current maximum ilimited to 60 s switching at zero current maximum ilimited to 60 s switching at zero current maximum ilimited to 60 s switching at zero current maximum ilimited to 60 s switching at zero current maximum ilimited to 60 s switching at zero current maximum ilimited to 60 s switching at zero current maximum ilimited to 60 s switching at zero current maximum ilimited to 60 s switching at zero current maximum ilimited to 60 s switching at zero current maximum ilimited to 60 s switching at zero current maximum ilimited to 60 s switching at zero current maximum ilimited to 60 s switching at zero current maximum ilimited to 60 s switching at zero current maximum ilimited to 60 s switching at zero current maximum ilimited to 60 s switching at zero current maximum ilimited to 60 s switching at zero current maximum ilimited to 60 s switching at zero curr		
operating power for approx. 200000 operating cycles at AC-4 • at 400 V rated value • at 690 V rated value • up to 230 V for current peak value n=20 rated value • up to 500 V for current peak value n=20 rated value • up to 500 V for current peak value n=20 rated value • up to 690 V for current peak value n=20 rated value • up to 690 V for current peak value n=30 rated value • up to 500 V for current peak value n=30 rated value • up to 500 V for current peak value n=30 rated value • up to 500 V for current peak value n=30 rated value • up to 500 V for current peak value n=30 rated value • up to 500 V for current peak value n=30 rated value • up to 500 V for current peak value n=30 rated value • up to 690 V for current peak value n=30 rated value • up to 690 V for current peak value n=30 rated value • up to 690 V for current peak value n=30 rated value • up to 690 V for current peak value n=30 rated value • up to 690 V for current peak value n=30 rated value • up to 690 V for current peak value n=30 rated value • up to 690 V for current peak value n=30 rated value • up to 500 V for current peak value n=30 rated value • up to 690 V for current peak value n=30 rated value • up to 690 V for current peak value n=30 rated value • up to 690 V for current peak value n=30 rated value • up to 690 V for current peak value n=30 rated value • up to 690 V for current peak value n=30 rated value • up to 690 V for current peak value n=30 rated value • up to 690 V for current peak value n=30 rated value • up to 690 V for current peak value n=30 rated value • up to 690 V for current peak value n=30 rated value • up to 690 V for current peak value n=30 rated value • up to 690 V for current peak value n=30 rated value • up to 690 V for current peak value n=30 rated value • up to 690 V for current peak value n=30 rated value • up to 690 V for current peak value n=30 rated value • up to 690 V for current peak value n=30 rated value • up to 690 V for current peak value n=30 rated value • up to 690 V for current peak value n=30 rated v		
• at 400 V rated value • at 690 V rated value • at 690 V rated value • at 690 V rated value • up to 230 V for current peak value n=20 rated value • up to 400 V for current peak value n=20 rated value • up to 500 V for current peak value n=20 rated value • up to 690 V for current peak value n=20 rated value • up to 230 V for current peak value n=20 rated value • up to 230 V for current peak value n=30 rated value • up to 500 V for current peak value n=30 rated value • up to 500 V for current peak value n=30 rated value • up to 690 V for current peak value n=30 rated value • up to 690 V for current peak value n=30 rated value • up to 690 V for current peak value n=30 rated value • limited to 1 s switching at zero current maximum • limited to 1 s switching at zero current maximum • limited to 10 s switching at zero current maximum • limited to 30 s switching at zero current maximum • limited to 60 s switching at zero current maximum • limited to 60 s switching at zero current maximum • limited to 60 s switching at zero current maximum • limited to 60 s switching at zero current maximum • limited to 60 s switching at zero current maximum • limited to 60 s switching at zero current maximum • limited to 60 s switching at zero current maximum • limited to 60 s switching at zero current maximum • limited to 60 s switching at zero current maximum • limited to 60 s switching at zero current maximum • limited to 60 s switching at zero current maximum • limited to 60 s switching at zero current maximum • limited to 60 s switching at zero current maximum • limited to 60 s switching at zero current maximum • limited to 60 s switching at zero current maximum • limited to 60 s switching at zero current maximum • limited to 60 s switching at zero current maximum • limited to 60 s switching at zero current maximum • limited to 60 s switching at zero current maximum • limited		
at 690 V rated value operating apparent power at AC-6a up to 230 V for current peak value n=20 rated value up to 400 V for current peak value n=20 rated value up to 690 V for current peak value n=20 rated value up to 690 V for current peak value n=20 rated value operating apparent power at AC-6a up to 230 V for current peak value n=20 rated value up to 690 V for current peak value n=30 rated value up to 500 V for current peak value n=30 rated value up to 500 V for current peak value n=30 rated value up to 690 V for current peak value n=30 rated value up to 690 V for current peak value n=30 rated value in to 690 V for current peak value n=30 rated value in the 690 V for current peak value n=30 rated value in the 690 V for current peak value n=30 rated value in the 690 V for current peak value n=30 rated value in the 690 V for current peak value n=30 rated value in the 690 V for current peak value n=30 rated value in the 690 V for current peak value n=30 rated value in the 690 V for current peak value n=30 rated value in the 690 V for current peak value n=30 rated value 593 A; Use minimum cross-section acc. to AC-1 rated value in the 690 S switching at zero current maximum in the 690 S switching at zero current maximum in the 690 S switching at zero current maximum in the 690 S switching at zero current maximum in the 690 S switching at zero current maximum in the 690 S switching at zero current maximum in the 690 S switching at zero current maximum in the 690 S switching at zero current maximum in the 690 S switching at zero current maximum in the 690 S switching at zero current maximum in the 690 S switching at zero current maximum in the 690 S switching at zero current maximum in the 690 S switching at zero current maximum in the 690 S switching at zero current maximum in the 690 S switching at zero current maximum in the 690 S switching at zero current maximum in the 690 S switching at zero current maximum in the 690 S switching at zero current maximum in the 690 S sw		
operating apparent power at AC-6a • up to 230 V for current peak value n=20 rated value • up to 400 V for current peak value n=20 rated value • up to 590 V for current peak value n=20 rated value • up to 590 V for current peak value n=20 rated value • up to 590 V for current peak value n=30 rated value • up to 230 V for current peak value n=30 rated value • up to 400 V for current peak value n=30 rated value • up to 590 V for current peak value n=30 rated value • up to 590 V for current peak value n=30 rated value • up to 590 V for current peak value n=30 rated value • up to 690 V for current peak value n=30 rated value • up to 690 V for current peak value n=30 rated value short-time withstand current in cold operating state up to 40 °C • limited to 1 s switching at zero current maximum • limited to 10 s switching at zero current maximum • limited to 10 s switching at zero current maximum • limited to 10 s switching at zero current maximum • limited to 60 s switching at zero current maximum	 at 400 V rated value 	6 kW
up to 230 V for current peak value n=20 rated value up to 400 V for current peak value n=20 rated value up to 500 V for current peak value n=20 rated value up to 690 V for current peak value n=20 rated value up to 690 V for current peak value n=20 rated value up to 230 V for current peak value n=30 rated value up to 230 V for current peak value n=30 rated value up to 400 V for current peak value n=30 rated value up to 500 V for current peak value n=30 rated value up to 500 V for current peak value n=30 rated value up to 690 V for current peak value n=30 rated value up to 500 V for current peak value n=30 rated value up to 690 V for c	 at 690 V rated value 	10.3 kW
up to 400 V for current peak value n=20 rated value up to 500 V for current peak value n=20 rated value up to 690 V for current peak value n=30 rated value up to 230 V for current peak value n=30 rated value up to 400 V for current peak value n=30 rated value up to 400 V for current peak value n=30 rated value up to 500 V for current peak value n=30 rated value up to 690 V for c	operating apparent power at AC-6a	
up to 500 V for current peak value n=20 rated value up to 690 V for current peak value n=20 rated value operating apparent power at AC-6a up to 230 V for current peak value n=30 rated value up to 400 V for current peak value n=30 rated value up to 500 V for current peak value n=30 rated value up to 690 V for current peak value n=30 rated value up to 690 V for current peak value n=30 rated value up to 690 V for current peak value n=30 rated value short-time withstand current in cold operating state up to 40 °C ilmited to 1 s switching at zero current maximum ilmited to 5 s switching at zero current maximum ilmited to 10 s switching at zero current maximum ilmited to 3 s switching at zero current maximum ilmited to 60 s switching at zero	 up to 230 V for current peak value n=20 rated value 	12.2 kVA
• up to 690 V for current peak value n=20 rated value operating apparent power at AC-6a • up to 230 V for current peak value n=30 rated value • up to 400 V for current peak value n=30 rated value • up to 500 V for current peak value n=30 rated value • up to 690 V for current peak value n=30 rated value • up to 690 V for current peak value n=30 rated value short-time withstand current in cold operating state up to 40 °C • limited to 1 s switching at zero current maximum • limited to 5 s switching at zero current maximum • limited to 10 s switching at zero current maximum • limited to 30 s switching at zero current maximum • limited to 60 s sw	 up to 400 V for current peak value n=20 rated value 	21.3 kVA
• up to 690 V for current peak value n=20 rated value operating apparent power at AC-6a • up to 230 V for current peak value n=30 rated value • up to 400 V for current peak value n=30 rated value • up to 500 V for current peak value n=30 rated value • up to 690 V for current peak value n=30 rated value • up to 690 V for current peak value n=30 rated value short-time withstand current in cold operating state up to 40 °C • limited to 1 s switching at zero current maximum • limited to 5 s switching at zero current maximum • limited to 10 s switching at zero current maximum • limited to 30 s switching at zero current maximum • limited to 60 s sw	 up to 500 V for current peak value n=20 rated value 	26.6 kVA
operating apparent power at AC-6a • up to 230 V for current peak value n=30 rated value • up to 400 V for current peak value n=30 rated value • up to 500 V for current peak value n=30 rated value • up to 690 V for current peak value n=30 rated value • up to 690 V for current peak value n=30 rated value short-time withstand current in cold operating state up to 40 °C • limited to 1 s switching at zero current maximum • limited to 5 s switching at zero current maximum • limited to 10 s switching at zero current maximum • limited to 30 s switching at zero current maximum • limited to 60 s switching at zero current maximum • limited to 60 s switching at zero current maximum • limited to 60 s switching at zero current maximum • limited to 60 s switching at zero current maximum • limited to 60 s switching at zero current maximum 1000 1/h • at AC-1 maximum • at AC-2 maximum • at AC-2 maximum • at AC-3 maximum • at AC-3 maximum • at AC-3 maximum • at AC-4 maximum		25 kVA
up to 230 V for current peak value n=30 rated value up to 400 V for current peak value n=30 rated value up to 500 V for current peak value n=30 rated value up to 690 V for current peak value n=30 rated value up to 690 V for current peak value n=30 rated value short-time withstand current in cold operating state up to 40 °C ilimited to 1 s switching at zero current maximum ilimited to 5 s switching at zero current maximum ilimited to 10 s switching at zero current maximum ilimited to 30 s switching at zero current maximum ilimited to 60 s switching at zero current		
 up to 400 V for current peak value n=30 rated value up to 500 V for current peak value n=30 rated value up to 690 V for current peak value n=30 rated value short-time withstand current in cold operating state up to 40 °C limited to 1 s switching at zero current maximum limited to 5 s switching at zero current maximum limited to 10 s switching at zero current maximum limited to 30 s switching at zero current maximum limited to 60 s switching at zero current maximum limited to 60 s switching at zero current maximum limited to 60 s switching at zero current maximum limited to 60 s switching at zero current maximum 1000 1/h at AC-1 maximum at AC-2 maximum at AC-3 maximum at AC-3 maximum at AC-4 maximum at AC-5 maximum at AC-4 maximum at AC-5 maximum at AC-4 maximum at AC-4 maximum at AC-4 maximum 		8.1 kVA
up to 500 V for current peak value n=30 rated value up to 690 V for current peak value n=30 rated value short-time withstand current in cold operating state up to 40 °C ilimited to 1 s switching at zero current maximum ilimited to 5 s switching at zero current maximum ilimited to 10 s switching at zero current maximum ilimited to 30 s switching at zero current maximum ilimited to 60 s switching at zero curren		
• up to 690 V for current peak value n=30 rated value short-time withstand current in cold operating state up to 40 °C • limited to 1 s switching at zero current maximum • limited to 5 s switching at zero current maximum • limited to 10 s switching at zero current maximum • limited to 30 s switching at zero current maximum • limited to 60 s switching at zero current maximum • limited to 60 s switching at zero current maximum • limited to 60 s switching at zero current maximum • limited to 60 s switching at zero current maximum no-load switching frequency • at AC 5 000 1/h operating frequency • at AC-1 maximum 1 000 1/h • at AC-2 maximum 750 1/h • at AC-3 maximum • at AC-4 maximum 750 1/h • at AC-4 maximum 250 1/h Control circuit/ Control	·	
short-time withstand current in cold operating state up to 40 °C • limited to 1 s switching at zero current maximum • limited to 5 s switching at zero current maximum • limited to 10 s switching at zero current maximum • limited to 10 s switching at zero current maximum • limited to 30 s switching at zero current maximum • limited to 30 s switching at zero current maximum • limited to 60 s switching at zero current maximum • limited to 60 s switching at zero current maximum • limited to 60 s switching at zero current maximum 100 A; Use minimum cross-section acc. to AC-1 rated value 102 A; Use minimum cross-section acc. to AC-1 rated value 103 A; Use minimum cross-section acc. to AC-1 rated value 104 A; Use minimum cross-section acc. to AC-1 rated value 105 A; Use minimum cross-section acc. to AC-1 rated value 106 A; Use minimum cross-section acc. to AC-1 rated value 107 A; Use minimum cross-section acc. to AC-1 rated value 108 A; Use minimum cross-section acc. to AC-1 rated value 109 A; Use minimum cross-section acc. to AC-1 rated value 100 A; Use minimum cross-section acc. to AC-1 rated value 100 A; Use minimum cross-section acc. to AC-1 rated value 109 A; Use minimum cross-section acc. to AC-1 rated value 100 A; Use minimum cross-section acc. to AC-1 rated value 109 A; Use minimum cross-section acc. to AC-1 rated value 100 A; Use minimum cross-section acc. to AC-1 rated value 100 A; Use minimum cross-section acc. to AC-1 rated value 100 A; Use minimum cross-section acc. to AC-1 rated value 100 A; Use minimum cross-section acc. to AC-1 rated value 100 A; Use minimum cross-section acc. to AC-1 rated value 100 A; Use minimum cross-section acc. to AC-1 rated value 100 A; Use minimum cross-section acc. to AC-1 rated value 100 A; Use minimum cross-section acc. to AC-1 rated value 100 A; Use minimum cross-section acc. to AC-1 rated value 100 A; Use minimum cross-section acc. to AC-1 rated value 100 A; Use minimum cross-section acc. to AC-1 rated value 100 A; Use minimum cross-secti		
1		
 limited to 5 s switching at zero current maximum limited to 10 s switching at zero current maximum limited to 30 s switching at zero current maximum limited to 30 s switching at zero current maximum limited to 60 s switching at zero current maximum limited to 60 s switching at zero current maximum limited to 60 s switching at zero current maximum 162 A; Use minimum cross-section acc. to AC-1 rated value no-load switching frequency at AC operating frequency at AC-1 maximum at AC-2 maximum at AC-3 maximum at AC-3 e maximum at AC-4 maximum 250 1/h Control circuit/ Control 		
 limited to 5 s switching at zero current maximum limited to 10 s switching at zero current maximum limited to 30 s switching at zero current maximum limited to 30 s switching at zero current maximum limited to 60 s switching at zero current maximum limited to 60 s switching at zero current maximum limited to 60 s switching at zero current maximum 162 A; Use minimum cross-section acc. to AC-1 rated value no-load switching frequency at AC operating frequency at AC-1 maximum at AC-2 maximum at AC-3 maximum at AC-3 e maximum at AC-4 maximum 250 1/h Control circuit/ Control 	 limited to 1 s switching at zero current maximum 	593 A; Use minimum cross-section acc. to AC-1 rated value
 limited to 10 s switching at zero current maximum limited to 30 s switching at zero current maximum limited to 60 s switching at zero current maximum limited to 60 s switching at zero current maximum no-load switching frequency at AC operating frequency at AC-1 maximum at AC-2 maximum at AC-3 maximum at AC-3 e maximum at AC-4 maximum at AC-4 maximum at AC-4 maximum at AC-4 maximum at AC-5 maximum at AC-5 maximum at AC-6 maximum at AC-7 maximum at AC-1 maximum at AC-1 maximum at AC-3 maximum at AC-4 maximum at AC-5 maximum at AC-6 maximum at AC-7 maximum at AC-1 maximum at AC-2 maximum at AC-3 maximum at AC-3 maximum at AC-4 maximum at AC-1 maximum at AC-3 maximum at AC-4 maximum at AC-4 maximum at AC-5 maximum at AC-6 maximum at AC-7 maximum at AC-8 maximum at AC-9 maximum at AC-9 maximum at AC-1 maximum<td>-</td><td>341 A; Use minimum cross-section acc. to AC-1 rated value</td>	-	341 A; Use minimum cross-section acc. to AC-1 rated value
 limited to 30 s switching at zero current maximum limited to 60 s switching at zero current maximum no-load switching frequency at AC operating frequency at AC-1 maximum at AC-2 maximum at AC-3 maximum at AC-3 maximum at AC-3 e maximum at AC-4 maximum at AC-4 maximum at AC-4 maximum at AC-50 1/h at AC-60 maximum at AC-70 maximum at AC-8 maximum at AC-9 maximum at AC-9 maximum at AC-1 maximum at AC-1 maximum at AC-2 maximum at AC-3 maximum at AC-4 maximum at AC-50 1/h at AC-60 maximum at AC-60 maximum at AC-60 maximum at AC-70 maximum at AC-9 max	-	
Ilimited to 60 s switching at zero current maximum no-load switching frequency	-	
no-load switching frequency • at AC operating frequency • at AC-1 maximum • at AC-2 maximum • at AC-3 maximum • at AC-3 maximum • at AC-3 e maximum • at AC-4 maximum Control circuit/ Control	-	
 at AC operating frequency at AC-1 maximum at AC-2 maximum at AC-3 maximum at AC-3 maximum at AC-3e maximum at AC-4 maximum at AC-4 maximum control circuit/ Control 		
operating frequency 1 000 1/h • at AC-1 maximum 750 1/h • at AC-3 maximum 750 1/h • at AC-3e maximum 750 1/h • at AC-4 maximum 250 1/h Control circuit/ Control		5 000 1/h
 at AC-1 maximum at AC-2 maximum at AC-3 maximum at AC-3 maximum at AC-3 e maximum at AC-4 maximum Control circuit/ Control 		
 at AC-2 maximum at AC-3 maximum at AC-3e maximum at AC-3e maximum at AC-4 maximum Control circuit/ Control 		1 000 1/h
 at AC-3 maximum at AC-3e maximum at AC-4 maximum Control circuit/ Control Control circuit/ Control		
 at AC-3e maximum at AC-4 maximum Control circuit/ Control 		
• at AC-4 maximum Control circuit/ Control		
Control circuit/ Control		
		200 1/11
type of voltage of the control supply voltage		AC
	type of voltage of the control supply voltage	AC

control supply voltage at AC	
at 50 Hz rated value	230 V
at 60 Hz rated value	230 V
operating range factor control supply voltage rated value of magnet coil at AC	
● at 50 Hz	0.8 1.1
• at 60 Hz	0.85 1.1
apparent pick-up power of magnet coil at AC	
• at 50 Hz	81 VA
• at 60 Hz	79 VA
inductive power factor with closing power of the coil	
• at 50 Hz	0.72
• at 60 Hz	0.74
apparent holding power of magnet coil at AC	
• at 50 Hz	10.5 VA
• at 60 Hz	8.5 VA
inductive power factor with the holding power of the coil	
• at 50 Hz	0.25
• at 60 Hz	0.28
closing delay	
• at AC	8 40 ms
opening delay	
• at AC	4 16 ms
arcing time	10 10 ms
control version of the switch operating mechanism	Standard A1 - A2
Auxiliary circuit	
number of NC contacts for auxiliary contacts instantaneous contact	2
number of NO contacts for auxiliary contacts instantaneous contact	2
operational current at AC-12 maximum	10 A
operational current at AC-15	
• at 230 V rated value	6 A
• at 400 V rated value	3 A
• at 500 V rated value	2 A
at 690 V rated value	1 A
operational current at DC-12	
• at 24 V rated value	10 A
• at 48 V rated value	6 A
• at 60 V rated value	6 A
• at 110 V rated value	3 A
• at 125 V rated value	2 A
• at 220 V rated value	1 A
at 600 V rated value	0.15 A
operational current at DC-13	
• at 24 V rated value	6 A
• at 48 V rated value	2 A
• at 60 V rated value	2 A
• at 110 V rated value	1 A
• at 125 V rated value	0.9 A
• at 220 V rated value	0.3 A
• at 600 V rated value	0.1 A
contact reliability of auxiliary contacts	1 faulty switching per 100 million (17 V, 1 mA)
UL/CSA ratings	
full-load current (FLA) for 3-phase AC motor	
at 480 V rated value	34 A
• at 600 V rated value	27 A
yielded mechanical performance [hp]	
• for single-phase AC motor	
— at 110/120 V rated value	3 hp
— at 230 V rated value	5 hp

• for 3-phase AC motor	
— at 200/208 V rated value	10 hp
 at 220/230 V rated value 	10 hp
— at 460/480 V rated value	25 hp
— at 575/600 V rated value	25 hp
contact rating of auxiliary contacts according to UL	A600 / Q600
Short-circuit protection	
design of the fuse link	
 for short-circuit protection of the main circuit 	
 — with type of coordination 1 required 	gG: 125A (690V,100kA), aM: 50A (690V,100kA), BS88: 125A (415V,80kA)
 — with type of assignment 2 required 	gG: 50A (690V,100kA), aM: 25A (690V, 100kA), BS88: 50A (415V, 80kA)
for short-circuit protection of the auxiliary switch required	gG: 10 A (500 V, 1 kA)
Installation/ mounting/ dimensions	
mounting position	+/-180° rotation possible on vertical mounting surface; can be tilted forward and backward by +/- 22.5° on vertical mounting surface
fastening method	screw and snap-on mounting onto 35 mm DIN rail according to DIN EN 60715
side-by-side mounting	Yes
height	102 mm
width	45 mm
depth	144 mm
required spacing	
with side-by-side mounting	
— forwards	10 mm
— upwards	10 mm
— downwards	10 mm
— at the side	0 mm
for grounded parts	
— forwards	10 mm
— upwards	10 mm
— at the side	6 mm
— downwards	10 mm
• for live parts	
— forwards	10 mm
— upwards	10 mm
— downwards	10 mm
— at the side	6 mm
Connections/ Terminals	
type of electrical connection	
for main current circuit	spring-loaded terminals
 for auxiliary and control circuit 	spring-loaded terminals
 at contactor for auxiliary contacts 	Spring-type terminals
of magnet coil	Spring-type terminals
type of connectable conductor cross-sections for main contacts	
• solid	2x (1 10 mm²)
solid or stranded	2x (1 10 mm²)
 finely stranded with core end processing 	2x (1 6 mm²)
 finely stranded without core end processing 	2x (1 6 mm²)
connectable conductor cross-section for main contacts	
• solid	1 10 mm²
stranded	1 10 mm²
 finely stranded with core end processing 	1 6 mm²
 finely stranded without core end processing 	1 6 mm²
connectable conductor cross-section for auxiliary contacts	
 solid or stranded 	0.5 2.5 mm²
 finely stranded with core end processing 	0.5 1.5 mm ²
 finely stranded without core end processing 	0.5 2.5 mm²
type of connectable conductor cross-sections	
 for auxiliary contacts 	
 solid or stranded 	2x (0.5 2.5 mm²)
 finely stranded with core end processing 	2x (0.5 1.5 mm²)
	2x (0.5 2.5 mm²)

 for AWG cables for auxiliary contacts 	2x (20 14)
AWG number as coded connectable conductor cross section	
• for main contacts	18 8
for auxiliary contacts	20 14
Safety related data	
product function	
 mirror contact according to IEC 60947-4-1 	Yes
 positively driven operation according to IEC 60947-5-1 	No
B10 value with high demand rate according to SN 31920	450 000
proportion of dangerous failures	
 with low demand rate according to SN 31920 	40 %
 with high demand rate according to SN 31920 	73 %
failure rate [FIT] with low demand rate according to SN 31920	100 FIT
T1 value for proof test interval or service life according to IEC 61508	20 a
protection class IP on the front according to IEC 60529	IP20
touch protection on the front according to IEC 60529	finger-safe, for vertical contact from the front
suitability for use	
 safety-related switching OFF 	Yes
Certificates/ approvals	

General Product Approval





Confirmation



<u>KC</u>



Functional EMC Safety/Safety of Ma-**Declaration of Conformity Test Certificates** Marine / Shipping chinery



Type Examination Certificate





Type Test Certificates/Test Report



Marine / Shipping













other Railway **Environment**

Confirmation



Confirmation

Vibration and Shock

Environmental Confirmations

Further information

Siemens has decided to exit the Russian market (see here).

https://press.siemens.com/global/en/pressrelease/siemens-wind-down-russian-business

Siemens is working on the renewal of the current EAC certificates.

Please contact your local Siemens office on the status of validity of the EAC certification if you intend to import or offer to supply these products to an EAC relevant market (other than the sanctioned EAEU member states Russia or Belarus).

Information on the packaging

https://support.industry.siemens.com/cs/ww/en/view/109813875

Information- and Downloadcenter (Catalogs, Brochures,...)

https://www.siemens.com/ic10

Industry Mall (Online ordering system)

m/mall/en/en/Catalog/product?mlfb=3RT2028-2AL24-3MA0

Cax online generator

http://support.automation.siemens.com/WW/CAXorder/default.aspx?lang=en&mlfb=3RT2028-2AL24-3MA0

Service&Support (Manuals, Certificates, Characteristics, FAQs,...)

https://support.industry.siemens.com/cs/ww/en/ps/3RT2028-2AL24-3MAC

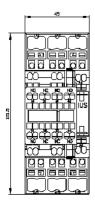
Image database (product images, 2D dimension drawings, 3D models, device circuit diagrams, EPLAN macros, ...) http://www.automation.siemens.com/bilddb/cax de.aspx?mlfb=3RT2028-2AL24-3MA0&lang=en

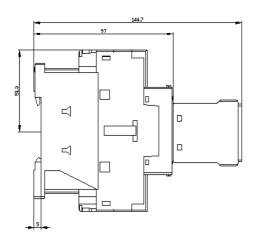
Characteristic: Tripping characteristics, I2t, Let-through current

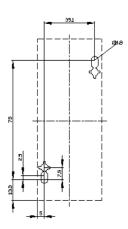
https://support.industry.siemens.com/cs/ww/en/ps/3RT2028-2AL24-3MA0/char

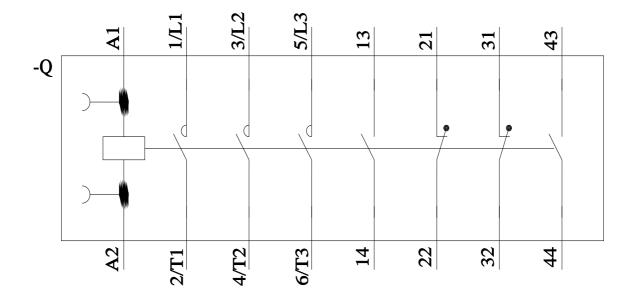
Further characteristics (e.g. electrical endurance, switching frequency)

http://www.automation.siemens.com/bilddb/index.aspx?view=Search&mlfb=3RT2028-2AL24-3MA0&objecttype=14&gridview=view1









last modified: 2/10/2023 🖸