## **SIEMENS**

Data sheet 3RT2024-2BF44



power contactor, AC-3e/AC-3, 12 A, 5.5 kW / 400 V, 3-pole, 110 V DC, auxiliary contacts: 2 NO + 2 NC, spring-loaded terminal, size: S0, removable auxiliary switch

product brand name	SIRIUS	
product designation	Power contactor	
product type designation	3RT2	
General technical data		
size of contactor	S0	
product extension		
<ul> <li>function module for communication</li> </ul>	No	
auxiliary switch	No	
power loss [W] for rated value of the current		
<ul> <li>at AC in hot operating state</li> </ul>	0.9 W	
<ul> <li>at AC in hot operating state per pole</li> </ul>	0.3 W	
<ul> <li>without load current share typical</li> </ul>	5.9 W	
insulation voltage		
<ul> <li>of main circuit with degree of pollution 3 rated value</li> </ul>	690 V	
• of auxiliary circuit with degree of pollution 3 rated value	690 V	
surge voltage resistance		
of main circuit rated value	6 kV	
<ul> <li>of auxiliary circuit rated value</li> </ul>	6 kV	
maximum permissible voltage for protective separation between coil and main contacts according to EN 60947-1	400 V	
shock resistance at rectangular impulse		
• at DC	10g / 5 ms, 7,5g / 10 ms	
shock resistance with sine pulse		
• at DC	15g / 5 ms, 10g / 10 ms	
mechanical service life (operating cycles)		
<ul> <li>of contactor typical</li> </ul>	10 000 000	
<ul> <li>of the contactor with added electronically optimized auxiliary switch block typical</li> </ul>	5 000 000	
<ul> <li>of the contactor with added auxiliary switch block typical</li> </ul>	10 000 000	
reference code according to IEC 81346-2	Q	
Substance Prohibitance (Date)	10/01/2009	
Ambient conditions		
installation altitude at height above sea level maximum	2 000 m	
ambient temperature		
<ul> <li>during operation</li> </ul>	-25 +60 °C	
during storage	-55 +80 °C	
relative humidity minimum	10 %	
relative humidity at 55 °C according to IEC 60068-2-30 maximum	95 %	
Main circuit		
number of poles for main current circuit	3	

number of NO contacts for main contacts	3
operating voltage	
• at AC-3 rated value maximum	690 V
at AC-3e rated value maximum	690 V
operational current	
• at AC-1 at 400 V at ambient temperature 40 °C rated	40 A
value	
• at AC-1	
— up to 690 V at ambient temperature 40 °C rated	40 A
value	05.4
<ul> <li>up to 690 V at ambient temperature 60 °C rated value</li> </ul>	35 A
• at AC-3	
— at 400 V rated value	12 A
— at 500 V rated value	12 A
— at 690 V rated value	9 A
• at AC-3e	
— at 400 V rated value	12 A
— at 500 V rated value	12 A
	9 A
— at 690 V rated value	
at AC-4 at 400 V rated value     at AC-5 aug to 600 V rated value	12.5 A
at AC-5a up to 690 V rated value	35.2 A
at AC-5b up to 400 V rated value	9.9 A
• at AC-6a	
— up to 230 V for current peak value n=20 rated value	11.4 A
— up to 400 V for current peak value n=20 rated value	11.4 A
<ul> <li>up to 500 V for current peak value n=20 rated value</li> </ul>	11.3 A
<ul> <li>up to 690 V for current peak value n=20 rated value</li> </ul>	9 A
• at AC-6a	
<ul> <li>up to 230 V for current peak value n=30 rated value</li> </ul>	7.6 A
<ul> <li>up to 400 V for current peak value n=30 rated value</li> </ul>	7.6 A
<ul> <li>up to 500 V for current peak value n=30 rated value</li> </ul>	7.6 A
<ul> <li>up to 690 V for current peak value n=30 rated value</li> </ul>	7.6 A
minimum cross-section in main circuit at maximum AC-1 rated value	10 mm <sup>2</sup>
operational current for approx. 200000 operating cycles at	
AC-4	
• at 400 V rated value	5.5 A
• at 690 V rated value	5.5 A
operational current	
at 1 current path at DC-1	
— at 24 V rated value	35 A
— at 60 V rated value	20 A
— at 110 V rated value	4.5 A
— at 220 V rated value	1 A
— at 440 V rated value	0.4 A
— at 600 V rated value	0.25 A
with 2 current paths in series at DC-1	
— at 24 V rated value	35 A
— at 60 V rated value	35 A
— at 110 V rated value	35 A
— at 110 V rated value  — at 220 V rated value	5 A
— at 440 V rated value	1 A
— at 600 V rated value	0.8 A
with 3 current paths in series at DC-1	05.4
— at 24 V rated value	35 A
— at 60 V rated value	35 A
— at 110 V rated value	35 A
— at 220 V rated value	35 A
— at 440 V rated value	2.9 A
— at 600 V rated value	1.4 A
<ul> <li>at 1 current path at DC-3 at DC-5</li> </ul>	

-t 04 Vtdl	00 A		
— at 24 V rated value	20 A		
— at 60 V rated value	5 A		
— at 110 V rated value	2.5 A		
— at 220 V rated value	1 A		
— at 440 V rated value	0.09 A		
— at 600 V rated value	0.06 A		
<ul> <li>with 2 current paths in series at DC-3 at DC-5</li> </ul>			
— at 24 V rated value	35 A		
— at 60 V rated value	35 A		
— at 110 V rated value	15 A		
— at 220 V rated value	3 A		
— at 440 V rated value	0.27 A		
— at 600 V rated value	0.16 A		
<ul> <li>with 3 current paths in series at DC-3 at DC-5</li> </ul>			
— at 24 V rated value	35 A		
— at 60 V rated value	35 A		
— at 110 V rated value	35 A		
— at 220 V rated value	10 A		
— at 440 V rated value	0.6 A		
— at 600 V rated value	0.6 A		
operating power			
• at AC-3			
— at 230 V rated value	3 kW		
— at 400 V rated value	5.5 kW		
— at 500 V rated value	5.5 kW		
— at 690 V rated value	7.5 kW		
• at AC-3e			
— at 230 V rated value	3 kW		
— at 400 V rated value	5.5 kW		
— at 500 V rated value	5.5 kW		
— at 690 V rated value	7.5 kW		
operating power for approx. 200000 operating cycles at AC-			
at 400 V rated value	2.6 kW		
• at 400 v rated value	2.0 KW		
• at 690 V rated value	4.6 kW		
• at 690 V rated value	4.6 kW		
operating apparent power at AC-6a			
operating apparent power at AC-6a  ● up to 230 V for current peak value n=20 rated value	4.5 kVA		
<ul> <li>operating apparent power at AC-6a</li> <li>up to 230 V for current peak value n=20 rated value</li> <li>up to 400 V for current peak value n=20 rated value</li> </ul>	4.5 kVA 7.8 kVA		
<ul> <li>operating apparent power at AC-6a</li> <li>up to 230 V for current peak value n=20 rated value</li> <li>up to 400 V for current peak value n=20 rated value</li> <li>up to 500 V for current peak value n=20 rated value</li> </ul>	4.5 kVA 7.8 kVA 9.8 kVA		
operating apparent power at AC-6a  up to 230 V for current peak value n=20 rated value  up to 400 V for current peak value n=20 rated value  up to 500 V for current peak value n=20 rated value  up to 690 V for current peak value n=20 rated value	4.5 kVA 7.8 kVA		
operating apparent power at AC-6a  oup to 230 V for current peak value n=20 rated value  oup to 400 V for current peak value n=20 rated value  oup to 500 V for current peak value n=20 rated value  oup to 690 V for current peak value n=20 rated value  operating apparent power at AC-6a	4.5 kVA 7.8 kVA 9.8 kVA 10.7 kVA		
operating apparent power at AC-6a  oup to 230 V for current peak value n=20 rated value oup to 400 V for current peak value n=20 rated value oup to 500 V for current peak value n=20 rated value oup to 690 V for current peak value n=20 rated value operating apparent power at AC-6a oup to 230 V for current peak value n=30 rated value	4.5 kVA 7.8 kVA 9.8 kVA 10.7 kVA		
operating apparent power at AC-6a  oup to 230 V for current peak value n=20 rated value oup to 400 V for current peak value n=20 rated value oup to 500 V for current peak value n=20 rated value oup to 690 V for current peak value n=20 rated value operating apparent power at AC-6a oup to 230 V for current peak value n=30 rated value oup to 400 V for current peak value n=30 rated value	4.5 kVA 7.8 kVA 9.8 kVA 10.7 kVA 3 kVA 5.2 kVA		
operating apparent power at AC-6a  oup to 230 V for current peak value n=20 rated value oup to 400 V for current peak value n=20 rated value oup to 500 V for current peak value n=20 rated value oup to 690 V for current peak value n=20 rated value operating apparent power at AC-6a oup to 230 V for current peak value n=30 rated value oup to 400 V for current peak value n=30 rated value oup to 500 V for current peak value n=30 rated value	4.5 kVA 7.8 kVA 9.8 kVA 10.7 kVA  3 kVA 5.2 kVA		
operating apparent power at AC-6a  oup to 230 V for current peak value n=20 rated value  oup to 400 V for current peak value n=20 rated value  oup to 500 V for current peak value n=20 rated value  oup to 690 V for current peak value n=20 rated value  operating apparent power at AC-6a  oup to 230 V for current peak value n=30 rated value  oup to 400 V for current peak value n=30 rated value  oup to 500 V for current peak value n=30 rated value  oup to 690 V for current peak value n=30 rated value	4.5 kVA 7.8 kVA 9.8 kVA 10.7 kVA 3 kVA 5.2 kVA		
operating apparent power at AC-6a  oup to 230 V for current peak value n=20 rated value oup to 400 V for current peak value n=20 rated value oup to 500 V for current peak value n=20 rated value oup to 690 V for current peak value n=20 rated value operating apparent power at AC-6a oup to 230 V for current peak value n=30 rated value oup to 400 V for current peak value n=30 rated value oup to 500 V for current peak value n=30 rated value	4.5 kVA 7.8 kVA 9.8 kVA 10.7 kVA  3 kVA 5.2 kVA		
operating apparent power at AC-6a  oup to 230 V for current peak value n=20 rated value oup to 400 V for current peak value n=20 rated value oup to 500 V for current peak value n=20 rated value oup to 690 V for current peak value n=20 rated value operating apparent power at AC-6a oup to 230 V for current peak value n=30 rated value oup to 400 V for current peak value n=30 rated value oup to 500 V for current peak value n=30 rated value oup to 690 V for current peak value n=30 rated value short-time withstand current in cold operating state up to	4.5 kVA 7.8 kVA 9.8 kVA 10.7 kVA  3 kVA 5.2 kVA		
operating apparent power at AC-6a  oup to 230 V for current peak value n=20 rated value oup to 400 V for current peak value n=20 rated value oup to 500 V for current peak value n=20 rated value oup to 690 V for current peak value n=20 rated value operating apparent power at AC-6a oup to 230 V for current peak value n=30 rated value oup to 400 V for current peak value n=30 rated value oup to 500 V for current peak value n=30 rated value oup to 690 V for current peak value n=30 rated value short-time withstand current in cold operating state up to	4.5 kVA 7.8 kVA 9.8 kVA 10.7 kVA  3 kVA 5.2 kVA 6.5 kVA		
operating apparent power at AC-6a  oup to 230 V for current peak value n=20 rated value oup to 400 V for current peak value n=20 rated value oup to 500 V for current peak value n=20 rated value oup to 690 V for current peak value n=20 rated value operating apparent power at AC-6a oup to 230 V for current peak value n=30 rated value oup to 400 V for current peak value n=30 rated value oup to 500 V for current peak value n=30 rated value oup to 690 V for current peak value n=30 rated value oup to 690 V for current peak value n=30 rated value short-time withstand current in cold operating state up to 40 °C old imited to 1 s switching at zero current maximum	4.5 kVA 7.8 kVA 9.8 kVA 10.7 kVA  3 kVA 5.2 kVA 6.5 kVA 9 kVA		
operating apparent power at AC-6a  • up to 230 V for current peak value n=20 rated value  • up to 400 V for current peak value n=20 rated value  • up to 500 V for current peak value n=20 rated value  • up to 690 V for current peak value n=20 rated value  • up to 690 V for current peak value n=30 rated value  operating apparent power at AC-6a  • up to 230 V for current peak value n=30 rated value  • up to 400 V for current peak value n=30 rated value  • up to 500 V for current peak value n=30 rated value  • up to 690 V for current peak value n=30 rated value  short-time withstand current in cold operating state up to 40 °C  • limited to 1 s switching at zero current maximum  • limited to 5 s switching at zero current maximum	4.5 kVA 7.8 kVA 9.8 kVA 10.7 kVA  3 kVA 5.2 kVA 6.5 kVA 9 kVA  210 A; Use minimum cross-section acc. to AC-1 rated value 210 A; Use minimum cross-section acc. to AC-1 rated value		
operating apparent power at AC-6a  • up to 230 V for current peak value n=20 rated value • up to 400 V for current peak value n=20 rated value • up to 500 V for current peak value n=20 rated value • up to 690 V for current peak value n=20 rated value  operating apparent power at AC-6a • up to 230 V for current peak value n=30 rated value • up to 400 V for current peak value n=30 rated value • up to 500 V for current peak value n=30 rated value • up to 690 V for current peak value n=30 rated value  short-time withstand current in cold operating state up to 40 °C  • limited to 1 s switching at zero current maximum • limited to 10 s switching at zero current maximum	4.5 kVA 7.8 kVA 9.8 kVA 10.7 kVA  3 kVA 5.2 kVA 6.5 kVA 9 kVA  210 A; Use minimum cross-section acc. to AC-1 rated value 210 A; Use minimum cross-section acc. to AC-1 rated value		
operating apparent power at AC-6a  • up to 230 V for current peak value n=20 rated value  • up to 400 V for current peak value n=20 rated value  • up to 500 V for current peak value n=20 rated value  • up to 690 V for current peak value n=20 rated value  • up to 690 V for current peak value n=30 rated value  • up to 230 V for current peak value n=30 rated value  • up to 400 V for current peak value n=30 rated value  • up to 500 V for current peak value n=30 rated value  • up to 690 V for current peak value n=30 rated value  short-time withstand current in cold operating state up to 40 °C  • limited to 1 s switching at zero current maximum  • limited to 10 s switching at zero current maximum  • limited to 30 s switching at zero current maximum  • limited to 60 s switching at zero current maximum	4.5 kVA 7.8 kVA 9.8 kVA 10.7 kVA  3 kVA 5.2 kVA 6.5 kVA 9 kVA  210 A; Use minimum cross-section acc. to AC-1 rated value 210 A; Use minimum cross-section acc. to AC-1 rated value 170 A; Use minimum cross-section acc. to AC-1 rated value		
operating apparent power at AC-6a  • up to 230 V for current peak value n=20 rated value  • up to 400 V for current peak value n=20 rated value  • up to 500 V for current peak value n=20 rated value  • up to 690 V for current peak value n=20 rated value  • up to 690 V for current peak value n=20 rated value  operating apparent power at AC-6a  • up to 230 V for current peak value n=30 rated value  • up to 400 V for current peak value n=30 rated value  • up to 500 V for current peak value n=30 rated value  • up to 690 V for current peak value n=30 rated value  short-time withstand current in cold operating state up to 40 °C  • limited to 1 s switching at zero current maximum  • limited to 10 s switching at zero current maximum  • limited to 30 s switching at zero current maximum	4.5 kVA 7.8 kVA 9.8 kVA 10.7 kVA  3 kVA 5.2 kVA 6.5 kVA 9 kVA  210 A; Use minimum cross-section acc. to AC-1 rated value 210 A; Use minimum cross-section acc. to AC-1 rated value 170 A; Use minimum cross-section acc. to AC-1 rated value		
operating apparent power at AC-6a  • up to 230 V for current peak value n=20 rated value  • up to 400 V for current peak value n=20 rated value  • up to 500 V for current peak value n=20 rated value  • up to 690 V for current peak value n=20 rated value  • up to 690 V for current peak value n=30 rated value  operating apparent power at AC-6a  • up to 230 V for current peak value n=30 rated value  • up to 400 V for current peak value n=30 rated value  • up to 500 V for current peak value n=30 rated value  • up to 690 V for current peak value n=30 rated value  short-time withstand current in cold operating state up to 40 °C  • limited to 1 s switching at zero current maximum  • limited to 5 s switching at zero current maximum  • limited to 30 s switching at zero current maximum  • limited to 60 s switching at zero current maximum  • limited to 60 s switching at zero current maximum	4.5 kVA 7.8 kVA 9.8 kVA 10.7 kVA  3 kVA 5.2 kVA 6.5 kVA 9 kVA  210 A; Use minimum cross-section acc. to AC-1 rated value 210 A; Use minimum cross-section acc. to AC-1 rated value 170 A; Use minimum cross-section acc. to AC-1 rated value 170 A; Use minimum cross-section acc. to AC-1 rated value 126 A; Use minimum cross-section acc. to AC-1 rated value 105 A; Use minimum cross-section acc. to AC-1 rated value		
operating apparent power at AC-6a  • up to 230 V for current peak value n=20 rated value • up to 400 V for current peak value n=20 rated value • up to 500 V for current peak value n=20 rated value • up to 690 V for current peak value n=20 rated value • up to 690 V for current peak value n=20 rated value  operating apparent power at AC-6a • up to 230 V for current peak value n=30 rated value • up to 400 V for current peak value n=30 rated value • up to 500 V for current peak value n=30 rated value • up to 690 V for current peak value n=30 rated value  short-time withstand current in cold operating state up to 40 °C  • limited to 1 s switching at zero current maximum • limited to 5 s switching at zero current maximum • limited to 30 s switching at zero current maximum • limited to 60 s switching at zero current maximum  no-load switching frequency • at DC  operating frequency	4.5 kVA 7.8 kVA 9.8 kVA 10.7 kVA  3 kVA 5.2 kVA 6.5 kVA 9 kVA  210 A; Use minimum cross-section acc. to AC-1 rated value 210 A; Use minimum cross-section acc. to AC-1 rated value 170 A; Use minimum cross-section acc. to AC-1 rated value 170 A; Use minimum cross-section acc. to AC-1 rated value 126 A; Use minimum cross-section acc. to AC-1 rated value 105 A; Use minimum cross-section acc. to AC-1 rated value		
operating apparent power at AC-6a  • up to 230 V for current peak value n=20 rated value • up to 400 V for current peak value n=20 rated value • up to 500 V for current peak value n=20 rated value • up to 690 V for current peak value n=20 rated value • up to 690 V for current peak value n=20 rated value  operating apparent power at AC-6a • up to 230 V for current peak value n=30 rated value • up to 400 V for current peak value n=30 rated value • up to 500 V for current peak value n=30 rated value • up to 690 V for current peak value n=30 rated value  short-time withstand current in cold operating state up to 40 °C  • limited to 1 s switching at zero current maximum • limited to 5 s switching at zero current maximum • limited to 30 s switching at zero current maximum • limited to 60 s switching at zero current maximum no-load switching frequency • at DC  operating frequency • at AC-1 maximum	4.5 kVA 7.8 kVA 9.8 kVA 10.7 kVA  3 kVA 5.2 kVA 6.5 kVA 9 kVA  210 A; Use minimum cross-section acc. to AC-1 rated value 210 A; Use minimum cross-section acc. to AC-1 rated value 170 A; Use minimum cross-section acc. to AC-1 rated value 170 A; Use minimum cross-section acc. to AC-1 rated value 126 A; Use minimum cross-section acc. to AC-1 rated value 105 A; Use minimum cross-section acc. to AC-1 rated value 1 500 1/h		
operating apparent power at AC-6a  • up to 230 V for current peak value n=20 rated value  • up to 400 V for current peak value n=20 rated value  • up to 500 V for current peak value n=20 rated value  • up to 690 V for current peak value n=20 rated value  • up to 690 V for current peak value n=20 rated value  operating apparent power at AC-6a  • up to 230 V for current peak value n=30 rated value  • up to 400 V for current peak value n=30 rated value  • up to 500 V for current peak value n=30 rated value  • up to 690 V for current peak value n=30 rated value  short-time withstand current in cold operating state up to  40 °C  • limited to 1 s switching at zero current maximum  • limited to 5 s switching at zero current maximum  • limited to 30 s switching at zero current maximum  • limited to 60 s switching at zero current maximum  no-load switching frequency  • at DC  operating frequency  • at AC-1 maximum  • at AC-2 maximum	4.5 kVA 7.8 kVA 9.8 kVA 10.7 kVA  3 kVA 5.2 kVA 6.5 kVA 9 kVA  210 A; Use minimum cross-section acc. to AC-1 rated value 210 A; Use minimum cross-section acc. to AC-1 rated value 170 A; Use minimum cross-section acc. to AC-1 rated value 126 A; Use minimum cross-section acc. to AC-1 rated value 105 A; Use minimum cross-section acc. to AC-1 rated value 105 A; Use minimum cross-section acc. to AC-1 rated value 1 500 1/h 1 000 1/h 1 000 1/h		
operating apparent power at AC-6a  • up to 230 V for current peak value n=20 rated value  • up to 400 V for current peak value n=20 rated value  • up to 500 V for current peak value n=20 rated value  • up to 690 V for current peak value n=20 rated value  • up to 690 V for current peak value n=30 rated value  operating apparent power at AC-6a  • up to 230 V for current peak value n=30 rated value  • up to 400 V for current peak value n=30 rated value  • up to 500 V for current peak value n=30 rated value  • up to 690 V for current peak value n=30 rated value  short-time withstand current in cold operating state up to 40 °C  • limited to 1 s switching at zero current maximum  • limited to 5 s switching at zero current maximum  • limited to 30 s switching at zero current maximum  • limited to 60 s switching at zero current maximum  • limited to 60 s switching at zero current maximum  • at AC-1 maximum  • at AC-2 maximum  • at AC-3 maximum	4.5 kVA 7.8 kVA 9.8 kVA 10.7 kVA  3 kVA 5.2 kVA 6.5 kVA 9 kVA  210 A; Use minimum cross-section acc. to AC-1 rated value 210 A; Use minimum cross-section acc. to AC-1 rated value 170 A; Use minimum cross-section acc. to AC-1 rated value 170 A; Use minimum cross-section acc. to AC-1 rated value 126 A; Use minimum cross-section acc. to AC-1 rated value 105 A; Use minimum cross-section acc. to AC-1 rated value 1 500 1/h 1 000 1/h 1 000 1/h 1 000 1/h		
operating apparent power at AC-6a  • up to 230 V for current peak value n=20 rated value • up to 400 V for current peak value n=20 rated value • up to 500 V for current peak value n=20 rated value • up to 690 V for current peak value n=20 rated value • up to 690 V for current peak value n=20 rated value • up to 230 V for current peak value n=30 rated value • up to 400 V for current peak value n=30 rated value • up to 500 V for current peak value n=30 rated value • up to 690 V for current peak value n=30 rated value • up to 690 V for current peak value n=30 rated value  short-time withstand current in cold operating state up to 40 °C • limited to 1 s switching at zero current maximum • limited to 5 s switching at zero current maximum • limited to 30 s switching at zero current maximum • limited to 60 s switching at zero current maximum • limited to 60 s switching at zero current maximum  no-load switching frequency • at AC-1 maximum • at AC-2 maximum • at AC-3 maximum • at AC-3 maximum • at AC-3 maximum	4.5 kVA 7.8 kVA 9.8 kVA 10.7 kVA  3 kVA 5.2 kVA 6.5 kVA 9 kVA  210 A; Use minimum cross-section acc. to AC-1 rated value 210 A; Use minimum cross-section acc. to AC-1 rated value 170 A; Use minimum cross-section acc. to AC-1 rated value 170 A; Use minimum cross-section acc. to AC-1 rated value 126 A; Use minimum cross-section acc. to AC-1 rated value 105 A; Use minimum cross-section acc. to AC-1 rated value 1 500 1/h 1 000 1/h 1 000 1/h 1 000 1/h 1 000 1/h		
operating apparent power at AC-6a  • up to 230 V for current peak value n=20 rated value  • up to 400 V for current peak value n=20 rated value  • up to 500 V for current peak value n=20 rated value  • up to 690 V for current peak value n=20 rated value  • up to 690 V for current peak value n=30 rated value  operating apparent power at AC-6a  • up to 230 V for current peak value n=30 rated value  • up to 400 V for current peak value n=30 rated value  • up to 500 V for current peak value n=30 rated value  • up to 690 V for current peak value n=30 rated value  short-time withstand current in cold operating state up to 40 °C  • limited to 1 s switching at zero current maximum  • limited to 5 s switching at zero current maximum  • limited to 30 s switching at zero current maximum  • limited to 60 s switching at zero current maximum  • limited to 60 s switching at zero current maximum  • at AC-1 maximum  • at AC-2 maximum  • at AC-3 maximum	4.5 kVA 7.8 kVA 9.8 kVA 10.7 kVA  3 kVA 5.2 kVA 6.5 kVA 9 kVA  210 A; Use minimum cross-section acc. to AC-1 rated value 210 A; Use minimum cross-section acc. to AC-1 rated value 170 A; Use minimum cross-section acc. to AC-1 rated value 170 A; Use minimum cross-section acc. to AC-1 rated value 126 A; Use minimum cross-section acc. to AC-1 rated value 105 A; Use minimum cross-section acc. to AC-1 rated value 1 500 1/h 1 000 1/h 1 000 1/h 1 000 1/h		

type of voltage of the control supply voltage	DC	
control supply voltage at DC	440.14	
rated value     operating range factor control supply voltage rated value of magnet coil at DC	110 V	
• initial value	0.8	
• full-scale value	1.1	
closing power of magnet coil at DC	5.9 W	
holding power of magnet coil at DC	5.9 W	
closing delay		
• at DC	50 170 ms	
opening delay		
• at DC	15 18 ms	
arcing time	10 10 ms	
control version of the switch operating mechanism	Standard A1 - A2	
Auxiliary circuit		
number of NC contacts for auxiliary contacts instantaneous contact	2	
number of NO contacts for auxiliary contacts instantaneous contact	2	
operational current at AC-12 maximum	10 A	
operational current at AC-15		
at 230 V rated value	6 A	
at 400 V rated value	3 A	
at 500 V rated value	2 A	
at 690 V rated value	1 A	
operational current at DC-12	40.4	
at 24 V rated value	10 A	
• at 48 V rated value	6 A	
• at 60 V rated value	6 A	
at 110 V rated value     at 125 V rated value	3 A	
<ul> <li>at 125 V rated value</li> <li>at 220 V rated value</li> </ul>	2 A 1 A	
at 220 V rated value     at 600 V rated value	0.15 A	
operational current at DC-13	0.10 A	
at 24 V rated value	6 A	
• at 48 V rated value	2 A	
at 60 V rated value	2 A	
at 110 V rated value	1 A	
at 125 V rated value	0.9 A	
at 220 V rated value	0.3 A	
• at 600 V rated value	0.1 A	
contact reliability of auxiliary contacts	1 faulty switching per 100 million (17 V, 1 mA)	
UL/CSA ratings		
full-load current (FLA) for 3-phase AC motor		
at 480 V rated value	11 A	
at 600 V rated value	11 A	
yielded mechanical performance [hp]		
• for single-phase AC motor		
— at 110/120 V rated value	1 hp	
— at 230 V rated value	2 hp	
• for 3-phase AC motor		
— at 200/208 V rated value	3 hp	
— at 220/230 V rated value	3 hp	
— at 460/480 V rated value	7.5 hp	
— at 575/600 V rated value	10 hp	
contact rating of auxiliary contacts according to UL	A600 / Q600	
Short-circuit protection		
design of the fuse link		
for short-circuit protection of the main circuit		
<ul> <li>— with type of coordination 1 required</li> </ul>	gG: 63A (690V,100kA), aM: 32A (690V,100kA), BS88: 63A (415V,80kA)	

— with type of assignment 2 required	gG: 25A (690V,100kA), aM: 20A (690V,100kA), BS88: 25A (415V,80kA)	
for short-circuit protection of the auxiliary switch required	gG: 10 A (500 V, 1 kA)	
Installation/ mounting/ dimensions		
mounting position	+/-180° rotation possible on vertical mounting surface; can be tilted forward and	
	backward by +/- 22.5° on vertical mounting surface	
fastening method	screw and snap-on mounting onto 35 mm DIN rail according to DIN EN 60715	
• side-by-side mounting	Yes	
height	102 mm	
width	45 mm	
depth	154 mm	
required spacing		
with side-by-side mounting     forwards	10 mm	
— forwards	10 mm	
— upwards		
— downwards	10 mm	
— at the side	0 mm	
for grounded parts	40	
— forwards	10 mm	
— upwards	10 mm	
— at the side	6 mm	
— downwards	10 mm	
• for live parts	40	
— forwards	10 mm	
— upwards	10 mm	
— downwards	10 mm	
— at the side	6 mm	
Connections/ Terminals		
type of electrical connection		
for main current circuit	spring-loaded terminals	
for auxiliary and control circuit	spring-loaded terminals	
<ul> <li>at contactor for auxiliary contacts</li> </ul>	Spring-type terminals	
of magnet coil	Spring-type terminals	
type of connectable conductor cross-sections for main contacts		
• solid	2x (1 10 mm²)	
<ul> <li>solid or stranded</li> </ul>	2x (1 10 mm²)	
<ul> <li>finely stranded with core end processing</li> </ul>	2x (1 6 mm²)	
finely stranded without core end processing	2x (1 6 mm²)	
connectable conductor cross-section for main contacts		
• solid	1 10 mm²	
• stranded	1 10 mm²	
<ul> <li>finely stranded with core end processing</li> </ul>	1 6 mm²	
finely stranded without core end processing	1 6 mm²	
connectable conductor cross-section for auxiliary contacts		
solid or stranded	0.5 2.5 mm²	
finely stranded with core end processing	0.5 1.5 mm²	
finely stranded without core end processing	0.5 2.5 mm²	
type of connectable conductor cross-sections		
for auxiliary contacts		
— solid or stranded	2x (0.5 2.5 mm²)	
finely stranded with core end processing	2x (0.5 1.5 mm²)	
— finely stranded without core end processing	2x (0.5 2.5 mm²)	
for AWG cables for auxiliary contacts	2x (20 14)	
AWG number as coded connectable conductor cross section		
• for main contacts	18 8	
for auxiliary contacts	20 14	
Safety related data		
product function		
mirror contact according to IEC 60947-4-1	Yes	
• millor contact according to 1EO 00347-4-1		
• positively driven operation according to IEC 60947-5-1	No	

proportion of dangerous failures		
<ul> <li>with low demand rate according to SN 31920</li> </ul>	40 %	
<ul> <li>with high demand rate according to SN 31920</li> </ul>	73 %	
failure rate [FIT] with low demand rate according to SN 31920	100 FIT	
T1 value for proof test interval or service life according to IEC 61508	20 a	
protection class IP on the front according to IEC 60529	IP20	
uch protection on the front according to IEC 60529 finger-safe, for vertical contact from the front		
suitability for use		
<ul> <li>safety-related switching OFF</li> </ul>	Yes	

Certificates/ approvals

## **General Product Approval**





Confirmation



<u>KC</u>



EMC Functi Safety chiner	/Safety of Ma- Declaration of Conformity	Test Certificates
--------------------------------	--	-------------------



Type Examination Certificate





Type Test Certificates/Test Report

Special Test Certificate

## Marine / Shipping













Marine / Shipping other Railway Dangerous Good Environment



Confirmation



Vibration and Shock

Transport Information

Environmental Confirmations

## Further information

Siemens has decided to exit the Russian market (see here).

https://press.siemens.com/global/en/pressrelease/siemens-wind-down-russian-business

Siemens is working on the renewal of the current EAC certificates.

Please contact your local Siemens office on the status of validity of the EAC certification if you intend to import or offer to supply these products to an EAC relevant market (other than the sanctioned EAEU member states Russia or Belarus).

Information on the packaging

https://support.industry.siemens.com/cs/ww/en/view/109813875

Information- and Downloadcenter (Catalogs, Brochures,...)

https://www.siemens.com/ic10

Industry Mall (Online ordering system)

https://mall.industry.siemens.com/mall/en/en/Catalog/product?mlfb=3RT2024-2BF44

Cax online generator

http://support.automation.siemens.com/WW/CAXorder/default.aspx?lang=en&mlfb=3RT2024-2BF44

Service&Support (Manuals, Certificates, Characteristics, FAQs,...)

https://support.industry.siemens.com/cs/ww/en/ps/3RT2024-2BF44

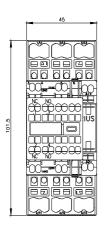
Image database (product images, 2D dimension drawings, 3D models, device circuit diagrams, EPLAN macros, ...)

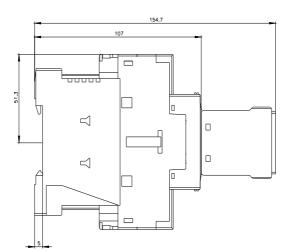
 $\underline{\text{http://www.automation.siemens.com/bilddb/cax\_de.aspx?mlfb=3RT2024-2BF44\&lang=en}}$ 

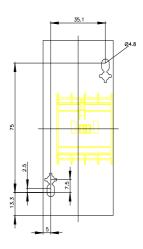
Characteristic: Tripping characteristics, I²t, Let-through current

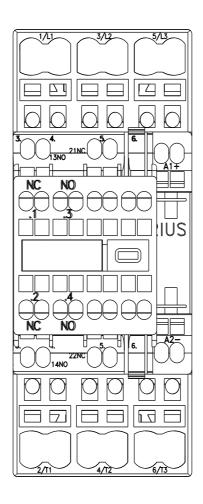
https://support.industry.siemens.com/cs/ww/en/ps/3RT2024-2BF44/char Further characteristics (e.g. electrical endurance, switching frequency)

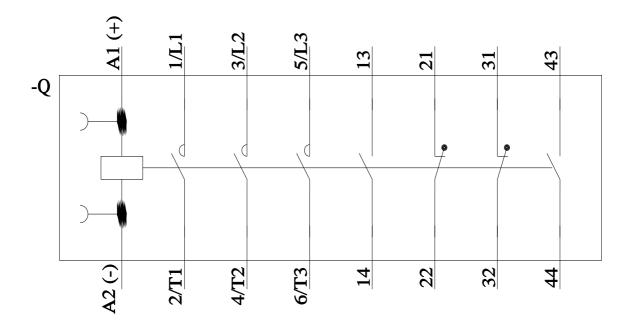
http://www.automation.siemens.com/bilddb/index.aspx?view=Search&mlfb=3RT2024-2BF44&objecttype=14&gridview=view1











last modified: 2/10/2023 🖸