SIEMENS

Data sheet 3RT2636-1AL23



capacitor contactor, AC-6b 50 kVAr, / 400 V, 3-pole, 230 V AC, 50/60 Hz, auxiliary contacts: 1 NO + 1 NC, screw terminal, size: S2 $\,$

product brand name	SIRIUS
product designation	capacitor contactors
product type designation	3RT26
General technical data	
size of contactor	S2
product extension auxiliary switch	Yes
insulation voltage	
 of main circuit with degree of pollution 3 rated value 	690 V
 of auxiliary circuit with degree of pollution 3 rated value 	690 V
surge voltage resistance	
 of main circuit rated value 	6 kV
of auxiliary circuit rated value	6 kV
maximum permissible voltage for protective separation between coil and main contacts according to EN 60947-1	400 V
shock resistance at rectangular impulse	
• at AC	6.8g / 5 ms, 4g / 10 ms
shock resistance with sine pulse	
• at AC	10.6g / 5 ms, 6.2g / 10 ms
mechanical service life (operating cycles)	
of the contactor with added auxiliary switch block typical	3 000 000
electrical endurance (operating cycles)	200 000
reference code according to IEC 81346-2	Q
Substance Prohibitance (Date)	05/01/2014
Ambient conditions	
installation altitude at height above sea level maximum	2 000 m
ambient temperature	
 during operation 	-25 +60 °C
during storage	-55 +80 °C
relative humidity minimum	10 %
relative humidity at 55 °C according to IEC 60068-2-30 maximum	95 %
Main circuit	
number of poles for main current circuit	3
number of NO contacts for main contacts	3
number of NC contacts for main contacts	0
operational current at AC-6b at 690 V at ambient temperature 60 °C rated value	72.2 A
operating reactive power at AC-6b	
\bullet at 230 V at 50/60 Hz at ambient temperature 60 $^{\circ}\text{C}$ rated value	10 29 kvar
 at 400 V at 50/60 Hz at ambient temperature 60 °C rated value 	17 50 kvar

 at 500 V at 50/60 Hz at ambient temperature 60 °C rated value 	21 63 kvar
at 690 V at 50/60 Hz at ambient temperature 60 °C rated	29 86 kvar
value	20 00 KVui
no-load switching frequency	
• at AC	500 1/h
operating frequency at AC-6b	
• at 230 V maximum	100 1/h
at 240 V maximum	100 1/h
at 400 V maximum	100 1/h
at 480 V maximum	60 1/h
at 500 V maximum	55 1/h
at 600 V maximum	40 1/h
at 690 V maximum	30 1/h
Control circuit/ Control	
type of voltage	AC
type of voltage of the control supply voltage	AC
control supply voltage at AC	
at 50 Hz rated value	230 V
• at 60 Hz rated value	230 V
control supply voltage frequency	
• 1 rated value	50 Hz
operating range factor control supply voltage rated value of	
magnet coil at AC	
● at 50 Hz	0.8 1.1
• at 60 Hz	0.85 1.1
apparent pick-up power of magnet coil at AC	210 VA
inductive power factor with closing power of the coil	0.69
apparent holding power of magnet coil at AC	17.2 VA
inductive power factor with the holding power of the coil	0.36
closing delay	
• at AC	10 80 ms
	10 80 ms
at AC opening delay at AC	10 80 ms
opening delay	
opening delay • at AC	10 18 ms
opening delay • at AC arcing time control version of the switch operating mechanism	10 18 ms 10 20 ms
opening delay • at AC arcing time control version of the switch operating mechanism Auxiliary circuit	10 18 ms 10 20 ms
opening delay • at AC arcing time control version of the switch operating mechanism	10 18 ms 10 20 ms Standard A1 - A2
opening delay • at AC arcing time control version of the switch operating mechanism Auxiliary circuit number of NC contacts for auxiliary contacts • attachable	10 18 ms 10 20 ms Standard A1 - A2
opening delay • at AC arcing time control version of the switch operating mechanism Auxiliary circuit number of NC contacts for auxiliary contacts • attachable • instantaneous contact	10 18 ms 10 20 ms Standard A1 - A2
opening delay • at AC arcing time control version of the switch operating mechanism Auxiliary circuit number of NC contacts for auxiliary contacts • attachable • instantaneous contact number of NO contacts for auxiliary contacts	10 18 ms 10 20 ms Standard A1 - A2
opening delay	10 18 ms 10 20 ms Standard A1 - A2
opening delay	10 18 ms 10 20 ms Standard A1 - A2 1 1 1 1 1 1 1
opening delay	10 18 ms 10 20 ms Standard A1 - A2
opening delay	10 18 ms 10 20 ms Standard A1 - A2 1 1 1 1 1 1 1 1 1 1 1 1 1 1 1 1 1 1
opening delay	10 18 ms 10 20 ms Standard A1 - A2 1 1 1 1 1 1 1 1 1 1 A
opening delay	10 18 ms 10 20 ms Standard A1 - A2 1 1 1 1 1 1 1 1 1 1 1 1 A
opening delay	10 18 ms 10 20 ms Standard A1 - A2 1 1 1 1 1 1 1 1 1 1 A
opening delay	10 18 ms 10 20 ms Standard A1 - A2 1 1 1 1 1 1 1 1 1 1 A 6 A 3 A 0 A
opening delay	10 18 ms 10 20 ms Standard A1 - A2 1 1 1 1 1 1 1 1 0 A 6 A 3 A 0 A
opening delay	10 18 ms 10 20 ms Standard A1 - A2 1 1 1 1 1 1 1 1 1 0 A 6 A 3 A 0 A
opening delay	10 18 ms 10 20 ms Standard A1 - A2 1 1 1 1 1 1 1 1 1 1 0 A 6 A 3 A 0 A
opening delay	10 18 ms 10 20 ms Standard A1 - A2 1 1 1 1 1 1 1 1 1 1 0 A 6 A 3 A 0 A 6 A 2 A 1 A 0.9 A
opening delay	10 18 ms 10 20 ms Standard A1 - A2 1 1 1 1 1 1 1 1 1 1 0 A 6 A 3 A 0 A 6 A 2 A 1 A 0.9 A 0.3 A
opening delay	10 18 ms 10 20 ms Standard A1 - A2 1 1 1 1 1 1 1 1 1 1 0 A 6 A 3 A 0 A 6 A 2 A 1 A 0.9 A
opening delay	10 18 ms 10 20 ms Standard A1 - A2 1 1 1 1 1 1 1 1 1 1 0 A 6 A 3 A 0 A 6 A 2 A 1 A 0.9 A 0.3 A 0.00000001
opening delay	10 18 ms 10 20 ms Standard A1 - A2 1 1 1 1 1 1 1 1 1 1 0 A 6 A 3 A 0 A 6 A 2 A 1 A 0.9 A 0.3 A
opening delay	10 18 ms 10 20 ms Standard A1 - A2 1 1 1 1 1 1 1 1 1 1 0 A 6 A 3 A 0 A 6 A 2 A 1 A 0.9 A 0.3 A 0.00000001
opening delay	10 18 ms 10 20 ms Standard A1 - A2 1 1 1 1 1 1 1 1 1 1 0 A 6 A 3 A 0 A 6 A 2 A 1 A 0.9 A 0.3 A 0.00000001
opening delay	10 18 ms 10 20 ms Standard A1 - A2 1 1 1 1 1 1 1 1 1 1 0 A 6 A 3 A 0 A 6 A 2 A 1 A 0.9 A 0.3 A 0.00000001
opening delay	10 18 ms 10 20 ms Standard A1 - A2 1 1 1 1 1 1 1 1 1 1 0 A 6 A 3 A 0 A 6 A 2 A 1 A 0.9 A 0.3 A 0.00000001 A600 / Q600

Installation/ mounting/ dimensions	
mounting position	+/-180° rotation possible on vertical mounting surface; can be tilted forward and backward by +/- 22.5° on vertical mounting surface
fastening method	screw and snap-on mounting onto 35 mm DIN rail according to DIN EN 50022
height	114 mm
width	65 mm
depth	130 mm
required spacing	
 with side-by-side mounting at the side 	10 mm
 for grounded parts at the side 	10 mm
Connections/ Terminals	
type of electrical connection	
for main current circuit	screw-type terminals
 for auxiliary and control circuit 	screw-type terminals
 at contactor for auxiliary contacts 	Screw-type terminals
of magnet coil	Screw-type terminals
type of connectable conductor cross-sections for main contacts	
• solid	2x (1 16 mm²)
• stranded	2x (10 35 mm²), 1x (10 50 mm²)
 solid or stranded 	2x (1 35 mm²), 1x (1 50 mm²)
 finely stranded with core end processing 	2x (1 25 mm²), 1x (1 35 mm²)
type of connectable conductor cross-sections	
 for auxiliary contacts 	
— solid	2x (0.5 1.5 mm²), 2x (0.75 2.5 mm²), 2x 4 mm²
 — solid or stranded 	2x (0.5 1.5 mm²), 2x (0.75 2.5 mm²), 2x 4 mm²
 finely stranded with core end processing 	2x (0.5 1.5 mm²), 2x (0.75 2.5 mm²)
 for AWG cables for auxiliary contacts 	2x (20 16), 2x (18 14), 2x 12
type of minimum connectable cross-sections for main contacts at AC-6b	
• at 40 °C	1x 35 mm²
• at 60 °C	1x 50 mm²
AWG number as coded connectable conductor cross section for main contacts	18 0
Safety related data	
product function	
 mirror contact according to IEC 60947-4-1 	No
 positively driven operation according to IEC 60947-5-1 	No
protection class IP on the front according to IEC 60529	IP20
touch protection on the front according to IEC 60529	finger-safe, for vertical contact from the front
Certificates/ approvals	

General Product Approval





Confirmation



<u>KC</u>



EMC Declaration of Conformity Test Certificates Marine / Shipping







Type Test Certificates/Test Report





other Dangerous Good

<u>Confirmation</u> <u>Transport Information</u>

Further information

Siemens has decided to exit the Russian market (see here).

https://press.siemens.com/global/en/pressrelease/siemens-wind-down-russian-business

Siemens is working on the renewal of the current EAC certificates.

Please contact your local Siemens office on the status of validity of the EAC certification if you intend to import or offer to supply these products to an EAC relevant market (other than the sanctioned EAEU member states Russia or Belarus).

Information on the packaging

https://support.industry.siemens.com/cs/ww/en/view/109813875

Information- and Downloadcenter (Catalogs, Brochures,...)

https://www.siemens.com/ic10

Industry Mall (Online ordering system)

https://mall.industry.siemens.com/mall/en/en/Catalog/product?mlfb=3RT2636-1AL23

Cax online generator

http://support.automation.siemens.com/WW/CAXorder/default.aspx?lang=en&mlfb=3RT2636-1AL23

Service&Support (Manuals, Certificates, Characteristics, FAQs,...)

https://support.industry.siemens.com/cs/ww/en/ps/3RT2636-1AL23

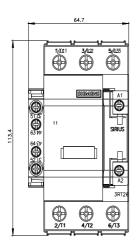
Image database (product images, 2D dimension drawings, 3D models, device circuit diagrams, EPLAN macros, ...)

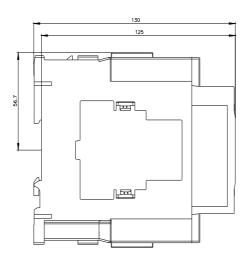
http://www.automation.siemens.com/bilddb/cax_de.aspx?mlfb=3RT2636-1AL23&lang=en

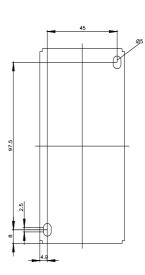
Characteristic: Tripping characteristics, I²t, Let-through current

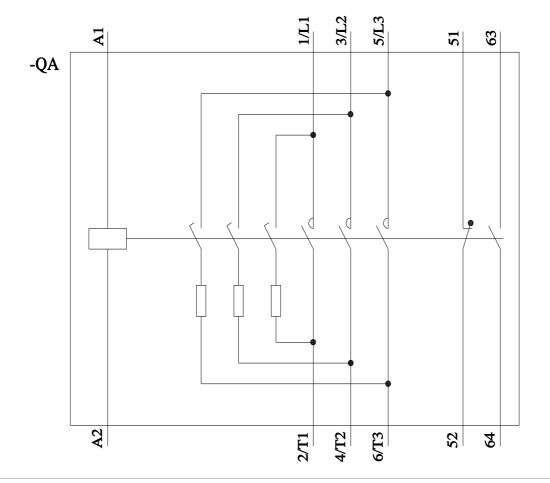
https://support.industry.siemens.com/cs/ww/en/ps/3RT2636-1AL23/char

Further characteristics (e.g. electrical endurance, switching frequency)
http://www.automation.siemens.com/bilddb/index.aspx?view=Search&mlfb=3RT2636-1AL23&objecttype=14&gridview=view1









last modified: 11/21/2022 🖸