SIEMENS

Data sheet 3RT2036-3AL16



power contactor, AC-3e/AC-3, 51 A, 22 kW / 400 V, 3-pole, 230 V AC, 60 Hz, auxiliary contacts: 2 NO + 2 NC, main circuit: screw terminal, control and auxiliary circuit: spring-loaded terminal, size: S2, lateral auxiliary switch

product brand name	SIRIUS
product designation	Power contactor
product type designation	3RT2
General technical data	
size of contactor	S2
product extension	
 function module for communication 	No
auxiliary switch	No
power loss [W] for rated value of the current	
 at AC in hot operating state 	12 W
 at AC in hot operating state per pole 	4 W
without load current share typical	18.5 W
insulation voltage	
 of main circuit with degree of pollution 3 rated value 	690 V
of auxiliary circuit with degree of pollution 3 rated value	690 V
surge voltage resistance	
of main circuit rated value	6 kV
of auxiliary circuit rated value	6 kV
maximum permissible voltage for protective separation between coil and main contacts according to EN 60947-1	400 V
shock resistance at rectangular impulse	
• at AC	9.1g / 5 ms, 6.2g / 10 ms
shock resistance with sine pulse	
• at AC	14.2g / 5 ms, 9.6g / 10 ms
mechanical service life (operating cycles)	
of contactor typical	10 000 000
 of the contactor with added electronically optimized auxiliary switch block typical 	5 000 000
 of the contactor with added auxiliary switch block typical 	10 000 000
reference code according to IEC 81346-2	Q
Substance Prohibitance (Date)	10/01/2014
Ambient conditions	
installation altitude at height above sea level maximum	2 000 m
ambient temperature	
during operation	-25 +60 °C
during storage	-55 +80 °C
relative humidity minimum	10 %
relative humidity at 55 °C according to IEC 60068-2-30 maximum	95 %
Main circuit	
number of poles for main current circuit	3

3
690 V
690 V
70 A
70 A
60 A
51 A
51 A
24 A
51 A
51 A
24 A
41 A
61.6 A
41.5 A
43.2 A
43.2 A
43.2 A
24 A
28.8 A
28.8 A
28.8 A
24 A
25 mm ²
24 A
24 A
20 A
EE A
55 A
23 A
23 A 4.5 A
23 A 4.5 A 1 A
23 A 4.5 A 1 A 0.4 A
23 A 4.5 A 1 A
23 A 4.5 A 1 A 0.4 A 0.25 A
23 A 4.5 A 1 A 0.4 A 0.25 A
23 A 4.5 A 1 A 0.4 A 0.25 A 55 A 45 A
23 A 4.5 A 1 A 0.4 A 0.25 A 55 A 45 A
23 A 4.5 A 1 A 0.4 A 0.25 A 55 A 45 A 45 A 5 A
23 A 4.5 A 1 A 0.4 A 0.25 A 55 A 45 A 45 A 5 A 1 A
23 A 4.5 A 1 A 0.4 A 0.25 A 55 A 45 A 45 A 5 A
23 A 4.5 A 1 A 0.4 A 0.25 A 55 A 45 A 45 A 5 A 1 A 0.8 A
23 A 4.5 A 1 A 0.4 A 0.25 A 55 A 45 A 45 A 5 A 1 A 0.8 A
23 A 4.5 A 1 A 0.4 A 0.25 A 55 A 45 A 5 A 1 A 0.8 A 55 A 55 A
23 A 4.5 A 1 A 0.4 A 0.25 A 55 A 45 A 5 A 1 A 0.8 A
23 A 4.5 A 1 A 0.4 A 0.25 A 55 A 45 A 1 A 0.8 A
23 A 4.5 A 1 A 0.4 A 0.25 A 55 A 45 A 5 A 1 A 0.8 A

— at 24 V rated value	35 A
— at 60 V rated value	6 A
— at 220 V rated value	1 A
— at 440 V rated value	0.1 A
— at 600 V rated value	0.06 A
 with 2 current paths in series at DC-3 at DC-5 	
— at 24 V rated value	55 A
— at 60 V rated value	45 A
— at 110 V rated value	25 A
— at 220 V rated value	5 A
— at 440 V rated value	0.27 A
— at 600 V rated value	0.16 A
with 3 current paths in series at DC-3 at DC-5	
— at 24 V rated value	55 A
— at 60 V rated value	55 A
	55 A
— at 110 V rated value	
— at 220 V rated value	25 A
— at 440 V rated value	0.6 A
— at 600 V rated value	0.35 A
operating power	00.114
at AC-2 at 400 V rated value	22 kW
• at AC-3	
— at 230 V rated value	15 kW
— at 400 V rated value	22 kW
— at 500 V rated value	30 kW
— at 690 V rated value	22 kW
• at AC-3e	
— at 400 V rated value	22 kW
— at 500 V rated value	30 kW
— at 690 V rated value	22 kW
operating power for approx. 200000 operating cycles at AC-	
4	
at 400 V rated value	12.6 kW
at 690 V rated value	18.2 kW
operating apparent power at AC-6a	
 up to 230 V for current peak value n=20 rated value 	17.2 kVA
 up to 400 V for current peak value n=20 rated value 	29.9 kVA
 up to 500 V for current peak value n=20 rated value 	37.4 kVA
up to 690 V for current peak value n=20 rated value	28.6 kVA
operating apparent power at AC-6a	
• up to 230 V for current peak value n=30 rated value	11.4 kVA
	11.4 kVA 19.9 kVA
• up to 230 V for current peak value n=30 rated value	
 up to 230 V for current peak value n=30 rated value up to 400 V for current peak value n=30 rated value 	19.9 kVA
up to 230 V for current peak value n=30 rated value up to 400 V for current peak value n=30 rated value up to 500 V for current peak value n=30 rated value up to 690 V for current peak value n=30 rated value short-time withstand current in cold operating state up to	19.9 kVA 24.9 kVA
up to 230 V for current peak value n=30 rated value up to 400 V for current peak value n=30 rated value up to 500 V for current peak value n=30 rated value up to 690 V for current peak value n=30 rated value short-time withstand current in cold operating state up to 40 °C	19.9 kVA 24.9 kVA 28.6 kVA
up to 230 V for current peak value n=30 rated value up to 400 V for current peak value n=30 rated value up to 500 V for current peak value n=30 rated value up to 690 V for current peak value n=30 rated value short-time withstand current in cold operating state up to	19.9 kVA 24.9 kVA 28.6 kVA 937 A; Use minimum cross-section acc. to AC-1 rated value
up to 230 V for current peak value n=30 rated value up to 400 V for current peak value n=30 rated value up to 500 V for current peak value n=30 rated value up to 690 V for current peak value n=30 rated value short-time withstand current in cold operating state up to 40 °C	19.9 kVA 24.9 kVA 28.6 kVA
up to 230 V for current peak value n=30 rated value up to 400 V for current peak value n=30 rated value up to 500 V for current peak value n=30 rated value up to 690 V for current peak value n=30 rated value up to 690 V for current peak value n=30 rated value short-time withstand current in cold operating state up to 40 °C Ilmited to 1 s switching at zero current maximum	19.9 kVA 24.9 kVA 28.6 kVA 937 A; Use minimum cross-section acc. to AC-1 rated value
up to 230 V for current peak value n=30 rated value up to 400 V for current peak value n=30 rated value up to 500 V for current peak value n=30 rated value up to 690 V for current peak value n=30 rated value short-time withstand current in cold operating state up to 40 °C Ilimited to 1 s switching at zero current maximum Ilimited to 5 s switching at zero current maximum	19.9 kVA 24.9 kVA 28.6 kVA 937 A; Use minimum cross-section acc. to AC-1 rated value 697 A; Use minimum cross-section acc. to AC-1 rated value
up to 230 V for current peak value n=30 rated value up to 400 V for current peak value n=30 rated value up to 500 V for current peak value n=30 rated value up to 690 V for current peak value n=30 rated value short-time withstand current in cold operating state up to 40 °C limited to 1 s switching at zero current maximum limited to 5 s switching at zero current maximum limited to 10 s switching at zero current maximum	19.9 kVA 24.9 kVA 28.6 kVA 937 A; Use minimum cross-section acc. to AC-1 rated value 697 A; Use minimum cross-section acc. to AC-1 rated value 468 A; Use minimum cross-section acc. to AC-1 rated value
up to 230 V for current peak value n=30 rated value up to 400 V for current peak value n=30 rated value up to 500 V for current peak value n=30 rated value up to 690 V for current peak value n=30 rated value short-time withstand current in cold operating state up to 40 °C Ilmited to 1 s switching at zero current maximum Ilmited to 5 s switching at zero current maximum Ilmited to 10 s switching at zero current maximum Ilmited to 30 s switching at zero current maximum	19.9 kVA 24.9 kVA 28.6 kVA 937 A; Use minimum cross-section acc. to AC-1 rated value 697 A; Use minimum cross-section acc. to AC-1 rated value 468 A; Use minimum cross-section acc. to AC-1 rated value 282 A; Use minimum cross-section acc. to AC-1 rated value
up to 230 V for current peak value n=30 rated value up to 400 V for current peak value n=30 rated value up to 500 V for current peak value n=30 rated value up to 690 V for current peak value n=30 rated value short-time withstand current in cold operating state up to 40 °C Ilimited to 1 s switching at zero current maximum Ilimited to 5 s switching at zero current maximum Ilimited to 10 s switching at zero current maximum Ilimited to 30 s switching at zero current maximum Ilimited to 60 s switching at zero current maximum	19.9 kVA 24.9 kVA 28.6 kVA 937 A; Use minimum cross-section acc. to AC-1 rated value 697 A; Use minimum cross-section acc. to AC-1 rated value 468 A; Use minimum cross-section acc. to AC-1 rated value 282 A; Use minimum cross-section acc. to AC-1 rated value
up to 230 V for current peak value n=30 rated value up to 400 V for current peak value n=30 rated value up to 500 V for current peak value n=30 rated value up to 690 V for current peak value n=30 rated value short-time withstand current in cold operating state up to 40 °C Iimited to 1 s switching at zero current maximum Iimited to 5 s switching at zero current maximum Iimited to 10 s switching at zero current maximum Iimited to 30 s switching at zero current maximum Iimited to 60 s switching at zero current maximum Iimited to 60 s switching at zero current maximum	19.9 kVA 24.9 kVA 28.6 kVA 937 A; Use minimum cross-section acc. to AC-1 rated value 697 A; Use minimum cross-section acc. to AC-1 rated value 468 A; Use minimum cross-section acc. to AC-1 rated value 282 A; Use minimum cross-section acc. to AC-1 rated value 229 A; Use minimum cross-section acc. to AC-1 rated value
up to 230 V for current peak value n=30 rated value up to 400 V for current peak value n=30 rated value up to 500 V for current peak value n=30 rated value up to 690 V for current peak value n=30 rated value short-time withstand current in cold operating state up to 40 °C limited to 1 s switching at zero current maximum limited to 5 s switching at zero current maximum limited to 10 s switching at zero current maximum limited to 30 s switching at zero current maximum limited to 60 s switching at zero current maximum limited to 60 s switching at zero current maximum a limited to 60 s switching at zero current maximum no-load switching frequency at AC	19.9 kVA 24.9 kVA 28.6 kVA 937 A; Use minimum cross-section acc. to AC-1 rated value 697 A; Use minimum cross-section acc. to AC-1 rated value 468 A; Use minimum cross-section acc. to AC-1 rated value 282 A; Use minimum cross-section acc. to AC-1 rated value 229 A; Use minimum cross-section acc. to AC-1 rated value
up to 230 V for current peak value n=30 rated value up to 400 V for current peak value n=30 rated value up to 500 V for current peak value n=30 rated value up to 690 V for current peak value n=30 rated value short-time withstand current in cold operating state up to 40 °C Ilimited to 1 s switching at zero current maximum Ilimited to 5 s switching at zero current maximum Ilimited to 10 s switching at zero current maximum Ilimited to 30 s switching at zero current maximum Ilimited to 60 s switching at zero current maximum no-load switching frequency at AC operating frequency	19.9 kVA 24.9 kVA 28.6 kVA 937 A; Use minimum cross-section acc. to AC-1 rated value 697 A; Use minimum cross-section acc. to AC-1 rated value 468 A; Use minimum cross-section acc. to AC-1 rated value 282 A; Use minimum cross-section acc. to AC-1 rated value 229 A; Use minimum cross-section acc. to AC-1 rated value 5 000 1/h
up to 230 V for current peak value n=30 rated value up to 400 V for current peak value n=30 rated value up to 500 V for current peak value n=30 rated value up to 690 V for current peak value n=30 rated value short-time withstand current in cold operating state up to 40 °C Ilimited to 1 s switching at zero current maximum Ilimited to 5 s switching at zero current maximum Ilimited to 10 s switching at zero current maximum Ilimited to 30 s switching at zero current maximum Ilimited to 60 s switching at zero current maximum no-load switching frequency at AC operating frequency at AC-1 maximum	19.9 kVA 24.9 kVA 28.6 kVA 937 A; Use minimum cross-section acc. to AC-1 rated value 697 A; Use minimum cross-section acc. to AC-1 rated value 468 A; Use minimum cross-section acc. to AC-1 rated value 282 A; Use minimum cross-section acc. to AC-1 rated value 229 A; Use minimum cross-section acc. to AC-1 rated value 5 000 1/h
up to 230 V for current peak value n=30 rated value up to 400 V for current peak value n=30 rated value up to 500 V for current peak value n=30 rated value up to 690 V for current peak value n=30 rated value short-time withstand current in cold operating state up to 40 °C limited to 1 s switching at zero current maximum limited to 5 s switching at zero current maximum limited to 10 s switching at zero current maximum limited to 30 s switching at zero current maximum limited to 60 s switching at zero current maximum no-load switching frequency at AC operating frequency at AC-1 maximum at AC-2 maximum	19.9 kVA 24.9 kVA 28.6 kVA 937 A; Use minimum cross-section acc. to AC-1 rated value 697 A; Use minimum cross-section acc. to AC-1 rated value 468 A; Use minimum cross-section acc. to AC-1 rated value 282 A; Use minimum cross-section acc. to AC-1 rated value 229 A; Use minimum cross-section acc. to AC-1 rated value 5 000 1/h 1 000 1/h 600 1/h
up to 230 V for current peak value n=30 rated value up to 400 V for current peak value n=30 rated value up to 500 V for current peak value n=30 rated value up to 690 V for current peak value n=30 rated value short-time withstand current in cold operating state up to 40 °C limited to 1 s switching at zero current maximum limited to 5 s switching at zero current maximum limited to 10 s switching at zero current maximum limited to 30 s switching at zero current maximum limited to 60 s switching at zero current maximum ro-load switching frequency at AC operating frequency at AC-1 maximum at AC-2 maximum at AC-3 maximum	19.9 kVA 24.9 kVA 28.6 kVA 937 A; Use minimum cross-section acc. to AC-1 rated value 697 A; Use minimum cross-section acc. to AC-1 rated value 468 A; Use minimum cross-section acc. to AC-1 rated value 282 A; Use minimum cross-section acc. to AC-1 rated value 229 A; Use minimum cross-section acc. to AC-1 rated value 5 000 1/h 1 000 1/h 600 1/h 800 1/h
up to 230 V for current peak value n=30 rated value up to 400 V for current peak value n=30 rated value up to 500 V for current peak value n=30 rated value up to 690 V for current peak value n=30 rated value short-time withstand current in cold operating state up to 40 °C Ilimited to 1 s switching at zero current maximum Ilimited to 5 s switching at zero current maximum Ilimited to 10 s switching at zero current maximum Ilimited to 30 s switching at zero current maximum Ilimited to 60 s switching at zero current maximum alimited to 60 s switching at zero current maximum no-load switching frequency at AC operating frequency at AC-1 maximum at AC-2 maximum at AC-3 maximum at AC-3 maximum at AC-3 maximum	19.9 kVA 24.9 kVA 28.6 kVA 937 A; Use minimum cross-section acc. to AC-1 rated value 697 A; Use minimum cross-section acc. to AC-1 rated value 468 A; Use minimum cross-section acc. to AC-1 rated value 282 A; Use minimum cross-section acc. to AC-1 rated value 229 A; Use minimum cross-section acc. to AC-1 rated value 5 000 1/h 1 000 1/h 600 1/h 800 1/h 800 1/h
up to 230 V for current peak value n=30 rated value up to 400 V for current peak value n=30 rated value up to 500 V for current peak value n=30 rated value up to 690 V for current peak value n=30 rated value short-time withstand current in cold operating state up to 40 °C Ilimited to 1 s switching at zero current maximum Ilimited to 5 s switching at zero current maximum Ilimited to 10 s switching at zero current maximum Ilimited to 30 s switching at zero current maximum Ilimited to 60 s switching at zero current maximum no-load switching frequency at AC operating frequency at AC-1 maximum at AC-2 maximum at AC-3 maximum at AC-3 maximum at AC-4 maximum at AC-4 maximum	19.9 kVA 24.9 kVA 28.6 kVA 937 A; Use minimum cross-section acc. to AC-1 rated value 697 A; Use minimum cross-section acc. to AC-1 rated value 468 A; Use minimum cross-section acc. to AC-1 rated value 282 A; Use minimum cross-section acc. to AC-1 rated value 229 A; Use minimum cross-section acc. to AC-1 rated value 5 000 1/h 1 000 1/h 600 1/h 800 1/h 800 1/h

control supply voltage at AC		
Special page Sector control supply voltage rated value of magnet coll at AC a st 80 Hz 212 VA		999.14
magnet coli at AC		230 V
### ### ### ### ### ### ### ### ### ##		
apparent plack-up power of magnet coil at AC		0.8 1.1
Inductive power factor with closing power of the coll		0.0 1.1
Inductive power factor with closing power of the coll a 160 Hz		212 \/\
apparent holding power of magnet coil at AC		212 VA
apparent holding power of magnet cell at AC 10 to		0.67
inductive power factor with the holding power of the coil		0.07
Inductive power factor with the holding power of the coil		40 E VA
• al 40 Hz		10.3 VA
A AC 10 80 ms • at AC 10 80 m	-	0.27
• at AC opening delay • at AC arching time 10 18 ms control version of the switch operating mechanism Standard A1 - A2 Auxiliary circuit number of NC contacts for auxiliary contacts instantaneous contact number of NC contacts for auxiliary contacts instantaneous contact Operational current at AC-12 maximum 10 A operational current at AC-18 maximum 10 A operational current at AC-18 maximum 10 A operational current at AC-18 maximum 10 A at 800 V rated value 1 A00 V rated value 1 A12 SV rated value 1 A14 SV rated value 1 A15 V rated value 1 A16 SV rated value 1 A17 SV rated value 1 A18 V rated value 1 A18 V rated value 1 A19 V rated value 1 A10 V rated		0.37
opening delay	-	10 90 mg
arcing time		10 60 IIIS
arcing time		10 19 mg
control version of the switch operating mechanism Standard A1 - A2 Auxiliary circuit Standard A1 - A2 Auxiliary circuit Contact number of NC contacts for auxilliary contacts instantaneous contact 2 contact 0 operational current at AC-12 maximum 10 A operational current at AC-18 4 at 230 V rated value 6 A at 360 V rated value 1 A at 500 V rated value 1 A at 24 V rated value 6 A at 48 V rated value 6 A at 110 V rated value 6 A at 1120 V rated value 3 A at 220 V rated value 1 A at 220 V rated value 1 A at 220 V rated value 2 A at 24 V rated value 1 A at 24 V rated value 2 A at 24 V rated value 2 A at 24 V rated value 2 A at 31 V rated value 2 A at 31 V rated value 3 A at 31 V rated value 3 A at 31 V rated value 3 A <td></td> <td></td>		
Auxiliary circuit Contacts for auxiliary contacts instantaneous contact Contacts for auxiliary contacts instantaneous contact Contacts for auxiliary contacts instantaneous Contacts Conta		
number of NC contacts for auxiliary contacts instantaneous contact 2		Stanuard AT - AZ
contact		
operational current at AC-12 maximum operational current at AC-15 • at 230 V rated value • at 400 V rated value • at 400 V rated value • at 690 V rated value • at 690 V rated value • at 690 V rated value • at 48 V rated value • at 48 V rated value • at 10 V rated value • at 20 V rated value • at 24 V rated value • at 24 V rated value • at 24 V rated value • at 27 V rated value • at 28 V rated value • at 30 V rated value • at 30 V rated value • at 48 V rated value • at 60 V rated value • at 10 V rated value • at 10 V rated value • at 25 V rated value • at 26 V rated value • at 27 V rated value • at 28 V rated value • at 28 V rated value • at 29 V rated value • at 20 V rated value • at 20 V rated value • at 20 V rated value • at 600 V rated value • at 600 V rated value • at 490 V rated value • at 200 V rated value • at 460480 V rated value • at 460480 V rated value • 40 H ph		2
operational current at AC-15 6 • at 230 V rated value 6 A • at 400 V rated value 3 A • at 500 V rated value 2 A • at 690 V rated value 1 A operational current at DC-12 1 A • at 690 V rated value 6 A • at 48 V rated value 6 A • at 60 V rated value 6 A • at 110 V rated value 3 A • at 125 V rated value 2 A • at 220 V rated value 1 A • at 220 V rated value 0.15 A • at 24 V rated value 6 A • at 24 V rated value 6 A • at 24 V rated value 2 A • at 40 V rated value 2 A • at 60 V rated value 2 A • at 10 V rated value 1 A • at 25 V rated value 0.9 A • at 25 V rated value 0.1 A • at 60 V rated value 0.1 A • at 60 V rated value 52 A • at 60 V rated value 52 A • at 60 V rated value 52 A • at 60 V rated		2
operational current at AC-15 6 A • at 430 V rated value 3 A • at 500 V rated value 2 A • at 690 V rated value 1 A operational current at DC-12		40.4
		10 A
	·	
• at 690 V rated value 1 A operational current at DC-12 • at 24 V rated value 6 A • at 48 V rated value 6 A • at 60 V rated value 6 A • at 110 V rated value 2 A • at 125 V rated value 2 A • at 220 V rated value 1 A • at 600 V rated value 2 A • at 220 V rated value 1 A • at 600 V rated value 1 A • at 600 V rated value 1 A • at 600 V rated value 2 A • at 24 V rated value 6 A • at 48 V rated value 2 A • at 24 V rated value 2 A • at 48 V rated value 2 A • at 110 V rated value 3 A • at 125 V rated value 9 A • at 125 V rated value 9 A • at 120 V rated value 1 A • at 125 V rated value 9 A • at 200 V rated value 9 A • at 600 V rated value 9		
Operational current at DC-12		
		1 A
• at 48 V rated value • at 60 V rated value • at 110 V rated value • at 125 V rated value • at 220 V rated value • at 220 V rated value • at 600 V rated value • at 220 V rated value • at 24 V rated value • at 600 V rated value • at 600 V rated value • at 600 V rated value • at 18 V rated value • at 600 V rated value • at 110 V rated value • at 125 V rated value • at 220 V rated value • at 600 V rated value • at 480 V rated value • at 480 V rated value • at 110 V rated value • at 480 V rated value • at 600 V rated value • at 220 V rated value • at 3 hp • at 220 V rated value • at 480 V rated	•	
• at 60 V rated value		
at 125 V rated value at 220 V rated value at 600 V rated value operational current at DC-13 at 24 V rated value at 48 V rated value at 46 0 V rated value at 60 V rated value at 110 V rated value at 110 V rated value at 125 V rated value at 120 V rated value at 120 V rated value at 220 V rated value at 220 V rated value at 200 V rated value at 200 V rated value at 600 V rated value at 480 V rated value for siple-phase AC motor at 480 V rated value at 600 V rated value for siple-phase AC motor — at 110/120 V rated value for 3-phase AC motor — at 230 V rated value for 3-phase AC motor — at 2700/208 V rated value for 3-phase AC motor — at 220/230 V rated value for 3-phase AC motor — at 220/230 V rated value for 3-phase AC motor — at 220/230 V rated value for 3-phase AC motor — at 220/230 V rated value for 3-phase AC motor — at 220/230 V rated value for 3-phase AC motor — at 220/230 V rated value for 3-phase AC motor — at 460/480 V rated value for 3-phase AC motor — at 220/230 V rated value for 3-phase AC motor — at 220/230 V rated value for 3-phase AC motor at 460/480 V rated value for 3-phase AC motor at 460/480 V rated value for 3-phase AC motor		
• at 600 V rated value 0.15 A operational current at DC-13 • at 24 V rated value 6 A • at 48 V rated value 2 A • at 60 V rated value 1 A • at 110 V rated value 1 A • at 125 V rated value 0.9 A • at 220 V rated value 0.1 A contact reliability of auxiliary contacts 1 faulty switching per 100 million (17 V, 1 mA) UL/CSA ratings full-load current (FLA) for 3-phase AC motor • at 480 V rated value 52 A • at 600 V rated value 52 A yielded mechanical performance [hp] • for single-phase AC motor — at 110/120 V rated value 3 hp — at 230 V rated value 10 hp • for 3-phase AC motor — at 200/208 V rated value 15 hp — at 220/230 V rated value 15 hp — at 220/230 V rated value 15 hp — at 460/480 V rated value 40 hp		
operational current at DC-13	• at 220 V rated value	1 A
 at 24 V rated value at 48 V rated value at 60 V rated value at 110 V rated value at 110 V rated value at 125 V rated value at 220 V rated value at 600 V rated value at 480 V rated value at 480 V rated value at 600 V rated value for single-phase AC motor at 110 V rated value for single-phase AC motor at 110 V rated value for single-phase AC motor at 110 V rated value for 3-phase AC motor at 230 V rated value for 3-phase AC motor at 200/208 V rated value for 3-phase AC motor at 200/208 V rated value for 3-phase AC motor at 200/208 V rated value for 4 phase AC motor at 200/208 V rated value for 4 phase AC motor at 200/208 V rated value for 4 phase AC motor at 200/208 V rated value for 4 phase AC motor at 200/208 V rated value for 4 phase AC motor at 200/208 V rated value for 4 phase AC motor at 200/208 V rated value for 5 phase AC motor at 460/480 V rated value for hp 		0.15 A
 at 48 V rated value at 60 V rated value at 110 V rated value at 110 V rated value at 125 V rated value at 220 V rated value at 600 V rated value at 800 V rated value at 480 V rated value at 480 V rated value at 600 V rated value at 72 A at 72 A at 72 A at 72 A at 73 A at 74 A at 74 A at 75 A	operational current at DC-13	
 at 60 V rated value at 110 V rated value at 125 V rated value at 220 V rated value at 600 V rated value at 480 V rated value at 480 V rated value at 600 V rated value at 600 V rated value at 600 V rated value at 10/120 V rated value for single-phase AC motor at 110/120 V rated value at 230 V rated value for 3-phase AC motor at 220/230 V rated value for at 220/230 V rated value for phase AC motor at 220/230 V rated value for phase AC motor at 220/230 V rated value for phase AC motor at 220/230 V rated value for phase AC motor at 240/480 V rated value for phase AC motor at 240/480 V rated value for phase AC motor at 460/480 V rated value for phase AC motor 	at 24 V rated value	
 at 110 V rated value at 125 V rated value at 220 V rated value at 600 V rated value at 480 V rated value at 600 V rated value at 600 V rated value for single-phase AC motor at 110/120 V rated value at 110/120 V rated value at 230 V rated value for 3-phase AC motor at 200/208 V rated value for 3-phase AC motor at 200/208 V rated value for 3-phase AC motor at 200/208 V rated value for 400/480 V rated value for 5 hp at 460/480 V rated value at 400/480 V rated value at 40 hp 	at 48 V rated value	2 A
		2 Δ
■ at 220 V rated value ■ at 600 V rated value ■ 0.1 A contact reliability of auxiliary contacts ■ 1 faulty switching per 100 million (17 V, 1 mA) UL/CSA ratings full-load current (FLA) for 3-phase AC motor ■ at 480 V rated value ■ at 600 V rated value 52 A ● at 600 V rated value 52 A yielded mechanical performance [hp] ● for single-phase AC motor — at 110/120 V rated value 3 hp — at 230 V rated value 10 hp ● for 3-phase AC motor — at 200/208 V rated value 15 hp — at 220/230 V rated value 15 hp — at 460/480 V rated value 40 hp	• at 110 V rated value	
at 600 V rated value contact reliability of auxiliary contacts 1 faulty switching per 100 million (17 V, 1 mA) UL/CSA ratings full-load current (FLA) for 3-phase AC motor at 480 V rated value 52 A at 600 V rated value 52 A yielded mechanical performance [hp] for single-phase AC motor - at 110/120 V rated value 53 hp - at 230 V rated value 10 hp for 3-phase AC motor - at 200/208 V rated value 15 hp - at 220/230 V rated value 15 hp - at 460/480 V rated value 40 hp		1 A
contact reliability of auxiliary contacts 1 faulty switching per 100 million (17 V, 1 mA) UL/CSA ratings full-load current (FLA) for 3-phase AC motor • at 480 V rated value • at 600 V rated value 52 A yielded mechanical performance [hp] • for single-phase AC motor — at 110/120 V rated value 3 hp — at 230 V rated value • for 3-phase AC motor — at 200/208 V rated value 15 hp — at 220/230 V rated value 15 hp — at 460/480 V rated value 40 hp		1 A 0.9 A
UL/CSA ratings full-load current (FLA) for 3-phase AC motor • at 480 V rated value 52 A • at 600 V rated value 52 A yielded mechanical performance [hp] • for single-phase AC motor 3 hp — at 110/120 V rated value 10 hp • for 3-phase AC motor 15 hp — at 200/208 V rated value 15 hp — at 220/230 V rated value 15 hp — at 460/480 V rated value 40 hp		1 A 0.9 A
full-load current (FLA) for 3-phase AC motor • at 480 V rated value • at 600 V rated value 52 A yielded mechanical performance [hp] • for single-phase AC motor — at 110/120 V rated value 3 hp — at 230 V rated value 10 hp • for 3-phase AC motor — at 200/208 V rated value 15 hp — at 220/230 V rated value 15 hp — at 460/480 V rated value 40 hp	• at 220 V rated value	1 A 0.9 A 0.3 A
 at 480 V rated value at 600 V rated value 52 A yielded mechanical performance [hp] for single-phase AC motor — at 110/120 V rated value at 230 V rated value for 3-phase AC motor at 200/208 V rated value at 220/230 V rated value 15 hp at 460/480 V rated value 40 hp 	at 220 V rated value at 600 V rated value contact reliability of auxiliary contacts	1 A 0.9 A 0.3 A 0.1 A
● at 600 V rated value 52 A yielded mechanical performance [hp] ● for single-phase AC motor — at 110/120 V rated value 3 hp — at 230 V rated value 10 hp ● for 3-phase AC motor — at 200/208 V rated value 15 hp — at 220/230 V rated value 15 hp — at 460/480 V rated value 40 hp	at 220 V rated value at 600 V rated value contact reliability of auxiliary contacts	1 A 0.9 A 0.3 A 0.1 A
yielded mechanical performance [hp] • for single-phase AC motor — at 110/120 V rated value 3 hp — at 230 V rated value 10 hp • for 3-phase AC motor — at 200/208 V rated value 15 hp — at 220/230 V rated value 15 hp — at 460/480 V rated value 40 hp	at 220 V rated value at 600 V rated value contact reliability of auxiliary contacts UL/CSA ratings	1 A 0.9 A 0.3 A 0.1 A 1 faulty switching per 100 million (17 V, 1 mA)
 for single-phase AC motor at 110/120 V rated value at 230 V rated value for 3-phase AC motor at 200/208 V rated value at 220/230 V rated value at 460/480 V rated value at 460/480 V rated value 	at 220 V rated value at 600 V rated value contact reliability of auxiliary contacts UL/CSA ratings full-load current (FLA) for 3-phase AC motor	1 A 0.9 A 0.3 A 0.1 A 1 faulty switching per 100 million (17 V, 1 mA)
 — at 110/120 V rated value — at 230 V rated value ● for 3-phase AC motor — at 200/208 V rated value — at 220/230 V rated value — at 460/480 V rated value 40 hp 	at 220 V rated value at 600 V rated value contact reliability of auxiliary contacts UL/CSA ratings full-load current (FLA) for 3-phase AC motor at 480 V rated value	1 A 0.9 A 0.3 A 0.1 A 1 faulty switching per 100 million (17 V, 1 mA)
 — at 230 V rated value • for 3-phase AC motor — at 200/208 V rated value — at 220/230 V rated value — at 460/480 V rated value 40 hp 	at 220 V rated value at 600 V rated value contact reliability of auxiliary contacts UL/CSA ratings full-load current (FLA) for 3-phase AC motor at 480 V rated value at 600 V rated value	1 A 0.9 A 0.3 A 0.1 A 1 faulty switching per 100 million (17 V, 1 mA)
● for 3-phase AC motor — at 200/208 V rated value 15 hp — at 220/230 V rated value 15 hp — at 460/480 V rated value 40 hp	at 220 V rated value at 600 V rated value contact reliability of auxiliary contacts UL/CSA ratings full-load current (FLA) for 3-phase AC motor at 480 V rated value at 600 V rated value yielded mechanical performance [hp]	1 A 0.9 A 0.3 A 0.1 A 1 faulty switching per 100 million (17 V, 1 mA)
- at 200/208 V rated value 15 hp - at 220/230 V rated value 15 hp - at 460/480 V rated value 40 hp	at 220 V rated value at 600 V rated value contact reliability of auxiliary contacts UL/CSA ratings full-load current (FLA) for 3-phase AC motor at 480 V rated value at 600 V rated value yielded mechanical performance [hp] for single-phase AC motor	1 A 0.9 A 0.3 A 0.1 A 1 faulty switching per 100 million (17 V, 1 mA) 52 A 52 A
— at 220/230 V rated value 15 hp — at 460/480 V rated value 40 hp	at 220 V rated value at 600 V rated value contact reliability of auxiliary contacts UL/CSA ratings full-load current (FLA) for 3-phase AC motor at 480 V rated value at 600 V rated value yielded mechanical performance [hp] for single-phase AC motor at 110/120 V rated value	1 A 0.9 A 0.3 A 0.1 A 1 faulty switching per 100 million (17 V, 1 mA) 52 A 52 A 52 A
— at 460/480 V rated value 40 hp	 at 220 V rated value at 600 V rated value contact reliability of auxiliary contacts UL/CSA ratings full-load current (FLA) for 3-phase AC motor at 480 V rated value at 600 V rated value yielded mechanical performance [hp] for single-phase AC motor at 110/120 V rated value at 230 V rated value 	1 A 0.9 A 0.3 A 0.1 A 1 faulty switching per 100 million (17 V, 1 mA) 52 A 52 A 52 A
	 at 220 V rated value at 600 V rated value contact reliability of auxiliary contacts UL/CSA ratings full-load current (FLA) for 3-phase AC motor at 480 V rated value at 600 V rated value yielded mechanical performance [hp] for single-phase AC motor at 110/120 V rated value at 230 V rated value for 3-phase AC motor 	1 A 0.9 A 0.3 A 0.1 A 1 faulty switching per 100 million (17 V, 1 mA) 52 A 52 A 3 hp 10 hp
— at 575/600 V rated value 50 hp	 at 220 V rated value at 600 V rated value contact reliability of auxiliary contacts UL/CSA ratings full-load current (FLA) for 3-phase AC motor at 480 V rated value at 600 V rated value yielded mechanical performance [hp] for single-phase AC motor at 110/120 V rated value at 230 V rated value for 3-phase AC motor at 200/208 V rated value 	1 A 0.9 A 0.3 A 0.1 A 1 faulty switching per 100 million (17 V, 1 mA) 52 A 52 A 3 hp 10 hp
	at 220 V rated value at 600 V rated value contact reliability of auxiliary contacts UL/CSA ratings full-load current (FLA) for 3-phase AC motor at 480 V rated value at 600 V rated value yielded mechanical performance [hp] for single-phase AC motor at 110/120 V rated value at 230 V rated value for 3-phase AC motor at 200/208 V rated value at 220/230 V rated value at 220/230 V rated value	1 A 0.9 A 0.3 A 0.1 A 1 faulty switching per 100 million (17 V, 1 mA) 52 A 52 A 52 A 15 hp 15 hp
contact rating of auxiliary contacts according to UL A600 / Q600	 at 220 V rated value at 600 V rated value contact reliability of auxiliary contacts UL/CSA ratings full-load current (FLA) for 3-phase AC motor at 480 V rated value at 600 V rated value yielded mechanical performance [hp] for single-phase AC motor — at 110/120 V rated value — at 230 V rated value for 3-phase AC motor — at 200/208 V rated value — at 220/230 V rated value — at 460/480 V rated value 	1 A 0.9 A 0.3 A 0.1 A 1 faulty switching per 100 million (17 V, 1 mA) 52 A 52 A 52 A 51 hp 10 hp 15 hp 15 hp 40 hp

gG: 160 A (690 V, 100 kA), aM: 80 A (690 V, 100 kA), BS88: 125 A (415 V, 80 kA)
gG: 80A (690V,100kA), aM: 50A (690V,100kA), BS88: 63A (415V,80kA)
gG: 10 A (500 V, 1 kA)
+/-180° rotation possible on vertical mounting surface; can be tilted forward and backward by +/- 22.5° on vertical mounting surface
screw and snap-on mounting onto 35 mm DIN rail according to DIN EN 60715
Yes
114 mm
75 mm
130 mm
10 mm
10 mm
10 mm
0 mm
10 mm
10 mm
6 mm
10 mm
40
10 mm
10 mm
10 mm 6 mm
Ollilli
screw-type terminals
spring-loaded terminals
Spring-type terminals
Spring-type terminals
2x (1 35 mm²), 1x (1 50 mm²)
2x (1 25 mm²), 1x (1 35 mm²)
1 35 mm ²
0.5 2.5 mm²
0.5 1.5 mm²
0.5 2.5 mm²
2x (0.5 2.5 mm²)
2x (0.5 1.5 mm²)
2x (0.5 2.5 mm²)
2x (20 14)
18 1
20 14
Yes
Yes No

proportion of dangerous failures	
 with low demand rate according to SN 31920 	40 %
 with high demand rate according to SN 31920 	73 %
failure rate [FIT] with low demand rate according to SN 31920	100 FIT
T1 value for proof test interval or service life according to IEC 61508	20 a
protection class IP on the front according to IEC 60529	IP20
touch protection on the front according to IEC 60529	finger-safe, for vertical contact from the front
suitability for use	
safety-related switching OFF	Yes

Certificates/ approvals

General Product Approval



Confirmation





<u>KC</u>



ı	ЕМС	Functional Safety/Safety of Ma- chinery	Declaration of Conformity	Test Certificates
---	-----	---	---------------------------	-------------------



Type Examination Certificate





Type Test Certificates/Test Report

Special Test Certificate

Marine / Shipping













|--|



Confirmation

Confirmation

Vibration and Shock

Transport Information

Environmental Confirmations

Further information

Siemens has decided to exit the Russian market (see here).

https://press.siemens.com/global/en/pressrelease/siemens-wind-down-russian-business

Siemens is working on the renewal of the current EAC certificates.

Please contact your local Siemens office on the status of validity of the EAC certification if you intend to import or offer to supply these products to an EAC relevant market (other than the sanctioned EAEU member states Russia or Belarus).

Information on the packaging

https://support.industry.siemens.com/cs/ww/en/view/109813875

Information- and Downloadcenter (Catalogs, Brochures,...)

https://www.siemens.com/ic10

Industry Mall (Online ordering system)

https://mall.industry.siemens.com/mall/en/en/Catalog/product?mlfb=3RT2036-3AL16

Cax online generator

http://support.automation.siemens.com/WW/CAXorder/default.aspx?lang=en&mlfb=3RT2036-3AL16

Service&Support (Manuals, Certificates, Characteristics, FAQs,...)

https://support.industry.siemens.com/cs/ww/en/ps/3RT2036-3AL16

Image database (product images, 2D dimension drawings, 3D models, device circuit diagrams, EPLAN macros, ...)

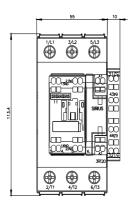
http://www.automation.siemens.com/bilddb/cax_de.aspx?mlfb=3RT2036-3AL16&lang=en

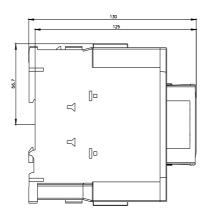
Characteristic: Tripping characteristics, I²t, Let-through current

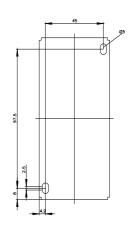
https://support.industry.siemens.com/cs/ww/en/ps/3RT2036-3AL16/char

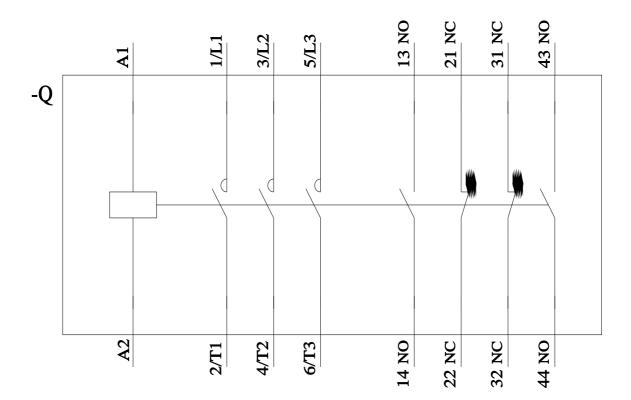
Further characteristics (e.g. electrical endurance, switching frequency)

http://www.automation.siemens.com/bilddb/index.aspx?view=Search&mlfb=3RT2036-3AL16&objecttype=14&gridview=view1









last modified: 2/10/2023 🖸

3RT20363AL16 Page 8/8	