## **SIEMENS**

Data sheet 3RT2038-3AM20



power contactor, AC-3e/AC-3, 80 A, 37 kW / 400 V, 3-pole, 208 V AC, 50/60 Hz, auxiliary contacts: 1 NO + 1 NC, main circuit: screw terminal, control and auxiliary circuit: spring-loaded terminal, size: S2

product brand name	SIRIUS
product designation	Power contactor
product type designation	3RT2
General technical data	
size of contactor	S2
product extension	
<ul> <li>function module for communication</li> </ul>	No
auxiliary switch	Yes
power loss [W] for rated value of the current	
<ul> <li>at AC in hot operating state</li> </ul>	17.1 W
<ul> <li>at AC in hot operating state per pole</li> </ul>	5.7 W
without load current share typical	17.2 W
insulation voltage	
<ul> <li>of main circuit with degree of pollution 3 rated value</li> </ul>	690 V
<ul> <li>of auxiliary circuit with degree of pollution 3 rated value</li> </ul>	690 V
surge voltage resistance	
<ul> <li>of main circuit rated value</li> </ul>	6 kV
of auxiliary circuit rated value	6 kV
maximum permissible voltage for protective separation between coil and main contacts according to EN 60947-1	400 V
shock resistance at rectangular impulse	
• at AC	11.8g / 5 ms, 7.4g / 10 ms
shock resistance with sine pulse	
• at AC	18.5g / 5 ms, 11.6g / 10 ms
mechanical service life (operating cycles)	
<ul> <li>of contactor typical</li> </ul>	10 000 000
<ul> <li>of the contactor with added electronically optimized auxiliary switch block typical</li> </ul>	5 000 000
<ul> <li>of the contactor with added auxiliary switch block typical</li> </ul>	10 000 000
reference code according to IEC 81346-2	Q
Substance Prohibitance (Date)	10/01/2014
Ambient conditions	
installation altitude at height above sea level maximum	2 000 m
ambient temperature	
<ul> <li>during operation</li> </ul>	-25 +60 °C
during storage	-55 +80 °C
relative humidity minimum	10 %
relative humidity at 55 °C according to IEC 60068-2-30 maximum	95 %
Main circuit	
number of poles for main current circuit	3

3
690 V
690 V
90 A
90 A
80 A
80 A
80 A
58 A
80 A
80 A
58 A
55 A
79.2 A
66.4 A
70 A
70 A
70 A
58 A
46.7 A
46.7 A
46.7 A
46.7 A
35 mm²
30 A
24 A
55 A
23 A
4.5 A
4.5 A 1 A
1 A
1 A 0.4 A
1 A 0.4 A
1 A 0.4 A 0.25 A
1 A 0.4 A 0.25 A 55 A 45 A
1 A 0.4 A 0.25 A 55 A 45 A
1 A 0.4 A 0.25 A 55 A 45 A 45 A 5 A
1 A 0.4 A 0.25 A  55 A 45 A 45 A 5 A 1 A
1 A 0.4 A 0.25 A 55 A 45 A 45 A 5 A
1 A 0.4 A 0.25 A  55 A 45 A 45 A 5 A 1 A 0.8 A
1 A 0.4 A 0.25 A  55 A 45 A 45 A 5 A 1 A 0.8 A
1 A 0.4 A 0.25 A  55 A 45 A 45 A 5 A 1 A 0.8 A
1 A 0.4 A 0.25 A  55 A 45 A 45 A 1 A 0.8 A
1 A 0.4 A 0.25 A  55 A 45 A 5 A 1 A 0.8 A  55 A 55 A 55 A 55 A
1 A 0.4 A 0.25 A  55 A 45 A 45 A 5 A 1 A 0.8 A

at 24 V rated value	25 A
— at 24 V rated value	35 A
— at 60 V rated value	6 A
— at 220 V rated value	1A
— at 440 V rated value	0.1 A
— at 600 V rated value	0.06 A
with 2 current paths in series at DC-3 at DC-5	
— at 24 V rated value	55 A
— at 60 V rated value	45 A
— at 110 V rated value	25 A
— at 220 V rated value	5 A
— at 440 V rated value	0.27 A
— at 600 V rated value	0.16 A
<ul> <li>with 3 current paths in series at DC-3 at DC-5</li> </ul>	
— at 24 V rated value	55 A
— at 60 V rated value	55 A
— at 110 V rated value	55 A
— at 220 V rated value	25 A
— at 440 V rated value	0.6 A
— at 600 V rated value	0.35 A
operating power	
• at AC-2 at 400 V rated value	37 kW
• at AC-3	
— at 230 V rated value	22 kW
— at 400 V rated value	37 kW
— at 500 V rated value	37 kW
— at 690 V rated value	45 kW
• at AC-3e	
— at 230 V rated value	22 kW
— at 400 V rated value	37 kW
— at 500 V rated value	37 kW
— at 690 V rated value	45 kW
operating power for approx. 200000 operating cycles at AC-	
4	
<ul> <li>at 400 V rated value</li> </ul>	15.8 kW
at 690 V rated value	21.8 kW
operating apparent power at AC-6a	
<ul> <li>up to 230 V for current peak value n=20 rated value</li> </ul>	27.8 kVA
<ul> <li>up to 400 V for current peak value n=20 rated value</li> </ul>	48.4 kVA
<ul> <li>up to 500 V for current peak value n=20 rated value</li> </ul>	60.6 kVA
<ul> <li>up to 690 V for current peak value n=20 rated value</li> </ul>	69.3 kVA
operating apparent power at AC-6a	
operating apparent power at AC-6a  • up to 230 V for current peak value n=30 rated value	18.6 kVA
	18.6 kVA 32.3 kVA
• up to 230 V for current peak value n=30 rated value	
<ul> <li>up to 230 V for current peak value n=30 rated value</li> <li>up to 400 V for current peak value n=30 rated value</li> </ul>	32.3 kVA
<ul> <li>up to 230 V for current peak value n=30 rated value</li> <li>up to 400 V for current peak value n=30 rated value</li> <li>up to 500 V for current peak value n=30 rated value</li> </ul>	32.3 kVA 40.4 kVA
<ul> <li>up to 230 V for current peak value n=30 rated value</li> <li>up to 400 V for current peak value n=30 rated value</li> <li>up to 500 V for current peak value n=30 rated value</li> <li>up to 690 V for current peak value n=30 rated value</li> </ul>	32.3 kVA 40.4 kVA
up to 230 V for current peak value n=30 rated value up to 400 V for current peak value n=30 rated value up to 500 V for current peak value n=30 rated value up to 690 V for current peak value n=30 rated value short-time withstand current in cold operating state up to	32.3 kVA 40.4 kVA
<ul> <li>up to 230 V for current peak value n=30 rated value</li> <li>up to 400 V for current peak value n=30 rated value</li> <li>up to 500 V for current peak value n=30 rated value</li> <li>up to 690 V for current peak value n=30 rated value</li> <li>short-time withstand current in cold operating state up to 40 °C</li> </ul>	32.3 kVA 40.4 kVA 55.8 kVA
up to 230 V for current peak value n=30 rated value up to 400 V for current peak value n=30 rated value up to 500 V for current peak value n=30 rated value up to 690 V for current peak value n=30 rated value short-time withstand current in cold operating state up to 40 °C  Ilmited to 1 s switching at zero current maximum	32.3 kVA 40.4 kVA 55.8 kVA  1 298 A; Use minimum cross-section acc. to AC-1 rated value
up to 230 V for current peak value n=30 rated value up to 400 V for current peak value n=30 rated value up to 500 V for current peak value n=30 rated value up to 690 V for current peak value n=30 rated value short-time withstand current in cold operating state up to 40 °C  limited to 1 s switching at zero current maximum limited to 5 s switching at zero current maximum	32.3 kVA 40.4 kVA 55.8 kVA  1 298 A; Use minimum cross-section acc. to AC-1 rated value 898 A; Use minimum cross-section acc. to AC-1 rated value
up to 230 V for current peak value n=30 rated value up to 400 V for current peak value n=30 rated value up to 500 V for current peak value n=30 rated value up to 690 V for current peak value n=30 rated value short-time withstand current in cold operating state up to 40 °C  Ilimited to 1 s switching at zero current maximum Ilimited to 10 s switching at zero current maximum	32.3 kVA 40.4 kVA 55.8 kVA  1 298 A; Use minimum cross-section acc. to AC-1 rated value 898 A; Use minimum cross-section acc. to AC-1 rated value 640 A; Use minimum cross-section acc. to AC-1 rated value
up to 230 V for current peak value n=30 rated value up to 400 V for current peak value n=30 rated value up to 500 V for current peak value n=30 rated value up to 690 V for current peak value n=30 rated value short-time withstand current in cold operating state up to 40 °C  limited to 1 s switching at zero current maximum limited to 5 s switching at zero current maximum limited to 10 s switching at zero current maximum limited to 30 s switching at zero current maximum	32.3 kVA 40.4 kVA 55.8 kVA  1 298 A; Use minimum cross-section acc. to AC-1 rated value 898 A; Use minimum cross-section acc. to AC-1 rated value 640 A; Use minimum cross-section acc. to AC-1 rated value 414 A; Use minimum cross-section acc. to AC-1 rated value
up to 230 V for current peak value n=30 rated value up to 400 V for current peak value n=30 rated value up to 500 V for current peak value n=30 rated value up to 690 V for current peak value n=30 rated value short-time withstand current in cold operating state up to 40 °C  Ilimited to 1 s switching at zero current maximum Ilimited to 5 s switching at zero current maximum Ilimited to 10 s switching at zero current maximum Ilimited to 30 s switching at zero current maximum Ilimited to 60 s switching at zero current maximum	32.3 kVA 40.4 kVA 55.8 kVA  1 298 A; Use minimum cross-section acc. to AC-1 rated value 898 A; Use minimum cross-section acc. to AC-1 rated value 640 A; Use minimum cross-section acc. to AC-1 rated value 414 A; Use minimum cross-section acc. to AC-1 rated value
up to 230 V for current peak value n=30 rated value up to 400 V for current peak value n=30 rated value up to 500 V for current peak value n=30 rated value up to 690 V for current peak value n=30 rated value short-time withstand current in cold operating state up to 40 °C  limited to 1 s switching at zero current maximum limited to 5 s switching at zero current maximum limited to 10 s switching at zero current maximum limited to 30 s switching at zero current maximum limited to 60 s switching at zero current maximum limited to 60 s switching at zero current maximum	32.3 kVA 40.4 kVA 55.8 kVA  1 298 A; Use minimum cross-section acc. to AC-1 rated value 898 A; Use minimum cross-section acc. to AC-1 rated value 640 A; Use minimum cross-section acc. to AC-1 rated value 414 A; Use minimum cross-section acc. to AC-1 rated value 333 A; Use minimum cross-section acc. to AC-1 rated value
up to 230 V for current peak value n=30 rated value up to 400 V for current peak value n=30 rated value up to 500 V for current peak value n=30 rated value up to 690 V for current peak value n=30 rated value short-time withstand current in cold operating state up to 40 °C  Ilimited to 1 s switching at zero current maximum Ilimited to 10 s switching at zero current maximum Ilimited to 30 s switching at zero current maximum Ilimited to 60 s switching at zero current maximum Ilimited to 60 s switching at zero current maximum a limited to 60 s switching at zero current maximum  no-load switching frequency at AC	32.3 kVA 40.4 kVA 55.8 kVA  1 298 A; Use minimum cross-section acc. to AC-1 rated value 898 A; Use minimum cross-section acc. to AC-1 rated value 640 A; Use minimum cross-section acc. to AC-1 rated value 414 A; Use minimum cross-section acc. to AC-1 rated value 333 A; Use minimum cross-section acc. to AC-1 rated value
up to 230 V for current peak value n=30 rated value up to 400 V for current peak value n=30 rated value up to 500 V for current peak value n=30 rated value up to 690 V for current peak value n=30 rated value short-time withstand current in cold operating state up to 40 °C  Ilimited to 1 s switching at zero current maximum Ilimited to 10 s switching at zero current maximum Ilimited to 30 s switching at zero current maximum Ilimited to 60 s switching at zero current maximum a limited to 60 s switching at zero current maximum no-load switching frequency at AC operating frequency	32.3 kVA 40.4 kVA 55.8 kVA  1 298 A; Use minimum cross-section acc. to AC-1 rated value 898 A; Use minimum cross-section acc. to AC-1 rated value 640 A; Use minimum cross-section acc. to AC-1 rated value 414 A; Use minimum cross-section acc. to AC-1 rated value 333 A; Use minimum cross-section acc. to AC-1 rated value 5 000 1/h
up to 230 V for current peak value n=30 rated value up to 400 V for current peak value n=30 rated value up to 500 V for current peak value n=30 rated value up to 690 V for current peak value n=30 rated value short-time withstand current in cold operating state up to 40 °C  Ilimited to 1 s switching at zero current maximum Ilimited to 5 s switching at zero current maximum Ilimited to 10 s switching at zero current maximum Ilimited to 30 s switching at zero current maximum Ilimited to 60 s switching at zero current maximum a limited to 60 s switching at zero current maximum no-load switching frequency at AC operating frequency at AC-1 maximum	32.3 kVA 40.4 kVA 55.8 kVA  1 298 A; Use minimum cross-section acc. to AC-1 rated value 898 A; Use minimum cross-section acc. to AC-1 rated value 640 A; Use minimum cross-section acc. to AC-1 rated value 414 A; Use minimum cross-section acc. to AC-1 rated value 333 A; Use minimum cross-section acc. to AC-1 rated value 5 000 1/h
up to 230 V for current peak value n=30 rated value up to 400 V for current peak value n=30 rated value up to 500 V for current peak value n=30 rated value up to 690 V for current peak value n=30 rated value up to 690 V for current peak value n=30 rated value short-time withstand current in cold operating state up to 40 °C  Ilimited to 1 s switching at zero current maximum Ilimited to 5 s switching at zero current maximum Ilimited to 10 s switching at zero current maximum Ilimited to 30 s switching at zero current maximum Ilimited to 60 s switching at zero current maximum ro-load switching frequency at AC operating frequency at AC-1 maximum at AC-2 maximum	32.3 kVA 40.4 kVA 55.8 kVA  1 298 A; Use minimum cross-section acc. to AC-1 rated value 898 A; Use minimum cross-section acc. to AC-1 rated value 640 A; Use minimum cross-section acc. to AC-1 rated value 414 A; Use minimum cross-section acc. to AC-1 rated value 333 A; Use minimum cross-section acc. to AC-1 rated value 5 000 1/h 700 1/h 350 1/h
up to 230 V for current peak value n=30 rated value up to 400 V for current peak value n=30 rated value up to 500 V for current peak value n=30 rated value up to 690 V for current peak value n=30 rated value short-time withstand current in cold operating state up to 40 °C  Ilimited to 1 s switching at zero current maximum Ilimited to 5 s switching at zero current maximum Ilimited to 10 s switching at zero current maximum Ilimited to 30 s switching at zero current maximum Ilimited to 60 s switching at zero current maximum ro-load switching frequency at AC  operating frequency at AC-1 maximum at AC-2 maximum at AC-3 maximum	32.3 kVA 40.4 kVA 55.8 kVA  1 298 A; Use minimum cross-section acc. to AC-1 rated value 898 A; Use minimum cross-section acc. to AC-1 rated value 640 A; Use minimum cross-section acc. to AC-1 rated value 414 A; Use minimum cross-section acc. to AC-1 rated value 333 A; Use minimum cross-section acc. to AC-1 rated value 5 000 1/h  700 1/h 350 1/h 500 1/h
up to 230 V for current peak value n=30 rated value up to 400 V for current peak value n=30 rated value up to 500 V for current peak value n=30 rated value up to 690 V for current peak value n=30 rated value short-time withstand current in cold operating state up to 40 °C  Ilimited to 1 s switching at zero current maximum Ilimited to 10 s switching at zero current maximum Ilimited to 30 s switching at zero current maximum Ilimited to 60 s switching at zero current maximum Ilimited to 60 s switching at zero current maximum  no-load switching frequency at AC  operating frequency at AC-1 maximum at AC-3 maximum	32.3 kVA 40.4 kVA 55.8 kVA  1 298 A; Use minimum cross-section acc. to AC-1 rated value 898 A; Use minimum cross-section acc. to AC-1 rated value 640 A; Use minimum cross-section acc. to AC-1 rated value 414 A; Use minimum cross-section acc. to AC-1 rated value 333 A; Use minimum cross-section acc. to AC-1 rated value 5 000 1/h  700 1/h 350 1/h 500 1/h

type of voltage of the control supply voltage	AC
control supply voltage at AC	
• at 50 Hz rated value	208 V
at 60 Hz rated value	208 V
operating range factor control supply voltage rated value of magnet coil at AC	
• at 50 Hz	0.8 1.1
• at 60 Hz	0.85 1.1
apparent pick-up power of magnet coil at AC	
• at 50 Hz	210 VA
• at 60 Hz	188 VA
inductive power factor with closing power of the coil	
• at 50 Hz	0.69
• at 60 Hz	0.65
apparent holding power of magnet coil at AC	
● at 50 Hz	17.2 VA
• at 60 Hz	16.5 VA
inductive power factor with the holding power of the coil	
● at 50 Hz	0.36
• at 60 Hz	0.39
closing delay	
• at AC	10 80 ms
opening delay	
• at AC	10 18 ms
arcing time	10 20 ms
control version of the switch operating mechanism	Standard A1 - A2
Auxiliary circuit	
number of NC contacts for auxiliary contacts instantaneous contact	1
number of NO contacts for auxiliary contacts instantaneous contact	1
Contact	
operational current at AC-12 maximum	10 A
	10 A
operational current at AC-12 maximum	10 A
operational current at AC-12 maximum operational current at AC-15	
operational current at AC-12 maximum  operational current at AC-15  • at 230 V rated value  • at 400 V rated value  • at 500 V rated value	10 A
operational current at AC-12 maximum operational current at AC-15  • at 230 V rated value • at 400 V rated value	10 A 3 A
operational current at AC-12 maximum  operational current at AC-15  • at 230 V rated value  • at 400 V rated value  • at 500 V rated value	10 A 3 A 2 A
operational current at AC-12 maximum  operational current at AC-15  • at 230 V rated value  • at 400 V rated value  • at 500 V rated value  • at 690 V rated value	10 A 3 A 2 A
operational current at AC-12 maximum  operational current at AC-15  • at 230 V rated value • at 400 V rated value • at 500 V rated value • at 690 V rated value  operational current at DC-12 • at 24 V rated value • at 48 V rated value	10 A 3 A 2 A 1 A
operational current at AC-12 maximum  operational current at AC-15  • at 230 V rated value  • at 400 V rated value  • at 500 V rated value  • at 690 V rated value  operational current at DC-12  • at 24 V rated value	10 A 3 A 2 A 1 A  10 A 6 A 6 A
operational current at AC-12 maximum  operational current at AC-15  • at 230 V rated value • at 400 V rated value • at 500 V rated value • at 690 V rated value  operational current at DC-12  • at 24 V rated value • at 48 V rated value • at 60 V rated value • at 110 V rated value	10 A 3 A 2 A 1 A  10 A 6 A 6 A 6 A 3 A
operational current at AC-12 maximum  operational current at AC-15  • at 230 V rated value • at 400 V rated value • at 500 V rated value • at 690 V rated value  operational current at DC-12 • at 24 V rated value • at 48 V rated value • at 60 V rated value • at 110 V rated value • at 125 V rated value	10 A 3 A 2 A 1 A  10 A 6 A 6 A 3 A 2 A
operational current at AC-12 maximum  operational current at AC-15  • at 230 V rated value • at 400 V rated value • at 500 V rated value • at 690 V rated value  operational current at DC-12 • at 24 V rated value • at 48 V rated value • at 60 V rated value • at 110 V rated value • at 125 V rated value • at 220 V rated value	10 A 3 A 2 A 1 A  10 A 6 A 6 A 3 A 2 A 1 A
operational current at AC-12 maximum  operational current at AC-15  • at 230 V rated value • at 400 V rated value • at 500 V rated value • at 690 V rated value  operational current at DC-12  • at 24 V rated value • at 48 V rated value • at 60 V rated value • at 110 V rated value • at 125 V rated value • at 220 V rated value • at 600 V rated value • at 600 V rated value	10 A 3 A 2 A 1 A  10 A 6 A 6 A 3 A 2 A
operational current at AC-12 maximum  operational current at AC-15  • at 230 V rated value • at 400 V rated value • at 500 V rated value • at 690 V rated value  operational current at DC-12  • at 24 V rated value • at 48 V rated value • at 60 V rated value • at 110 V rated value • at 125 V rated value • at 220 V rated value • at 600 V rated value	10 A 3 A 2 A 1 A  10 A 6 A 6 A 3 A 2 A 1 A 0.15 A
operational current at AC-12 maximum  operational current at AC-15  • at 230 V rated value • at 400 V rated value • at 500 V rated value • at 690 V rated value  operational current at DC-12  • at 24 V rated value • at 48 V rated value • at 60 V rated value • at 110 V rated value • at 125 V rated value • at 220 V rated value • at 600 V rated value • at 600 V rated value • at 600 V rated value • at 220 V rated value • at 600 V rated value • at 24 V rated value	10 A 3 A 2 A 1 A  10 A 6 A 6 A 6 A 2 A 1 A 0.15 A
operational current at AC-12 maximum  operational current at AC-15  • at 230 V rated value • at 400 V rated value • at 500 V rated value • at 690 V rated value  operational current at DC-12 • at 24 V rated value • at 48 V rated value • at 110 V rated value • at 125 V rated value • at 220 V rated value • at 600 V rated value • at 220 V rated value • at 24 V rated value • at 25 V rated value • at 27 V rated value • at 28 V rated value • at 600 V rated value • at 600 V rated value • at 600 V rated value • at 24 V rated value  operational current at DC-13 • at 24 V rated value • at 48 V rated value	10 A 3 A 2 A 1 A  10 A 6 A 6 A 3 A 2 A 1 A  10 A 2 A 1 A 0.15 A
operational current at AC-12 maximum  operational current at AC-15  • at 230 V rated value • at 400 V rated value • at 500 V rated value • at 690 V rated value  operational current at DC-12 • at 24 V rated value • at 48 V rated value • at 110 V rated value • at 125 V rated value • at 125 V rated value • at 220 V rated value • at 600 V rated value • at 48 V rated value • at 600 V rated value	10 A 3 A 2 A 1 A  10 A 6 A 6 A 3 A 2 A 1 A  10 A 2 A 1 A 0.15 A
operational current at AC-12 maximum  operational current at AC-15  • at 230 V rated value • at 400 V rated value • at 500 V rated value • at 690 V rated value  operational current at DC-12 • at 24 V rated value • at 48 V rated value • at 60 V rated value • at 110 V rated value • at 125 V rated value • at 220 V rated value • at 600 V rated value	10 A 3 A 2 A 1 A  10 A 6 A 6 A 3 A 2 A 1 A 0.15 A
operational current at AC-12 maximum  operational current at AC-15  • at 230 V rated value • at 400 V rated value • at 500 V rated value • at 690 V rated value  operational current at DC-12  • at 24 V rated value • at 48 V rated value • at 110 V rated value • at 125 V rated value • at 220 V rated value • at 220 V rated value • at 600 V rated value • at 110 V rated value	10 A 3 A 2 A 1 A  10 A 6 A 6 A 3 A 2 A 1 A 0.15 A
operational current at AC-12 maximum  operational current at AC-15  • at 230 V rated value • at 400 V rated value • at 690 V rated value • at 690 V rated value  operational current at DC-12  • at 24 V rated value • at 48 V rated value • at 110 V rated value • at 125 V rated value • at 220 V rated value • at 600 V rated value • at 125 V rated value	10 A 3 A 2 A 1 A  10 A 6 A 6 A 6 A 3 A 2 A 1 A 0.15 A  10 A 2 A 2 A 1 A 0.9 A 0.3 A
operational current at AC-12 maximum  operational current at AC-15  • at 230 V rated value • at 400 V rated value • at 690 V rated value  operational current at DC-12  • at 24 V rated value • at 48 V rated value • at 110 V rated value • at 125 V rated value • at 220 V rated value • at 600 V rated value • at 600 V rated value • at 125 V rated value • at 125 V rated value • at 600 V rated value • at 600 V rated value • at 125 V rated value • at 24 V rated value • at 150 V rated value • at 24 V rated value • at 25 V rated value • at 25 V rated value • at 26 V rated value • at 27 V rated value • at 28 V rated value • at 19 V rated value • at 10 V rated value • at 10 V rated value • at 125 V rated value • at 220 V rated value • at 220 V rated value	10 A 3 A 2 A 1 A  10 A 6 A 6 A 3 A 2 A 1 A  10 A 2 A 1 A 0.15 A  10 A 2 A 2 A 1 A 0.9 A 0.3 A 0.1 A
operational current at AC-12 maximum  operational current at AC-15  • at 230 V rated value • at 400 V rated value • at 690 V rated value • at 690 V rated value  operational current at DC-12 • at 24 V rated value • at 48 V rated value • at 60 V rated value • at 110 V rated value • at 125 V rated value • at 220 V rated value • at 600 V rated value • at 600 V rated value • at 600 V rated value • at 125 V rated value • at 24 V rated value • at 25 V rated value • at 25 V rated value • at 25 V rated value • at 26 V rated value • at 27 V rated value • at 28 V rated value • at 29 V rated value • at 60 V rated value • at 600 V rated value	10 A 3 A 2 A 1 A  10 A 6 A 6 A 6 A 3 A 2 A 1 A 0.15 A  10 A 2 A 2 A 1 A 0.9 A 0.3 A
operational current at AC-12 maximum  operational current at AC-15  • at 230 V rated value • at 400 V rated value • at 500 V rated value • at 690 V rated value  operational current at DC-12 • at 24 V rated value • at 48 V rated value • at 60 V rated value • at 110 V rated value • at 125 V rated value • at 220 V rated value • at 600 V rated value • at 600 V rated value • at 600 V rated value • at 24 V rated value • at 25 V rated value • at 20 V rated value • at 60 V rated value • at 600 V rated value	10 A 3 A 2 A 1 A  10 A 6 A 6 A 3 A 2 A 1 A  0.15 A  10 A 2 A 2 A 1 A 0.9 A 0.3 A 0.1 A
operational current at AC-12 maximum  operational current at AC-15  • at 230 V rated value • at 400 V rated value • at 690 V rated value • at 690 V rated value  operational current at DC-12  • at 24 V rated value • at 60 V rated value • at 110 V rated value • at 125 V rated value • at 220 V rated value • at 600 V rated value • at 600 V rated value • at 600 V rated value • at 125 V rated value • at 220 V rated value • at 24 V rated value • at 25 V rated value • at 24 V rated value • at 25 V rated value • at 26 V rated value • at 27 V rated value • at 28 V rated value • at 100 V rated value • at 100 V rated value • at 110 V rated value • at 125 V rated value	10 A 3 A 2 A 1 A  10 A 6 A 6 A 3 A 2 A 1 A 0.15 A  10 A 2 A 2 A 1 A 0.9 A 0.3 A 0.1 A 1 faulty switching per 100 million (17 V, 1 mA)
operational current at AC-12 maximum  operational current at AC-15  • at 230 V rated value • at 400 V rated value • at 500 V rated value • at 690 V rated value  operational current at DC-12 • at 24 V rated value • at 48 V rated value • at 60 V rated value • at 110 V rated value • at 125 V rated value • at 220 V rated value • at 600 V rated value • at 600 V rated value • at 600 V rated value • at 24 V rated value • at 25 V rated value • at 25 V rated value • at 26 V rated value • at 27 V rated value • at 28 V rated value • at 29 V rated value • at 30 V rated value • at 48 V rated value • at 60 V rated value • at 60 V rated value • at 10 V rated value • at 10 V rated value • at 100 V rated value	10 A 3 A 2 A 1 A  10 A 6 A 6 A 3 A 2 A 1 A 0.15 A  10 A 2 A 2 A 1 A 0.9 A 0.3 A 0.1 A 1 faulty switching per 100 million (17 V, 1 mA)
operational current at AC-12 maximum  operational current at AC-15  • at 230 V rated value • at 400 V rated value • at 500 V rated value • at 690 V rated value  operational current at DC-12  • at 24 V rated value • at 48 V rated value • at 110 V rated value • at 125 V rated value • at 220 V rated value • at 600 V rated value • at 600 V rated value • at 600 V rated value • at 220 V rated value • at 220 V rated value • at 24 V rated value • at 25 V rated value • at 25 V rated value • at 26 V rated value • at 27 V rated value • at 28 V rated value • at 48 V rated value • at 10 V rated value • at 10 V rated value • at 125 V rated value • at 120 V rated value	10 A 3 A 2 A 1 A  10 A 6 A 6 A 3 A 2 A 1 A 0.15 A  10 A 2 A 2 A 1 A 0.9 A 0.3 A 0.1 A 1 faulty switching per 100 million (17 V, 1 mA)
operational current at AC-15  • at 230 V rated value • at 400 V rated value • at 500 V rated value • at 690 V rated value  • at 24 V rated value • at 48 V rated value • at 110 V rated value • at 125 V rated value • at 600 V rated value • at 220 V rated value • at 24 V rated value • at 125 V rated value • at 125 V rated value • at 220 V rated value • at 600 V rated value • at 600 V rated value • at 220 V rated value • at 24 V rated value • at 25 V rated value • at 260 V rated value • at 27 V rated value • at 28 V rated value • at 48 V rated value • at 48 V rated value • at 600 V rated value • at 100 V rated value • at 110 V rated value • at 125 V rated value • at 125 V rated value • at 126 V rated value • at 127 V rated value • at 128 V rated value • at 280 V rated value • at 600 V rated value • at 600 V rated value contact reliability of auxiliary contacts  UL/CSA ratings  full-load current (FLA) for 3-phase AC motor • at 480 V rated value • at 600 V rated value	10 A 3 A 2 A 1 A  10 A 6 A 6 A 3 A 2 A 1 A 0.15 A  10 A 2 A 2 A 2 A 1 A 0.9 A 0.3 A 0.1 A 1 faulty switching per 100 million (17 V, 1 mA)
operational current at AC-12 maximum  operational current at AC-15  • at 230 V rated value • at 400 V rated value • at 500 V rated value • at 690 V rated value  operational current at DC-12  • at 24 V rated value • at 48 V rated value • at 110 V rated value • at 125 V rated value • at 220 V rated value • at 600 V rated value • at 600 V rated value • at 600 V rated value • at 220 V rated value • at 220 V rated value • at 24 V rated value • at 25 V rated value • at 25 V rated value • at 26 V rated value • at 27 V rated value • at 28 V rated value • at 48 V rated value • at 10 V rated value • at 10 V rated value • at 125 V rated value • at 120 V rated value	10 A 3 A 2 A 1 A  10 A 6 A 6 A 3 A 2 A 1 A 0.15 A  10 A 2 A 2 A 1 A 0.9 A 0.3 A 0.1 A 1 faulty switching per 100 million (17 V, 1 mA)

— at 230 V rated value	15 hp
• for 3-phase AC motor	
— at 200/208 V rated value	20 hp
— at 220/230 V rated value	25 hp
— at 460/480 V rated value	50 hp
— at 575/600 V rated value	60 hp
contact rating of auxiliary contacts according to UL	A600 / P600
Short-circuit protection	
design of the fuse link	
<ul> <li>for short-circuit protection of the main circuit</li> </ul>	
<ul><li>— with type of coordination 1 required</li></ul>	gG: 250 A (690 V, 100 kA), aM: 160 A (690 V, 100 kA), BS88: 200 A (415 V, 80 kA)
<ul> <li>— with type of assignment 2 required</li> </ul>	gG: 160A (690V,100kA), aM: 80A (690V,100kA), BS88: 125A (415V,80kA)
<ul> <li>for short-circuit protection of the auxiliary switch required</li> </ul>	gG: 10 A (500 V, 1 kA)
Installation/ mounting/ dimensions	
mounting position	+/-180° rotation possible on vertical mounting surface; can be tilted forward and backward by +/- 22.5° on vertical mounting surface
fastening method	screw and snap-on mounting onto 35 mm DIN rail according to DIN EN 60715
side-by-side mounting	Yes
height	114 mm
width	55 mm
depth	130 mm
required spacing	
with side-by-side mounting	
— forwards	10 mm
— upwards	10 mm
— downwards	10 mm
— at the side	0 mm
for grounded parts	O THILL
— forwards	10 mm
	10 mm
— upwards	6 mm
— at the side — downwards	
	10 mm
• for live parts	10 mm
— forwards	
— upwards	10 mm
— downwards	10 mm
— at the side	6 mm
Connections/ Terminals	
type of electrical connection	
for main current circuit	screw-type terminals
<ul> <li>for auxiliary and control circuit</li> </ul>	spring-loaded terminals
<ul> <li>at contactor for auxiliary contacts</li> </ul>	Spring-type terminals
of magnet coil	Spring-type terminals
type of connectable conductor cross-sections for main contacts	
solid or stranded	2x (1 35 mm²), 1x (1 50 mm²)
finely stranded with core end processing	2x (1 25 mm²), 1x (1 35 mm²)
connectable conductor cross-section for main contacts	
finely stranded with core end processing	1 35 mm²
connectable conductor cross-section for auxiliary contacts	
solid or stranded	0.5 2.5 mm²
<ul> <li>finely stranded with core end processing</li> </ul>	0.5 1.5 mm²
<ul> <li>finely stranded without core end processing</li> </ul>	0.5 2.5 mm²
type of connectable conductor cross-sections	
for auxiliary contacts	
— solid or stranded	2x (0.5 2.5 mm²)
<ul> <li>finely stranded with core end processing</li> </ul>	2x (0.5 1.5 mm²)
finely stranded without core end processing	2x (0.5 2.5 mm²)
for AWG cables for auxiliary contacts	2x (20 14)
AWG number as coded connectable conductor cross	
section	

for mode controls	40 4
• for main contacts	18 1
<ul> <li>for auxiliary contacts</li> </ul>	20 14
Safety related data	
product function	
<ul> <li>mirror contact according to IEC 60947-4-1</li> </ul>	Yes
<ul> <li>positively driven operation according to IEC 60947-5-1</li> </ul>	No
B10 value with high demand rate according to SN 31920	1 000 000
proportion of dangerous failures	
<ul> <li>with low demand rate according to SN 31920</li> </ul>	40 %
<ul> <li>with high demand rate according to SN 31920</li> </ul>	73 %
failure rate [FIT] with low demand rate according to SN 31920	100 FIT
T1 value for proof test interval or service life according to IEC 61508	20 a
protection class IP on the front according to IEC 60529	IP20
touch protection on the front according to IEC 60529	finger-safe, for vertical contact from the front
suitability for use	
<ul> <li>safety-related switching OFF</li> </ul>	Yes
Certificates/ approvals	

**(1)** 

**General Product Approval** 

Confirmation





<u>KC</u>



Functional

EMC Safety/Safety of Machinery Declaration of Conformity Test Certificates



Type Examination Certificate





Type Test Certificates/Test Report

Special Test Certificate

## Marine / Shipping













Marine / Shipping other Railway Dangerous Good Environment



Confirmation

Confirmation

Vibration and Shock

Transport Information

Environmental Confirmations

## Further information

Siemens has decided to exit the Russian market (see here).

https://press.siemens.com/global/en/pressrelease/siemens-wind-down-russian-business

Siemens is working on the renewal of the current EAC certificates.  $\label{eq:continuous}$ 

Please contact your local Siemens office on the status of validity of the EAC certification if you intend to import or offer to supply these products to an EAC relevant market (other than the sanctioned EAEU member states Russia or Belarus).

Information on the packaging

https://support.industry.siemens.com/cs/ww/en/view/109813875

Information- and Downloadcenter (Catalogs, Brochures,...)

https://www.siemens.com/ic10

Industry Mall (Online ordering system)

https://mall.industry.siemens.com/mall/en/en/Catalog/product?mlfb=3RT2038-3AM20

Cax online generator

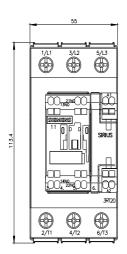
http://support.automation.siemens.com/WW/CAXorder/default.aspx?lang=en&mlfb=3RT2038-3AM20

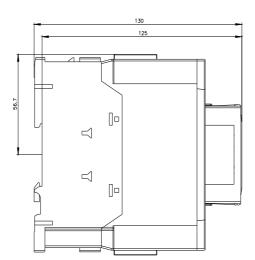
Service&Support (Manuals, Certificates, Characteristics, FAQs,...) https://support.industry.siemens.com/cs/ww/en/ps/3RT2038-3AM20

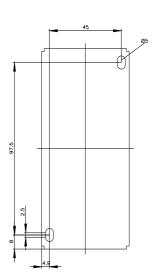
Image database (product images, 2D dimension drawings, 3D models, device circuit diagrams, EPLAN macros,

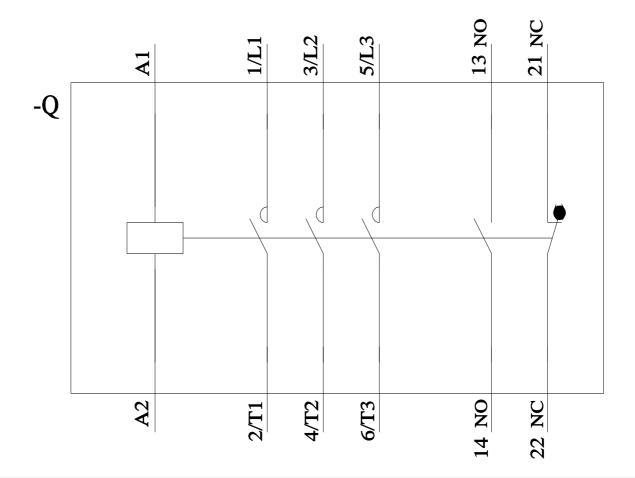
Characteristic: Tripping characteristics, I²t, Let-through current https://support.industry.siemens.com/cs/ww/en/ps/3RT20

Further characteristics (e.g. electrical endurance, switching frequency)
<a href="http://www.automation.siemens.com/bilddb/index.aspx?view=Search&mlfb=3RT2038-3AM20&objecttype=14&gridview=view1">http://www.automation.siemens.com/bilddb/index.aspx?view=Search&mlfb=3RT2038-3AM20&objecttype=14&gridview=view1</a>









last modified: 2/10/2023 🖸