3RA2325-8XB30-1AP6

Data sheet



reversing contactor assembly, AC-3e/AC-3, 17 A, 7.5 kW / 400 V, 3-pole, 220 V AC, 50 Hz / 240 V, 60 Hz, screw terminal, electrical and mechanical interlock, auxiliary contacts: 2 x 1 NO

product brand name	SIRIUS
product designation	Reversing contactor assembly
product type designation	3RA23
manufacturer's article number	
 1 of the supplied contactor 	3RT2025-1AP60
 2 of the supplied contactor 	3RT2025-1AP60
 of the supplied RH assembly kit 	3RA2923-2AA1
General technical data	
size of contactor	S0
product extension auxiliary switch	Yes
shock resistance at rectangular impulse	
• at AC	7,5g / 5 ms, 4,7g / 10 ms
• at DC	10g / 5 ms, 7,5g / 10 ms
shock resistance with sine pulse	
• at AC	11,8g / 5 ms, 7,4g / 10 ms
• at DC	15g / 5 ms, 10g / 10 ms
mechanical service life (operating cycles)	
of contactor typical	10 000 000
of the contactor with added auxiliary switch block typical	10 000 000
reference code according to IEC 81346-2	Q
Substance Prohibitance (Date)	10/01/2009
Ambient conditions	
installation altitude at height above sea level maximum	2 000 m
ambient temperature	
during operation	-25 +60 °C
during storage	-55 +80 °C
Main circuit	
number of poles for main current circuit	3
number of NO contacts for main contacts	3
number of NC contacts for main contacts	0
operating voltage	
 at AC-3 rated value maximum 	690 V
• at AC-3e rated value maximum	690 V
operational current	
• at AC-3	
— at 400 V rated value	17 A
— at 500 V rated value	17 A
	177
— at 690 V rated value	13 A
— at 690 V rated value◆ at AC-3e	

— at 500 V rated value	17 A
— at 690 V rated value	13 A
operating power	
• at AC-3	
— at 400 V rated value	7.5 kW
— at 500 V rated value	7.5 kW
— at 690 V rated value	11 kW
• at AC-3e	
— at 400 V rated value	7.5 kW
— at 690 V rated value	11 kW
at AC-4 at 400 V rated value	7.5 kW
operating frequency	
at AC-3 maximum	1 000 1/h
at AC-3e maximum	1 000 1/h
Control circuit/ Control	1 000 1/11
	AC
type of voltage of the control supply voltage	AC
control supply voltage 1 at AC	220 V
at 50 Hz rated value	220 V
at 60 Hz rated value	240 V
operating range factor control supply voltage rated value of magnet coil at AC	
• at 50 Hz	0.8 1.1
• at 60 Hz	0.8 1.1
apparent pick-up power of magnet coil at AC	V.O 1.1
at 50 Hz	65 VA
	00 VA
inductive power factor with closing power of the coil	0.02
• at 50 Hz	0.82
apparent holding power of magnet coil at AC	0.51/4
• at 50 Hz	8.5 VA
inductive power factor with the holding power of the coil	0.05
• at 50 Hz	0.25
Auxiliary circuit	
number of NO contacts for auxiliary contacts	
n n e e e	
• per direction of rotation	1
• instantaneous contact	2
instantaneous contact contact reliability of auxiliary contacts	
• instantaneous contact contact reliability of auxiliary contacts UL/CSA ratings	2
instantaneous contact contact reliability of auxiliary contacts	2
• instantaneous contact contact reliability of auxiliary contacts UL/CSA ratings	2
instantaneous contact contact reliability of auxiliary contacts UL/CSA ratings full-load current (FLA) for 3-phase AC motor	2 < 1 error per 100 million operating cycles
instantaneous contact contact reliability of auxiliary contacts UL/CSA ratings full-load current (FLA) for 3-phase AC motor at 480 V rated value	2 < 1 error per 100 million operating cycles 14 A
instantaneous contact contact reliability of auxiliary contacts UL/CSA ratings full-load current (FLA) for 3-phase AC motor at 480 V rated value at 600 V rated value	2 < 1 error per 100 million operating cycles 14 A
instantaneous contact contact reliability of auxiliary contacts UL/CSA ratings full-load current (FLA) for 3-phase AC motor at 480 V rated value at 600 V rated value yielded mechanical performance [hp] for 3-phase AC motor	2 < 1 error per 100 million operating cycles 14 A 17 A
instantaneous contact contact reliability of auxiliary contacts UL/CSA ratings full-load current (FLA) for 3-phase AC motor at 480 V rated value at 600 V rated value yielded mechanical performance [hp] for 3-phase AC motor at 220/230 V rated value	2 < 1 error per 100 million operating cycles 14 A 17 A 5 hp
instantaneous contact contact reliability of auxiliary contacts UL/CSA ratings full-load current (FLA) for 3-phase AC motor at 480 V rated value at 600 V rated value yielded mechanical performance [hp] for 3-phase AC motor at 220/230 V rated value at 460/480 V rated value	2 < 1 error per 100 million operating cycles 14 A 17 A 5 hp 10 hp
instantaneous contact contact reliability of auxiliary contacts UL/CSA ratings full-load current (FLA) for 3-phase AC motor at 480 V rated value at 600 V rated value yielded mechanical performance [hp] for 3-phase AC motor at 220/230 V rated value at 460/480 V rated value at 575/600 V rated value	2 < 1 error per 100 million operating cycles 14 A 17 A 5 hp 10 hp 15 hp
instantaneous contact contact reliability of auxiliary contacts UL/CSA ratings full-load current (FLA) for 3-phase AC motor at 480 V rated value at 600 V rated value yielded mechanical performance [hp] for 3-phase AC motor at 220/230 V rated value at 460/480 V rated value at 575/600 V rated value contact rating of auxiliary contacts according to UL	2 < 1 error per 100 million operating cycles 14 A 17 A 5 hp 10 hp 15 hp
instantaneous contact contact reliability of auxiliary contacts UL/CSA ratings full-load current (FLA) for 3-phase AC motor	2 < 1 error per 100 million operating cycles 14 A 17 A 5 hp 10 hp 15 hp
instantaneous contact contact reliability of auxiliary contacts UL/CSA ratings full-load current (FLA) for 3-phase AC motor at 480 V rated value at 600 V rated value yielded mechanical performance [hp] for 3-phase AC motor at 220/230 V rated value at 460/480 V rated value at 575/600 V rated value contact rating of auxiliary contacts according to UL Short-circuit protection design of the fuse link	2 < 1 error per 100 million operating cycles 14 A 17 A 5 hp 10 hp 15 hp
instantaneous contact contact reliability of auxiliary contacts UL/CSA ratings full-load current (FLA) for 3-phase AC motor at 480 V rated value at 600 V rated value yielded mechanical performance [hp] for 3-phase AC motor at 220/230 V rated value at 460/480 V rated value at 575/600 V rated value contact rating of auxiliary contacts according to UL Short-circuit protection design of the fuse link for short-circuit protection of the main circuit with type of coordination 1 required	2 <1 error per 100 million operating cycles 14 A 17 A 5 hp 10 hp 15 hp A600 / Q600 gG NH 3NA, DIAZED 5SB, NEOZED 5SE: 63 A
instantaneous contact contact reliability of auxiliary contacts UL/CSA ratings full-load current (FLA) for 3-phase AC motor at 480 V rated value at 600 V rated value yielded mechanical performance [hp] for 3-phase AC motor at 220/230 V rated value at 460/480 V rated value at 575/600 V rated value contact rating of auxiliary contacts according to UL Short-circuit protection design of the fuse link for short-circuit protection of the main circuit with type of coordination 1 required with type of assignment 2 required	2 <1 error per 100 million operating cycles 14 A 17 A 5 hp 10 hp 15 hp A600 / Q600 gG NH 3NA, DIAZED 5SB, NEOZED 5SE: 63 A gG NH 3NA, DIAZED 5SB, NEOZED 5SE: 25 A
instantaneous contact contact reliability of auxiliary contacts UL/CSA ratings full-load current (FLA) for 3-phase AC motor at 480 V rated value at 600 V rated value yielded mechanical performance [hp] for 3-phase AC motor at 220/230 V rated value at 460/480 V rated value at 575/600 V rated value contact rating of auxiliary contacts according to UL Short-circuit protection design of the fuse link for short-circuit protection of the main circuit with type of coordination 1 required with type of assignment 2 required for short-circuit protection of the auxiliary switch required	2 <1 error per 100 million operating cycles 14 A 17 A 5 hp 10 hp 15 hp A600 / Q600 gG NH 3NA, DIAZED 5SB, NEOZED 5SE: 63 A
instantaneous contact contact reliability of auxiliary contacts UL/CSA ratings full-load current (FLA) for 3-phase AC motor	2 <1 error per 100 million operating cycles 14 A 17 A 5 hp 10 hp 15 hp A600 / Q600 gG NH 3NA, DIAZED 5SB, NEOZED 5SE: 63 A gG NH 3NA, DIAZED 5SB, NEOZED 5SE: 25 A fuse gG: 10 A
instantaneous contact contact reliability of auxiliary contacts UL/CSA ratings full-load current (FLA) for 3-phase AC motor at 480 V rated value at 600 V rated value yielded mechanical performance [hp] for 3-phase AC motor at 220/230 V rated value at 460/480 V rated value at 575/600 V rated value contact rating of auxiliary contacts according to UL Short-circuit protection design of the fuse link for short-circuit protection of the main circuit with type of coordination 1 required with type of assignment 2 required for short-circuit protection of the auxiliary switch required	2 <1 error per 100 million operating cycles 14 A 17 A 5 hp 10 hp 15 hp A600 / Q600 gG NH 3NA, DIAZED 5SB, NEOZED 5SE: 63 A gG NH 3NA, DIAZED 5SB, NEOZED 5SE: 25 A
instantaneous contact contact reliability of auxiliary contacts UL/CSA ratings full-load current (FLA) for 3-phase AC motor	2 < 1 error per 100 million operating cycles 14 A 17 A 5 hp 10 hp 15 hp A600 / Q600 gG NH 3NA, DIAZED 5SB, NEOZED 5SE: 63 A gG NH 3NA, DIAZED 5SB, NEOZED 5SE: 25 A fuse gG: 10 A +/-180° rotation possible on vertical mounting surface; can be tilted forward and
instantaneous contact contact reliability of auxiliary contacts UL/CSA ratings full-load current (FLA) for 3-phase AC motor at 480 V rated value at 600 V rated value yielded mechanical performance [hp] for 3-phase AC motor at 220/230 V rated value at 460/480 V rated value at 575/600 V rated value contact rating of auxiliary contacts according to UL Short-circuit protection design of the fuse link for short-circuit protection of the main circuit with type of coordination 1 required with type of assignment 2 required for short-circuit protection of the auxiliary switch required for short-circuit protection of the auxiliary switch required Installation/ mounting/ dimensions mounting position	2 <1 error per 100 million operating cycles 14 A 17 A 5 hp 10 hp 15 hp A600 / Q600 gG NH 3NA, DIAZED 5SB, NEOZED 5SE: 63 A gG NH 3NA, DIAZED 5SB, NEOZED 5SE: 25 A fuse gG: 10 A +/-180° rotation possible on vertical mounting surface; can be tilted forward and backward by +/- 22.5° on vertical mounting surface
instantaneous contact contact reliability of auxiliary contacts UL/CSA ratings full-load current (FLA) for 3-phase AC motor at 480 V rated value at 600 V rated value yielded mechanical performance [hp] for 3-phase AC motor at 220/230 V rated value at 460/480 V rated value at 575/600 V rated value contact rating of auxiliary contacts according to UL Short-circuit protection design of the fuse link for short-circuit protection of the main circuit with type of coordination 1 required with type of assignment 2 required for short-circuit protection of the auxiliary switch required Installation/ mounting/ dimensions mounting position fastening method	2 < 1 error per 100 million operating cycles 14 A 17 A 5 hp 10 hp 15 hp A600 / Q600 gG NH 3NA, DIAZED 5SB, NEOZED 5SE: 63 A gG NH 3NA, DIAZED 5SB, NEOZED 5SE: 25 A fuse gG: 10 A +/-180° rotation possible on vertical mounting surface; can be tilted forward and backward by +/- 22.5° on vertical mounting surface screw and snap-on mounting onto 35 mm DIN rail
instantaneous contact contact reliability of auxiliary contacts UL/CSA ratings full-load current (FLA) for 3-phase AC motor at 480 V rated value at 600 V rated value yielded mechanical performance [hp] for 3-phase AC motor at 220/230 V rated value at 460/480 V rated value at 575/600 V rated value contact rating of auxiliary contacts according to UL Short-circuit protection design of the fuse link for short-circuit protection of the main circuit with type of assignment 2 required with type of assignment 2 required for short-circuit protection of the auxiliary switch required Installation/ mounting/ dimensions mounting position fastening method height width	2 < 1 error per 100 million operating cycles 14 A 17 A 5 hp 10 hp 15 hp A600 / Q600 gG NH 3NA, DIAZED 5SB, NEOZED 5SE: 63 A gG NH 3NA, DIAZED 5SB, NEOZED 5SE: 25 A fuse gG: 10 A +/-180° rotation possible on vertical mounting surface; can be tilted forward and backward by +/- 22.5° on vertical mounting surface screw and snap-on mounting onto 35 mm DIN rail 101 mm
instantaneous contact contact reliability of auxiliary contacts UL/CSA ratings full-load current (FLA) for 3-phase AC motor at 480 V rated value at 600 V rated value yielded mechanical performance [hp] for 3-phase AC motor at 220/230 V rated value at 460/480 V rated value at 575/600 V rated value contact rating of auxiliary contacts according to UL Short-circuit protection design of the fuse link for short-circuit protection of the main circuit with type of coordination 1 required with type of assignment 2 required for short-circuit protection of the auxiliary switch required Installation/ mounting/ dimensions mounting position fastening method height width depth	2 < 1 error per 100 million operating cycles 14 A 17 A 5 hp 10 hp 15 hp A600 / Q600 gG NH 3NA, DIAZED 5SB, NEOZED 5SE: 63 A gG NH 3NA, DIAZED 5SB, NEOZED 5SE: 25 A fuse gG: 10 A +/-180° rotation possible on vertical mounting surface; can be tilted forward and backward by +/- 22.5° on vertical mounting surface screw and snap-on mounting onto 35 mm DIN rail 101 mm 90 mm
instantaneous contact contact reliability of auxiliary contacts UL/CSA ratings full-load current (FLA) for 3-phase AC motor at 480 V rated value at 600 V rated value yielded mechanical performance [hp] for 3-phase AC motor at 220/230 V rated value at 460/480 V rated value at 575/600 V rated value contact rating of auxiliary contacts according to UL Short-circuit protection design of the fuse link for short-circuit protection of the main circuit with type of coordination 1 required with type of assignment 2 required for short-circuit protection of the auxiliary switch required Installation/ mounting/ dimensions mounting position fastening method height width depth required spacing	2 < 1 error per 100 million operating cycles 14 A 17 A 5 hp 10 hp 15 hp A600 / Q600 gG NH 3NA, DIAZED 5SB, NEOZED 5SE: 63 A gG NH 3NA, DIAZED 5SB, NEOZED 5SE: 25 A fuse gG: 10 A +/-180° rotation possible on vertical mounting surface; can be tilted forward and backward by +/- 22.5° on vertical mounting surface screw and snap-on mounting onto 35 mm DIN rail 101 mm 90 mm
instantaneous contact contact reliability of auxiliary contacts UL/CSA ratings full-load current (FLA) for 3-phase AC motor at 480 V rated value at 600 V rated value yielded mechanical performance [hp] for 3-phase AC motor at 220/230 V rated value at 460/480 V rated value at 575/600 V rated value contact rating of auxiliary contacts according to UL Short-circuit protection design of the fuse link for short-circuit protection of the main circuit with type of coordination 1 required with type of assignment 2 required for short-circuit protection of the auxiliary switch required Installation/ mounting/ dimensions mounting position fastening method height width depth	2 < 1 error per 100 million operating cycles 14 A 17 A 5 hp 10 hp 15 hp A600 / Q600 gG NH 3NA, DIAZED 5SB, NEOZED 5SE: 63 A gG NH 3NA, DIAZED 5SB, NEOZED 5SE: 25 A fuse gG: 10 A +/-180° rotation possible on vertical mounting surface; can be tilted forward and backward by +/- 22.5° on vertical mounting surface screw and snap-on mounting onto 35 mm DIN rail 101 mm 90 mm

— backwards	0 mm
— upwards	6 mm
— downwards	6 mm
— at the side	6 mm
 for grounded parts 	
— forwards	6 mm
— backwards	0 mm
— upwards	6 mm
— at the side	6 mm
— downwards	6 mm
• for live parts	
— forwards	6 mm
— backwards	0 mm
— upwards	6 mm
— downwards	6 mm
— at the side	6 mm
Connections/ Terminals	
type of electrical connection	
for main current circuit	screw-type terminals
 for auxiliary and control circuit 	screw-type terminals
at contactor for auxiliary contacts	Screw-type terminals
of magnet coil	Screw-type terminals
type of connectable conductor cross-sections for main contacts	·
• solid	2x (1 2.5 mm²), 2x (2.5 10 mm²)
solid or stranded	2x (1 2.5 mm²), 2x (2.5 10 mm²)
finely stranded with core end processing	2x (1 2.5 mm²), 2x (2.5 6 mm²), 1x 10 mm²
type of connectable conductor cross-sections	
for auxiliary contacts	
— solid or stranded	2x (0.5 1.5 mm²), 2x (0.75 2.5 mm²)
finely stranded with core end processing	2x (0.5 1.5 mm²), 2x (0.75 2.5 mm²)
for AWG cables for auxiliary contacts	2x (20 16), 2x (18 14)
Safety related data	2.X(20 iii 10); 2.X(10 iii 11)
B10 value with high demand rate according to SN 31920	1 000 000
proportion of dangerous failures	1 000 000
with low demand rate according to SN 31920	40 %
with low demand rate according to SN 31920 with high demand rate according to SN 31920	75 %
failure rate [FIT] with low demand rate according to SN 31920	100 FIT
T1 value for proof test interval or service life according to SN 31920	20 a
61508	20 d
protection class IP on the front according to IEC 60529	IP20
touch protection on the front according to IEC 60529	finger-safe, for vertical contact from the front
Communication/ Protocol	
product function bus communication	Yes
protocol is supported AS-Interface protocol	No
product function control circuit interface with IO link	No
Certificates/ approvals	
General Product Approval	Declaration of Conformity



Confirmation









Test Certificates

Marine / Shipping

Special Test Certificate















Confirmation

Vibration and Shock

Further information

Siemens has decided to exit the Russian market (see here).

https://press.siemens.com/global/en/pressrelease/siemens-wind-down-russian-business

Siemens is working on the renewal of the current EAC certificates.

Please contact your local Siemens office on the status of validity of the EAC certification if you intend to import or offer to supply these products to an EAC relevant market (other than the sanctioned EAEU member states Russia or Belarus).

Information on the packaging

https://support.industry.siemens.com/cs/ww/en/view/109813875

Information- and Downloadcenter (Catalogs, Brochures,...)

https://www.siemens.com/ic10

Industry Mall (Online ordering system)

https://mall.industry.siemens.com/mall/en/en/Catalog/product?mlfb=3RA2325-8XB30-1AP6

Cax online generator

 $\underline{\text{http://support.automation.siemens.com/WW/CAXorder/default.aspx?lang=en\&mlfb=3RA2325-8XB30-1AP6}$

Service&Support (Manuals, Certificates, Characteristics, FAQs,...)

https://support.industry.siemens.com/cs/ww/en/ps/3RA2325-8XB30-1AP6

Image database (product images, 2D dimension drawings, 3D models, device circuit diagrams, EPLAN macros, ...)

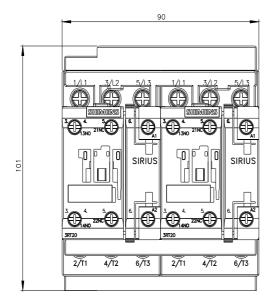
http://www.automation.siemens.com/bilddb/cax_de.aspx?mlfb=3RA2325-8XB30-1AP6&lang=en

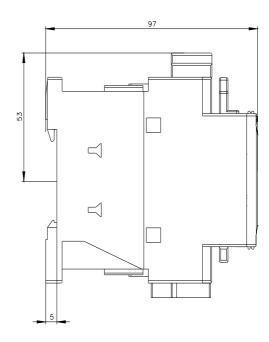
Characteristic: Tripping characteristics, I2t, Let-through current

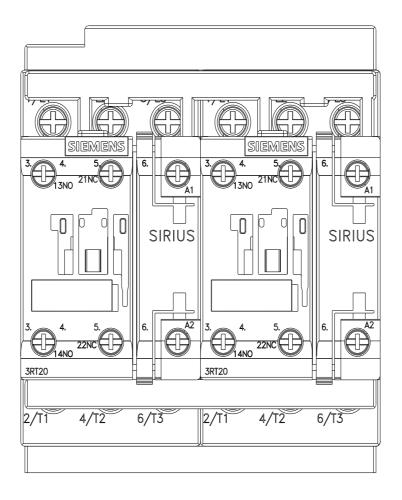
https://support.industry.siemens.com/cs/ww/en/ps/3RA2325-8XB30-1AP6/char

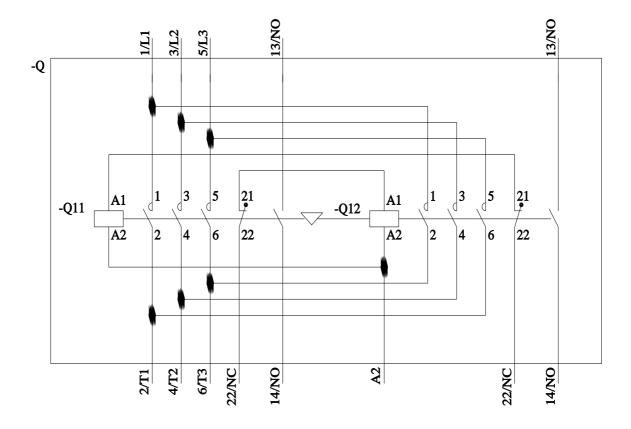
Further characteristics (e.g. electrical endurance, switching frequency)

http://www.automation.siemens.com/bilddb/index.aspx?view=Search&mlfb=3RA2325-8XB30-1AP6&objecttype=14&gridview=view1









last modified: 11/21/2022 🖸