
RTHN-2 SERIES

High-Attenuation and Low-leakage Current Three-Phase Filter with Many Current Variations (Thin Type)



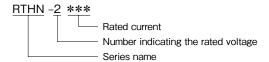
■ FEATURES

- Low-leakage current type.
- 6 to 300A wide range lineup.
- High attenuation, thin type with L2.
- Low-profile design.
- Self-tightening screws and an open/close type cover make wiring work easier.
- Terminal block cover included for safety.

■ SAFETY STANDARDS

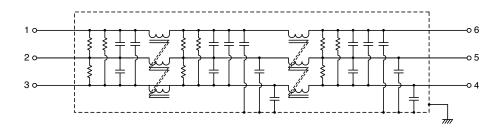
UL1283 (Up to 150A) EN60939-1/-2 (ENEC14)

■ PRODUCT IDENTIFICATION



■ CONFORMITY TO RoHS Directive

■ CIRCUIT DIAGRAM

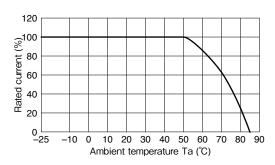


RTHN-2 TDK·Lambda

■ ELECTRICAL CHARACTERISTICS

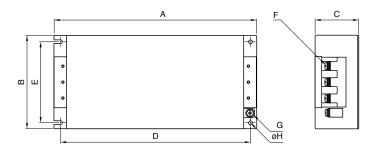
Part No.	Rated voltage (AC/DC)	Rated current (AC/DC)	Withstand voltage	Insulation resistance	Leakage current	Operating temperature range	With derating over	DC resistance (mΩ)	Attenuation frequency range (MHz)		Weight
									Common mode	Differential mode	(kg)
									at 25dB	at 25dB	
RTHN-2006	250V	6A			1mA max. [250V/60Hz]	-25 to +85°C	50°C	290max.	0.1 to 30	0.1 to 30	0.7
RTHN-2010		10A						120max.	0.1 to 30	0.1 to 30	0.7
RTHN-2020		20A						50max.	0.2 to 30	0.1 to 30	1.0
RTHN-2030		30A	AC.2000V 60s [line - earth]	100MΩ min. [DC500V/ 1min]				26max.	0.3 to 30	0.3 to 30	1.0
RTHN-2040		40A						20max.	0.3 to 30	0.2 to 30	2.1
RTHN-2050		50A						14max.	0.4 to 30	0.3 to 30	2.0
RTHN-2060		60A						10max.	0.4 to 30	0.3 to 30	2.0
RTHN-2080		80A						10max.	0.3 to 10	0.1 to 30	7.0
RTHN-2100		100A						8max.	0.3 to 10	0.1 to 30	7.5
RTHN-2150		150A						6max.	0.3 to 10	0.2 to 30	11.6
RTHN-2200		200A						4max.	0.4 to 10	0.2 to 30	15.8
RTHN-2250		250A						3max.	0.5 to 10	0.2 to 30	15.0
RTHN-2300		300A						2max.	2 to 10	0.3 to 30	14.3

■ DERATING GRAPH

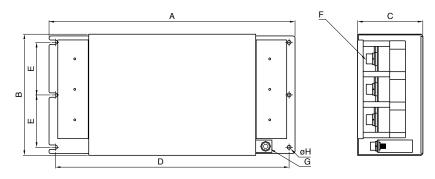


■ MECHANICAL

RTHN-2006/2010/2020/2030/2040/2050/2060/2080/2100/2150



RTHN-2200/2250/2300

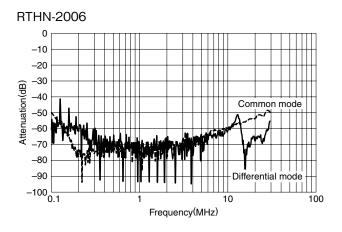


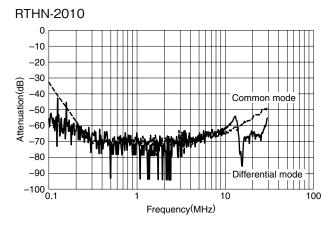
Dimensions in mm

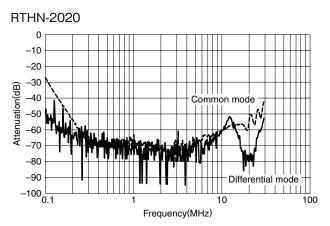
									Dimonolorio in mini
Part No.	Α	В	С	D	E	F	G	φН	Recommended clamping torque
RTHN-2006	010	95	50	195	78	M4	M4	4.5	
RTHN-2010	210								
RTHN-2020	040	105	55	225	85	M4	M4		
RTHN-2030	240								M4:1.27N·m
RTHN-2040		128	68	280	102	M5	M4	5.5	M5: 2.5N · m
RTHN-2050	300								
RTHN-2060									M6 : 4.8N ⋅ m
RTHN-2080	420	161	85	410	135	M8	M6		M8:7.64N·m
RTHN-2100	430								
RTHN-2150	473	190	88	453	164	M8	M6		M10:11.8N · m
RTHN-2200								6.5	
RTHN-2250	593	195	103	573	84.5	M10	M8		
RTHN-2300	1								

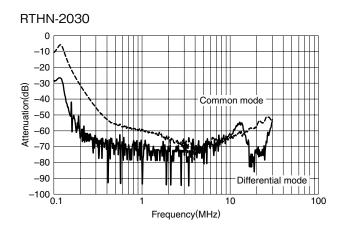
RTHN-2 TDK-Lambda

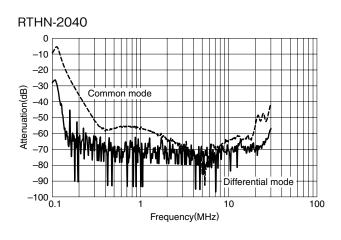
■ ATTENUATION vs. FREQUENCY CHARACTERISTICS

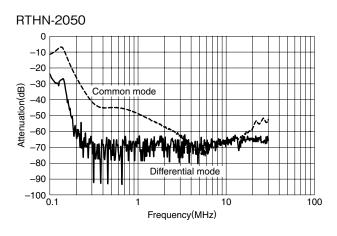


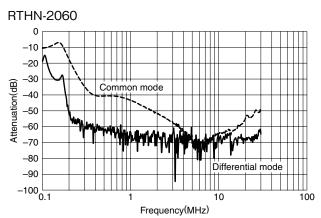


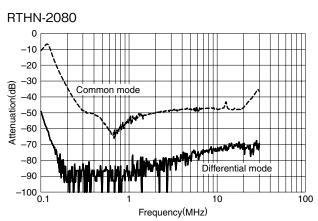








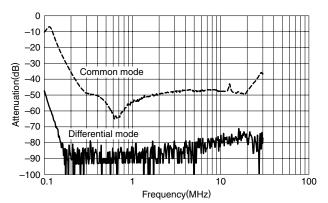




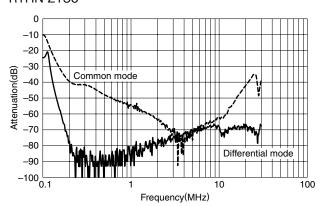
 $[\]cdot$ All specifications are subject to change without notice.

RTHN-2 TDK-Lambda

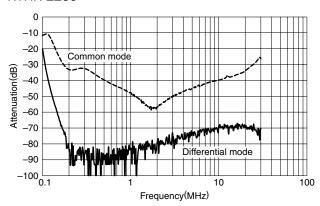
RTHN-2100



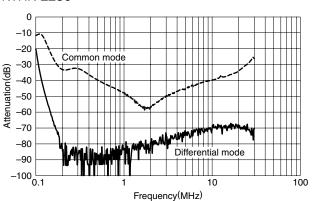
RTHN-2150



RTHN-2200



RTHN-2250



RTHN-2300

