# XLamp<sup>®</sup> CMB1840 LED



## **PRODUCT DESCRIPTION**

The XLamp<sup>®</sup> CMB family delivers • industry-leading lumen density and efficacy • in Cree LED's package and LES sizes. Leveraging the latest COB technology platform, the CMB family provides a no-compromise performance upgrade • to existing CXA, CXB and CMA product families while retaining mechanical and • optical compatibility with them.

XLamp CMB LEDs are optimized for • premium indoor lighting applications, • including track, spot and downlight, as well • as outdoor lighting.

## **FEATURES**

- 14-mm optical source
- Mechanical and optical design consistent with CXA18, CXB18 and CMA18 LEDs with a 14-mm optical source
- Available in 70, 80, 90, and 95 CRI minimum options
- EasyWhite<sup>®</sup> 2-, 3- and 5-step binning
- · Premium Color 2- and 3-step binning
- Forward voltage option: 36-V class
- 85 °C binning and characterization
- Maximum drive current: 2400 mA
- 115° viewing angle, uniform chromaticity profile
- Top-side solder connections
- RoHS and REACH compliant
- UL<sup>®</sup> recognized component (E349212)

#### **TABLE OF CONTENTS**

Characteristics 2
Operating Limits2
Flux Characteristics, Order Codes & Bins -
Standard LEDs 3
Flux Characteristics, Order Codes & Bins -
Standard LEDs, Premium Color 4
Relative Spectral Power Distribution,
Standard LEDs 5
Relative Spectral Power Distribution,
Premium Color LEDs 6
Electrical Characteristics
Relative Luminous Flux9
Typical Spatial Distribution9
Performance Groups - Chromaticity 10
Premium Color Performance Groups -
Chromaticity 11
EasyWhite® Bins Plotted on the 1931 CIE
Color Space 12
Premium Color Bins Plotted on the 1931
CIE Color Space 13
Bin and Order Code Formats15
Mechanical Dimensions16
Thermal Design 17
Notes
Packaging19

# Cree LED / 4001 E. Hwy. 54, Suite 2000 / Durham, NC 27709 USA / +1.919.313.5330 / www.cree-led.com

## **CHARACTERISTICS**

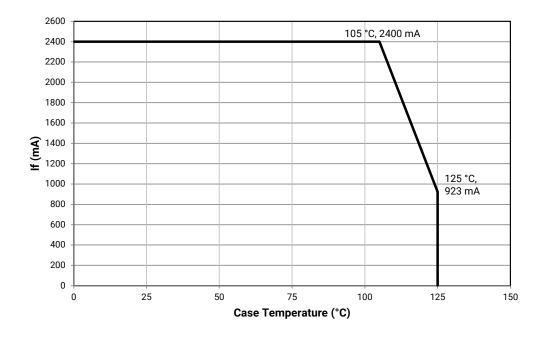
Characteristics	Unit	Minimum	Typical	Maximum
Viewing angle (FWHM)	degrees		115	
ESD withstand voltage (JEDEC JS-001-2012)	V		Class 3A	
DC forward current	mA			2400*
Reverse current	mA			0.1
Forward voltage (@ 1100 mA, 85 °C)	V		34.4	38

\* Refer to the Operating Limits section.

## **OPERATING LIMITS**

The maximum current rating of the CMB1840 LED depends on the case temperature (Tc) when the LED has reached thermal equilibrium under steady-state operation. The graph shown below assumes that the system design employs good thermal management (thermal interface material and heat sink) and may vary when poor thermal management is employed. Either solder pad shown in the Mechanical Dimensions section on page 16 can be used as the Tc measurement point.

Another important factor in good thermal management is the temperature of the Light Emitting Surface (LES). Cree LED recommends a maximum LES temperature of 140 °C to ensure optimal LED lifetime. Please refer to the Thermal Design section on page 17 for more information on LES temperature measurement.



## FLUX CHARACTERISTICS, ORDER CODES & BINS - STANDARD LEDS (I<sub>F</sub> = 1100 mA, T<sub>J</sub> = 85 °C)

The following tables provide order codes for XLamp CMB1840 LEDs. For a complete description of the order code nomenclature, please see the Bin and Order Code Formats section (page 15).

Nominal	C	RI	Minimum Luminous	Typical Luminous		2-Step		3-Step		5-Step
сст	Min.	Тур	Flux (lm)	Flux (lm)	Group	Order Code	Group	Order Code	Group	Order Code
6500 K	70	73	6154	6601					65E	CMB1840-0000- 000N0B0A65E
0500 K	80	82	5610	6018			65G	CMB1840-0000- 000N0H0A65G		
	70	73	6106	6549					57E	CMB1840-0000- 000N0B0A57E
5700 K	80	82	5567	5971			57G	CMB1840-0000- 000N0H0A57G		
	90	92	4898	5254			57G	CMB1840-0000- 000N0U0A57G		
	70	73	6106	6549					50E	CMB1840-0000- 000N0B0A50E
5000 K	80	82	5567	5971			50G	CMB1840-0000- 000N0H0A50G		
	90	92	4835	5186			50G	CMB1840-0000- 000N0U0A50G		
	70	73	6035	6474					40E	CMB1840-0000- 000N0B0A40E
4000 K	80	82	5503	5903	40H	CMB1840-0000- 000N0H0A40H	40G	CMB1840-0000- 000N0H0A40G		
	90	92	4735	5078	40H	CMB1840-0000- 000N0U0A40H	40G	CMB1840-0000- 000N0U0A40G		
3500 K	80	82	5460	5856	35H	CMB1840-0000- 000N0H0A35H	35G	CMB1840-0000- 000N0H0A35G		
5500 K	90	92	4730	5074	35H	CMB1840-0000- 000N0U0A35H	35G	CMB1840-0000- 000N0U0A35G		
	70	73	5879	6306					30E	CMB1840-0000- 000N0B0A30E
3000 K	80	82	5309	5693	30H	CMB1840-0000- 000N0H0A30H	30G	CMB1840-0000- 000N0H0A30G		
	90	92	4664	5003	30H	CMB1840-0000- 000N0U0A30H	30G	CMB1840-0000- 000N0U0A30G		
2700 K	80	82	5147	5521	27H	CMB1840-0000- 000N0H0A27H	27G	CMB1840-0000- 000N0H0A27G		
2700 K	90	92	4487	4813	27H	CMB1840-0000- 000N0U0A27H	27G	CMB1840-0000- 000N0U0A27G		
2200 K	80	82	4529	4858			22G	CMB1840-0000- 000N0H0A22G		

Notes

- Cree LED maintains a tolerance of ±7% on flux and power measurements, ±0.005 on chromaticity (CCx, CCy) measurements and a tolerance of ±2 on CRI measurements. See the Measurements section (page 18).
- For 80 CRI minimum LEDs, CRI R9 minimum is 0 with a ±2 tolerance. For 90 CRI minimum LEDs, CRI R9 typical is 60.

## FLUX CHARACTERISTICS, ORDER CODES & BINS - STANDARD LEDS, PREMIUM COLOR (I<sub>F</sub> = 1100 mA, T<sub>J</sub> = 85 °C)

## Fidelity

Nominal	CF	<b>XI</b> *	Minimum	Typical		2-Step
CCT	Min.	Тур	Luminous Flux (Im)	Luminous Flux (Im)	Group	Order Code
4000 K	95	98	4278	4588	40H	CMB1840-0000-000N0Z0A40H
3500 K	95	98	4255	4564	35H	CMB1840-0000-000N0Z0A35H
3000 K	95	98	4131	4431	30H	CMB1840-0000-000N0Z0A30H
2700 K	95	98	3933	4218	27H	CMB1840-0000-000N0Z0A27H

## Specialty

Nominal	CRI		Minimum	Typical	2-Step		3-Step			
ССТ	Min.	Тур	Luminous Flux (Im)	Luminous Flux (Im)	Group	Order Code	Group	Order Code	Group	Order Code
3100 K	90	92	4454	4778			31Q	CMB1840-0000- 000N0U0A31Q		
	90	92	4384	4703					30U	CMB1840-0000- 000N0U0A30U
3000 K	90	92	4571	4903			30Q	CMB1840-0000- 000N0U0A30Q		
	95	98	3893	4175	L7C	CMB1840-0000- 000N0Z0AL7C				

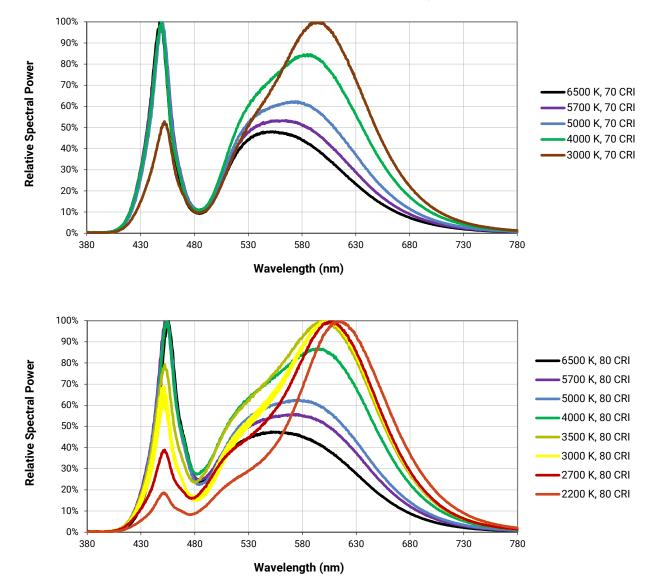
Notes

<sup>•</sup> Cree LED maintains a tolerance of ±7% on flux and power measurements, ±0.005 on chromaticity (CCx, CCy) measurements and a tolerance of ±2 on CRI measurements. See the Measurements section (page 18).

<sup>•</sup> For 80 CRI minimum LEDs, CRI R9 minimum is 0 with a ±2 tolerance. For 90 CRI minimum LEDs, CRI R9 typical is 60.



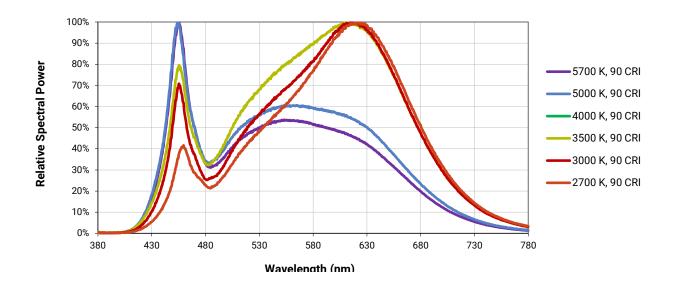
## **RELATIVE SPECTRAL POWER DISTRIBUTION, STANDARD LEDS**



The following graphs are the result of a series of pulsed measurements at 1100 mA and  $T_{J}$  = 85 °C.



## **RELATIVE SPECTRAL POWER DISTRIBUTION, STANDARD LEDS - CONTINUED**



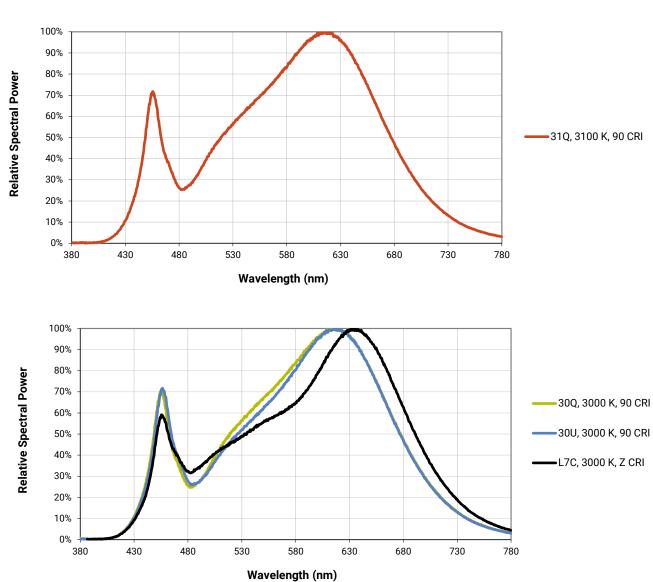
## **RELATIVE SPECTRAL POWER DISTRIBUTION, PREMIUM COLOR LEDS**

The following graphs are the result of a series of pulsed measurements at 1100 mA and T<sub>1</sub> = 85 °C.

100% 90% 80% **Relative Spectral Power** 70% 4000 K, Z CRI 60% 3500 K, Z CRI 50% 3000 K, Z CRI 40% 2700 K, Z CRI 30% 20% 10% 0% 430 530 580 630 380 480 680 730 780 Wavelength (nm)

Fidelity

## **RELATIVE SPECTRAL POWER DISTRIBUTION, PREMIUM COLOR LEDS - CONTINUED**



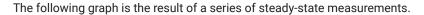
7

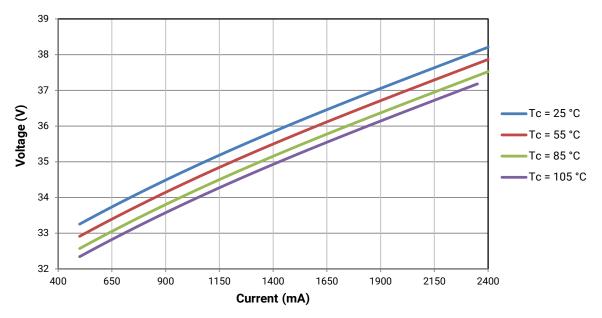


Specialty



## **ELECTRICAL CHARACTERISTICS**

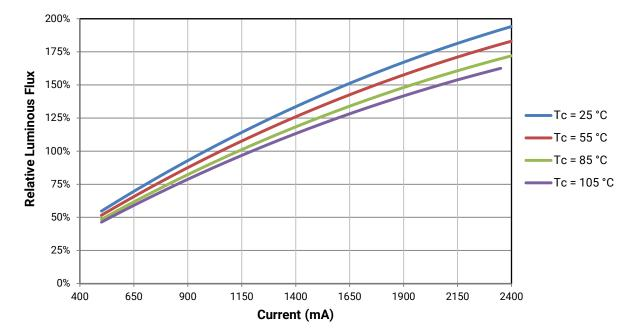




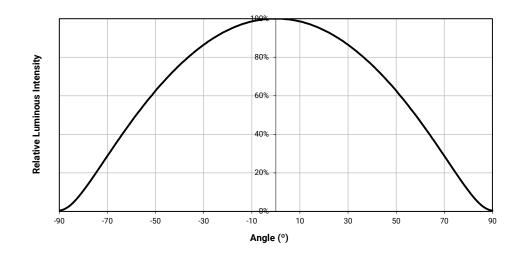
## **RELATIVE LUMINOUS FLUX**

The relative luminous flux values provided below are the ratio of measurements of the CMB1840 LED at steady-state operation at the given conditions, divided by the flux measured during binning, which is a pulsed measurement at 1100 mA at  $T_1$  = 85 °C.

For example, at steady-state operation of Tc = 55 °C,  $I_F = 1400$  mA, the relative luminous flux ratio is 125% in the chart below. A CMB1840 LED that measures 6430 Im during binning will deliver 8038 Im (6430 \* 1.25) at steady-state operation of Tc = 55 °C,  $I_F = 1400$  mA.



## **TYPICAL SPATIAL DISTRIBUTION**





## **PERFORMANCE GROUPS - CHROMATICITY (T<sub>J</sub> = 85 °C)**

XLamp CMB1840 LEDs are tested for chromaticity and placed into one of the regions defined by the following bounding coordinates.

Easy	EasyWhite Color Temperatures – 2-Step							
Code	сст	x	у					
		0.3764	0.3711					
40H	4000 K	0.3784	0.3787					
40H	4000 K	0.3847	0.3826					
		0.3825	0.3748					
		0.4022	0.3858					
35H	3500 K	0.4053	0.3942					
300		0.4125	0.3977					
		0.4091	0.3891					
		0.4287	0.3975					
30H	3000 K	0.4328	0.4064					
30H	3000 K	0.4390	0.4086					
		0.4347	0.3996					
		0.4524	0.4048					
27H	2700 K	0.4574	0.4140					
2/11	2700 K	0.4633	0.4154					
		0.4581	0.4062					

	EasyWhite Color Temperatures – 3-Step Ellipse									
Bin Code	сст	Cente	r Point	Major Axis	Minor Axis	Rotation Angle				
Bin Code	661	x	у	а	b	(°)				
65G	6500 K	0.3123	0.3282	0.00666	0.00330	61.0				
57G	5700 K	0.3287	0.3417	0.00738	0.00360	72.0				
50G	5000 K	0.3447	0.3553	0.00840	0.00312	65.0				
40G	4000 K	0.3818	0.3797	0.00939	0.00402	53.7				
35G	3500 K	0.4073	0.3917	0.00927	0.00414	54.0				
30G	3000 K	0.4338	0.4030	0.00834	0.00408	53.2				
27G	2700 K	0.4577	0.4099	0.00834	0.00420	48.5				
22G	2200 K	0.5066	0.4158	0.00980	0.00480	45.5				

	EasyWhite Color Temperatures – 5-Step Ellipse									
Bin Code CC1		Center Point		Major Axis	Minor Axis	Rotation Angle				
		x	у	а	b	(°)				
65E	6500 K	0.3123	0.3282	0.01110	0.00550	61.0				
57E	5700 K	0.3287	0.3417	0.01230	0.00600	72.0				
50E	5000 K	0.3447	0.3553	0.01400	0.00520	65.0				
40E	4000 K	0.3818	0.3797	0.01565	0.00670	53.7				
30E	3000 K	0.4338	0.4030	0.01390	0.00680	53.2				

© 2022-2024 Cree LED. The information in this document is subject to change without notice. Cree®, the Cree logo, XLamp®, EasyWhite®, and the Cree LED logo are registered trademarks of Cree LED. UL® and the UL logo are registered trademarks of UL LLC.

## PREMIUM COLOR PERFORMANCE GROUPS - CHROMATICITY (T<sub>J</sub> = 85 °C)

XLamp CMB1840 LEDs are tested for chromaticity and placed into one of the regions defined by the following bounding coordinates.

## Fidelity

Easy	EasyWhite Color Temperatures – 2-Step							
Code	сст	x	у					
		0.3764	0.3711					
40H	4000 K	0.3784	0.3787					
40日	4000 K	0.3847	0.3826					
		0.3825	0.3748					
		0.4022	0.3858					
35H	3500 K	0.4053	0.3942					
301		0.4125	0.3977					
		0.4091	0.3891					
		0.4287	0.3975					
30H	3000 K	0.4328	0.4064					
300	3000 K	0.4390	0.4086					
		0.4347	0.3996					
		0.4524	0.4048					
27H	2700 K	0.4574	0.4140					
2/П	2700 K	0.4633	0.4154					
		0.4581	0.4062					

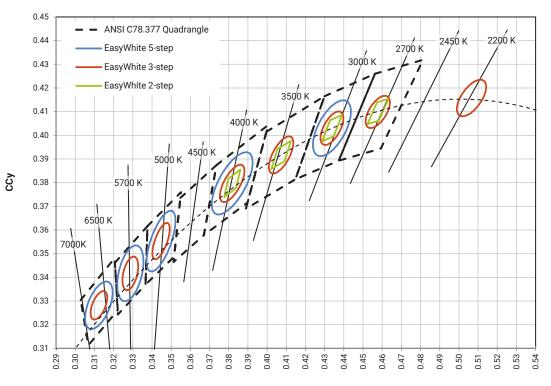
EasyWhite Color Temperatures – 2-Step								
Code	Code CCT x y							
		0.4192	0.3754					
L7C	3000 K	0.4224	0.3823					
L/C	3000 K	0.4291	0.3847					
		0.4257	0.3777					

	EasyWhite Color Temperatures – 3-Step Ellipse									
Bin Code	сст	Center Point		Major Axis	Minor Axis	Rotation Angle (°)				
		x	у	a b						
31Q	3100 K	0.4236	0.3888	0.00848	0.00455	50.3				
30Q	3000 K	0.4305	0.3935	0.00834	0.00408	53.2				
30U	3000 K	0.4274	0.3837	0.00834	0.00408	53.2				

## Specialty



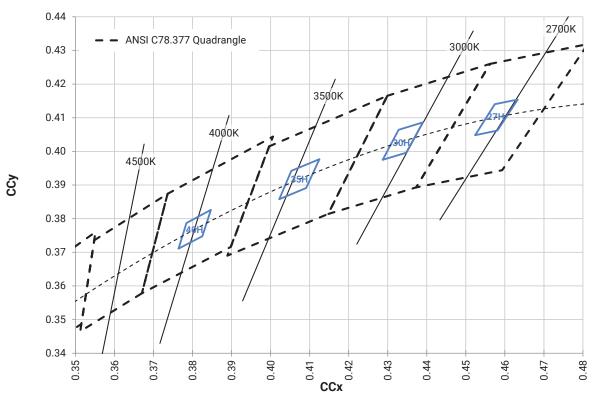
## EASYWHITE® BINS PLOTTED ON THE 1931 CIE COLOR SPACE (T<sub>1</sub> = 85 °C)



CCx

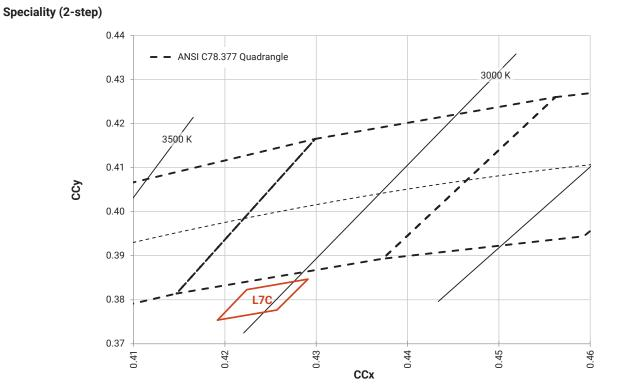
## PREMIUM COLOR BINS PLOTTED ON THE 1931 CIE COLOR SPACE ( $T_J$ = 85 °C)

## Fidelity (2-step)

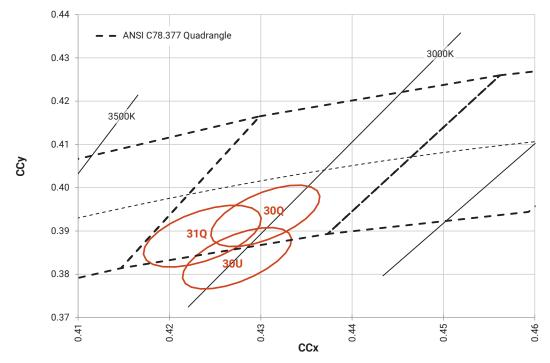




## PREMIUM COLOR BINS PLOTTED ON THE 1931 CIE COLOR SPACE (T<sub>J</sub> = 85 °C) - CONTINUED



Speciality (3-step)

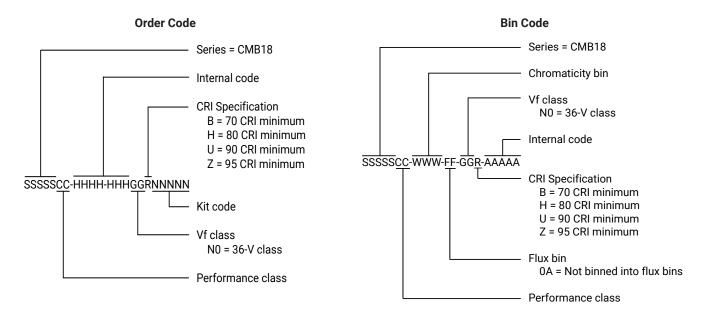


© 2022-2024 Cree LED. The information in this document is subject to change without notice. Cree<sup>®</sup>, the Cree logo, XLamp<sup>®</sup>, EasyWhite<sup>®</sup>, and the Cree LED logo are registered trademarks of Cree LED. UL<sup>®</sup> and the UL logo are registered trademarks of UL LLC.



## **BIN AND ORDER CODE FORMATS**

Bin codes and order codes are configured as follows:



## © 2022-2024 Cree LED. The information in this document is subject to change without notice. Cree®, the Cree logo, XLamp®, EasyWhite®, and the Cree LED logo are registered trademarks of Cree LED. UL® and the UL logo are registered trademarks of UL LLC.

## **MECHANICAL DIMENSIONS**

Dimensions are in mm.

Tolerances unless otherwise specified: ±.13 x°±1°

17.85 ±0.20 ANODE SIDE 0.65 5.33 0.65 2.95 1.15 ±0.15 Meaning of LED marking -R2.00 BIBROT B1840N = 36-V CMB1840 ÷ 2.95 OPTICAL  $X_1 X_2 X_3 X_4 X_5$ MODEL ORIGIN 5.33 CCT R0.50 1 = 6500 K 17.85 ±0.20 2 = 5700 K 3 = 5000 K R0.50 5 = 4000 K Ø 14.00 ±0.20 6 = 3500 K 2.95 Ø 16.00 ±0.20 CREE 7 = 3000 K 0.60 ±0.10 8 = 2700 K 0.65 OPTICAL MODEL ORIGIN 0.65 2.95

A = 2200 K

X1

To assist in identifying the LED, CMB1840 LEDs provide a 2D barcode, positioned on the back of the M = EasyWhite or LED, as shown in the following diagram. For a complete description of the bar code format, please Fidelity LED on the refer to the XLamp CM Family LEDs soldering and handling document. black-body line

5.33

Q = Specialty LED below the black-body line

U = Specialty LED below the black-body line

```
X3 X4 Flux bin
```

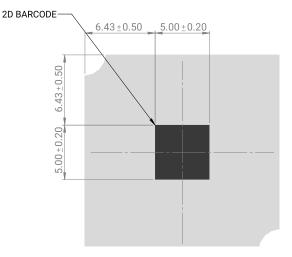
0A = Not binned into flux

#### X5 CRI

B = 70 CRI min

bins

- H = 80 CRI min
- U = 90 CRI min
- Z = 95 CRI min



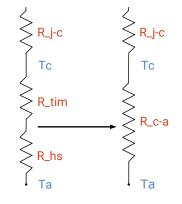
Tc measurement point: either the anode or cathode solder pad

## **THERMAL DESIGN**

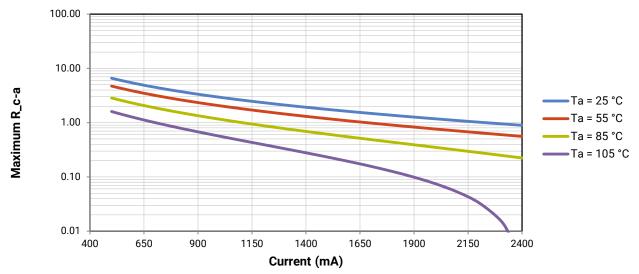
The CMB family of LED arrays can include over a hundred different LED die inside one package, and thus over a hundred different junction temperatures ( $T_j$ ). Cree LED has intentionally removed junction-temperature-based operating limits and replaced the commonplace maximum  $T_j$  calculations with maximum ratings based on forward current ( $I_F$ ) and case temperature (Tc). No additional calculations are required to ensure that the CMB LED is being operated within its designed limits. LES temperature measurement provides additional verification of good thermal design. Please refer to page 2 for the Operating Limit specifications.

There is no need to calculate for  $T_J$  inside the package, as the thermal management design process, specifically from solder point ( $T_{sp}$ ) to ambient ( $T_a$ ), remains identical to any other LED component. For more information on thermal management of XLamp LEDs, please refer to the Thermal Management application note. For CMB soldering recommendations and more information on thermal interface materials (TIM), LES temperature measurement, and connection methods, please refer to the XLamp CM Family LEDs soldering and handling document.

To keep the CMB1840 LED at or below the maximum rated Tc, the case to ambient temperature thermal resistance (R\_c-a) must be at or below the maximum R\_c-a value shown on the following graph, depending on the operating environment. The y-axis in the graph is a base 10 logarithmic scale.



As the figure at right shows, the R\_c-a value is the sum of the thermal resistance of the TIM (R\_tim) plus the thermal resistance of the heat sink (R\_hs).



## **NOTES**

#### Measurements

The luminous flux, radiant power, chromaticity, forward voltage and CRI measurements in this document are binning specifications only and solely represent product measurements as of the date of shipment. These measurements will change over time based on a number of factors that are not within Cree LED's control and are not intended or provided as operational specifications for the products. Calculated values are provided for informational purposes only and are not intended or provided as specifications.

## **Pre-Release Qualification Testing**

Please read the LED Reliability Overview for details of the qualification process Cree LED applies to ensure long-term reliability for XLamp LEDs and details of Cree LED's pre-release qualification testing for XLamp LEDs. Cree LED did not perform Room Temperature Operating Life (RTOL) testing on the CMB1840 LED.

#### Lumen Maintenance

Cree LED now uses standardized IES LM-80-08 and TM-21-11 methods for collecting long-term data and extrapolating LED lumen maintenance. For information on the specific LM-80 data sets available for this LED, refer to the public LM-80 results document.

Please read the Long-Term Lumen Maintenance application note for more details on Cree LED's lumen maintenance testing and forecasting. Please read the Thermal Management application note for details on how thermal design, ambient temperature, and drive current affect the LED junction temperature.

#### **RoHS Compliance**

The levels of RoHS restricted materials in this product are below the maximum concentration values (also referred to as the threshold limits) permitted for such substances, or are used in an exempted application, in accordance with EU Directive 2011/65/EC (RoHS2), as implemented January 2, 2013. RoHS Declarations for this product can be obtained from your Cree LED representative or from the Product Ecology section of the Cree LED website.

#### **REACH Compliance**

REACH substances of very high concern (SVHCs) information is available for this product. Since the European Chemical Agency (ECHA) has published notice of their intent to frequently revise the SVHC listing for the foreseeable future, please contact a Cree LED representative to insure you get the most up-to-date REACH SVHC Declaration. REACH banned substance information (REACH Article 67) is also available upon request.

#### **UL® Recognized Component**

This product meets the requirements to be considered a UL Recognized Component with Level 4 enclosure consideration. The LED package or a portion thereof has been investigated as a fire and electrical enclosure per ANSI/UL 8750.

## **Vision Advisory**

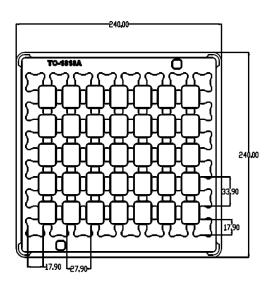
WARNING: Do not look at an exposed lamp in operation. Eye injury can result. For more information about LEDs and eye safety, please refer to the LED Eye Safety application note.

## PACKAGING

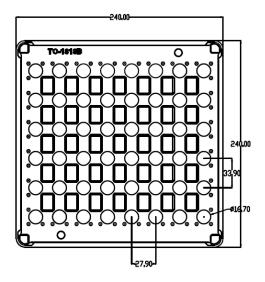
CMB1840 LEDs are packaged in trays of 48. Five trays are sealed in an anti-static bag and placed inside an inner box, for a total of 240 LEDs per box. Each box contains LEDs from the same performance bin. Eight boxes are placed inside a carton, for a total of 1,920 LEDs per carton.

Dimensions are in mm. Tolerance: <u>+</u>.5

Load Tray



Upper Tray







## **PACKAGING - CONTINUED**

CMB1840 LEDs are packaged in trays of 48. Five trays are sealed in an anti-static bag and placed inside an inner box, for a total of 240 LEDs per box. Each box contains LEDs from the same performance bin. Eight boxes are placed inside a carton, for a total of 1,920 LEDs per carton.

