

**date** 03/11/2025

page 1 of 4

**SERIES:** SWI24-SC | **DESCRIPTION:** AC-DC POWER SUPPLY

#### **FEATURES**

- 24 W power
- universal input (90~264 Vac)
- single regulated 12~24 Vdc output
- short circuit, over current, and over voltage protections
- UL 60950 & UL 1310 certified
- level VI efficiency

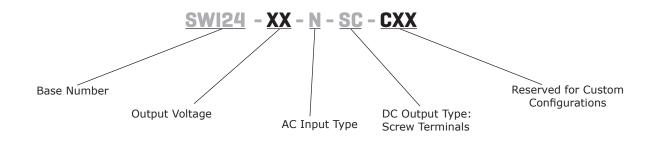




MODEL	output voltage	output current	output power	ripple and noise¹	efficiency level
	(Vdc)	max (A)	max (W)	<b>max</b> (mVp-p)	
SWI24-12-N-SC	12	2.0	24	100	VI
SWI24-15-N-SC	15	1.6	24	100	VI
SWI24-24-N-SC	24	1.0	24	100	VI

Notes: 1. At full load, nominal input, 20 MHz bandwidth oscilloscope, each output terminated with 0.1 µF multilayer ceramic and 10 µF low ESR electrolytic capacitors.

#### **PART NUMBER KEY**



## **INPUT**

parameter	conditions/description	min	typ	max	units
voltage		90	100~240	264	Vac
frequency		47	50~60	63	Hz
current	at full load			0.6	А
inrush current	at 115 Vac, full load, 25°C, cold start			30	А
leakage current				0.25	mA
no load power consumption	at 230 Vac			0.1	W

# **OUTPUT**

parameter	conditions/description	min	typ	max	units
regulation			±5		%
start-up time	at 110 Vac/50 Hz, 80% load			3	S
hold-up time	at 110 Vac/50 Hz, 80% load	10			ms

### **PROTECTIONS**

parameter	conditions/description	min	typ	max	units
over voltage protection	output shutdown			200	%
over current protection	output shut down, auto recovery			200	%
short circuit protection	output shut down, auto recovery				

# **SAFETY & COMPLIANCE**

parameter	conditions/description	min	typ	max	units
isolation voltage	input to output at 10 mA for 1 minute		3,000		Vac
isolation resistance	input to output at 500 Vdc	10			MΩ
safety approvals	certified to 60950: UL certified to 1310: UL LPS				
EMI/EMC	FCC Part 15B Class B				
MTBF	as per Telcordia SR-332, 25°C	300,000			hours
RoHS	yes				

## **ENVIRONMENTAL**

parameter	conditions/description	min	typ	max	units
operating temperature		0		55	°C
storage temperature		-25		85	°C
operating humidity	non-condensing	10		95	%
storage humidity	non-condensing	10		95	%

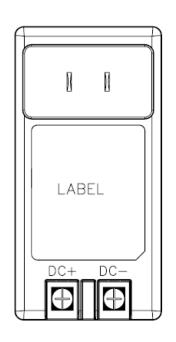
## **MECHANICAL**

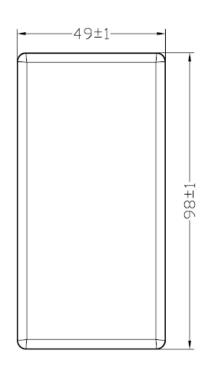
parameter	conditions/description	min	typ	max	units
dimensions	98 x 49 x 32.5				mm
input plug	US 2-pin				

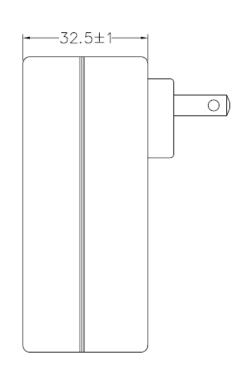
# **MECHANICAL DRAWING**

units: mm tolerance: ±1 mm

maximum torque: 4.5 kgf.cm or 3.9 lbf.in







MAXIMUM RECOMMENDED CABLE LENGTH TO MAINTAIN $\pm 5\%$ OUTPUT VOLTAGE TOLERANCE						
MODEL NO.	CABLE GAUGE	MAX CABLE LENGTH				
SWI24-12-N-SC	18 AWG	6.5 m				
SWI24-12-N-SC	20 AWG	4.5 m				
SWI24-12-N-SC	22 AWG	3.0 m				
SWI24-12-N-SC	24 AWG	2.0 m				
SWI24-15-N-SC	18 AWG	8.0 m				
SWI24-15-N-SC	20 AWG	5.5 m				
SWI24-15-N-SC	22 AWG	4.0 m				
SWI24-15-N-SC	24 AWG	2.5 m				
SWI24-24-N-SC	18 AWG	13.0 m				
SWI24-24-N-SC	20 AWG	9.0 m				
SWI24-24-N-SC	22 AWG	6.5 m				
SWI24-24-N-SC	24 AWG	3.5 m				

#### **REVISION HISTORY**

rev.	description	date
1.0	initial release	12/04/2014
1.01	added max cable length information	02/10/2015
1.02	updated datasheet	10/12/2015
1.02	•	09/18/2020
	company logo updated	
1.04	safety marks updated	04/26/2021
1.05	ripple and noise & operating temp. max updated	08/07/2023
1.06	datasheet updated	12/09/2024
1.07	maximum torque added	11/03/2025

The revision history provided is for informational purposes only and is believed to be accurate.



Headquarters 15575 SW Sequoia Pkwy #100 Fax 503.612.2383 Portland, OR 97224 **800.275.4899** 

cui.com techsupport@cui.com

This device complies with part 15 of the FCC Rules. Operation is subject to the following two conditions:

- (1) This device may not cause harmful interference, and
- (2) this device must accept any interference received, including interference that may cause undesired operation.

CUI offers a one (1) year limited warranty. Complete warranty information is listed on our website.

CUI reserves the right to make changes to the product at any time without notice. Information provided by CUI is believed to be accurate and reliable. However, no responsibility is assumed by CUI for its use, nor for any infringements of patents or other rights of third parties which may result from its use.

CUI products are not authorized or warranted for use as critical components in equipment that requires an extremely high level of reliability. A critical component is any component of a life support device or system whose failure to perform can be reasonably expected to cause the failure of the life support device or system, or to affect its safety or effectiveness.