SIEMENS

Data sheet

US2:83CUD92WF



Duplex starter w/ alternator, Size 0, Three phase full voltage, Solid-state overload relay, OLR amp range 5.5-22A, 110V 50Hz / 120V 60Hz coil, Non-combination type, Encl NEMA type 4X 304 S-Steel, Water/dust tight noncorrosive

product brand name	Class 83
design of the product	Duplex controller with alternator
special product feature	ESP200 overload relay
General technical data	
weight [lb]	40 lb
Height x Width x Depth [in]	20 × 16 × 6 in
touch protection against electrical shock	NA for enclosed products
installation altitude [ft] at height above sea level maximum	6560 ft
ambient temperature [°F]	
during storage	-22 +149 °F
during operation	-4 +104 °F
ambient temperature	
 during storage 	-30 +65 °C
during operation	-20 +40 °C
country of origin	USA
Horsepower ratings	
yielded mechanical performance [hp] for 3-phase AC motor	
• at 200/208 V rated value	3 hp
• at 220/230 V rated value	3 hp
• at 460/480 V rated value	0 hp
• at 575/600 V rated value	0 hp
Contactor	
size of contactor	NEMA controller size 0
number of NO contacts for main contacts	3
operating voltage for main current circuit at AC at 60 Hz maximum	600 V
operational current at AC at 600 V rated value	18 A
mechanical service life (operating cycles) of the main contacts typical	1000000
Auxiliary contact	
number of NC contacts at contactor for auxiliary contacts	0
number of NO contacts at contactor for auxiliary contacts	1
number of total auxiliary contacts maximum	8
contact rating of auxiliary contacts of contactor according to UL	10A@600VAC (A600), 5A@600VDC (P600)
Coil	
type of voltage of the control supply voltage	AC
control supply voltage	
• at DC rated value	0 0 V
• at AC at 50 Hz rated value	110 110 V
• at AC at 60 Hz rated value	120 120 V
holding power at AC minimum	8.6 W

apparent pick-up power of magnet coil at AC	218 VA
apparent holding power of magnet coll at AC	25 VA
operating range factor control supply voltage rated value of magnet coil	0.85 1.1
percental drop-out voltage of magnet coil related to the input voltage	50 %
ON-delay time	19 29 ms
OFF-delay time	10 24 ms
Overload relay	
product function	
 overload protection 	Yes
 phase failure detection 	Yes
 asymmetry detection 	Yes
 ground fault detection 	Yes
test function	Yes
external reset	Yes
reset function	Manual, automatic and remote
adjustable current response value current of the current- dependent overload release	5.5 22 A
tripping time at phase-loss maximum	3 s
relative repeat accuracy	1%
product feature protective coating on printed-circuit board	Yes
number of NC contacts of auxiliary contacts of overload relay	1
number of NO contacts of auxiliary contacts of overload relay	1
 operational current of auxiliary contacts of overload relay at AC at 600 V 	5 A
• at AC at 800 V • at DC at 250 V	1A
contact rating of auxiliary contacts of overload relay according to	5A@600VAC (B600), 1A@250VDC (R300)
UL insulation voltage (Lii)	
insulation voltage (Ui)with single-phase operation at AC rated value	600 V
 with multi-phase operation at AC rated value 	300 V
with multi-phase operation at AC rated value Enclosure	300 V
with multi-phase operation at AC rated value Enclosure degree of protection NEMA rating of the enclosure	300 V NEMA 4x 304 stainless steel enclosure
Enclosure	
Enclosure degree of protection NEMA rating of the enclosure	NEMA 4x 304 stainless steel enclosure
Enclosure degree of protection NEMA rating of the enclosure design of the housing	NEMA 4x 304 stainless steel enclosure
Enclosure degree of protection NEMA rating of the enclosure design of the housing Mounting/wiring	NEMA 4x 304 stainless steel enclosure dustproof, waterproof & resistant to corrosion
Enclosure degree of protection NEMA rating of the enclosure design of the housing Mounting/wiring mounting position	NEMA 4x 304 stainless steel enclosure dustproof, waterproof & resistant to corrosion Vertical
Enclosure degree of protection NEMA rating of the enclosure design of the housing Mounting/wiring mounting position fastening method	NEMA 4x 304 stainless steel enclosure dustproof, waterproof & resistant to corrosion Vertical Surface mounting and installation
Enclosure degree of protection NEMA rating of the enclosure design of the housing Mounting/wiring mounting position fastening method type of electrical connection for supply voltage line-side	NEMA 4x 304 stainless steel enclosure dustproof, waterproof & resistant to corrosion Vertical Surface mounting and installation Screw-type terminals 20 20 lbf-in 1x (14 2 AWG)
Enclosure degree of protection NEMA rating of the enclosure design of the housing Mounting/wiring mounting position fastening method type of electrical connection for supply voltage line-side tightening torque [lbf-in] for supply type of connectable conductor cross-sections at line-side for	NEMA 4x 304 stainless steel enclosure dustproof, waterproof & resistant to corrosion Vertical Surface mounting and installation Screw-type terminals 20 20 lbf-in
Enclosure degree of protection NEMA rating of the enclosure design of the housing Mounting/wiring mounting position fastening method type of electrical connection for supply voltage line-side tightening torque [lbf-in] for supply type of connectable conductor cross-sections at line-side for AWG cables single or multi-stranded	NEMA 4x 304 stainless steel enclosure dustproof, waterproof & resistant to corrosion Vertical Surface mounting and installation Screw-type terminals 20 20 lbf-in 1x (14 2 AWG)
Enclosure degree of protection NEMA rating of the enclosure design of the housing Mounting/wiring mounting position fastening method type of electrical connection for supply voltage line-side tightening torque [lbf-in] for supply type of connectable conductor cross-sections at line-side for AWG cables single or multi-stranded temperature of the conductor for supply maximum permissible material of the conductor for supply type of electrical connection for load-side outgoing feeder	NEMA 4x 304 stainless steel enclosure dustproof, waterproof & resistant to corrosion Vertical Surface mounting and installation Screw-type terminals 20 20 lbf-in 1x (14 2 AWG) 75 °C AL or CU Screw-type terminals
Enclosure degree of protection NEMA rating of the enclosure design of the housing Mounting/wiring mounting position fastening method type of electrical connection for supply voltage line-side tightening torque [lbf-in] for supply type of connectable conductor cross-sections at line-side for AWG cables single or multi-stranded temperature of the conductor for supply maximum permissible material of the conductor for supply type of electrical connection for load-side outgoing feeder tightening torque [lbf-in] for load-side outgoing feeder	NEMA 4x 304 stainless steel enclosure dustproof, waterproof & resistant to corrosion Vertical Surface mounting and installation Screw-type terminals 20 20 lbf-in 1x (14 2 AWG) 75 °C AL or CU Screw-type terminals 20 20 lbf-in
Enclosure degree of protection NEMA rating of the enclosure design of the housing Mounting/wiring mounting position fastening method type of electrical connection for supply voltage line-side tightening torque [lbf-in] for supply type of connectable conductor cross-sections at line-side for AWG cables single or multi-stranded temperature of the conductor for supply maximum permissible material of the conductor for supply type of electrical connection for load-side outgoing feeder tightening torque [lbf-in] for load-side outgoing feeder tightening torque [lbf-in] for load-side outgoing feeder tightening torque [lbf-in] for load-side outgoing feeder type of connectable conductor cross-sections for AWG cables for load-side outgoing feeder single or multi-stranded	NEMA 4x 304 stainless steel enclosure dustproof, waterproof & resistant to corrosion Vertical Surface mounting and installation Screw-type terminals 20 20 lbf-in 1x (14 2 AWG) 75 °C AL or CU Screw-type terminals 20 20 lbf-in 1x (14 2 AWG)
Enclosure degree of protection NEMA rating of the enclosure design of the housing Mounting/wiring mounting position fastening method type of electrical connection for supply voltage line-side tightening torque [lbf-in] for supply type of connectable conductor cross-sections at line-side for AWG cables single or multi-stranded temperature of the conductor for supply maximum permissible material of the conductor for supply type of electrical connection for load-side outgoing feeder tightening torque [lbf-in] for load-side outgoing feeder tightening torque [lbf-in] for load-side outgoing feeder tightening torque [lbf-in] for load-side outgoing feeder type of connectable conductor cross-sections for AWG cables for load-side outgoing feeder single or multi-stranded temperature of the conductor for load-side outgoing feeder type of connectable conductor for load-side outgoing feeder type of connectable conductor for load-side outgoing feeder type of the conductor for load-side outgoing feeder type of updoting feeder single or multi-stranded temperature of the conductor for load-side outgoing feeder model temperature of the conductor for load-side outgoing feeder	NEMA 4x 304 stainless steel enclosure dustproof, waterproof & resistant to corrosion Vertical Surface mounting and installation Screw-type terminals 20 20 lbf-in 1x (14 2 AWG) 75 °C AL or CU Screw-type terminals 20 20 lbf-in 1x (14 2 AWG) 75 °C AL or CU Screw-type terminals 20 20 lbf-in 1x (14 2 AWG) 75 °C
Enclosure degree of protection NEMA rating of the enclosure design of the housing Mounting/wiring mounting position fastening method type of electrical connection for supply voltage line-side tightening torque [lbf-in] for supply type of connectable conductor cross-sections at line-side for AWG cables single or multi-stranded temperature of the conductor for supply maximum permissible material of the conductor for supply type of electrical connection for load-side outgoing feeder tightening torque [lbf-in] for load-side outgoing feeder tightening torque [lbf-in] for load-side outgoing feeder tightening torque [lbf-in] for load-side outgoing feeder type of connectable conductor cross-sections for AWG cables for load-side outgoing feeder single or multi-stranded temperature of the conductor for load-side outgoing feeder maximum permissible material of the conductor for load-side outgoing feeder maximum permissible material of the conductor for load-side outgoing feeder	NEMA 4x 304 stainless steel enclosure dustproof, waterproof & resistant to corrosion Vertical Surface mounting and installation Screw-type terminals 20 20 lbf-in 1x (14 2 AWG) 75 °C AL or CU Screw-type terminals 20 20 lbf-in 1x (14 2 AWG) 75 °C AL or CU Screw-type terminals 20 20 lbf-in 1x (14 2 AWG) 75 °C AL or CU Screw-type terminals 20 20 lbf-in 1x (14 2 AWG) 75 °C AL or CU
Enclosure degree of protection NEMA rating of the enclosure design of the housing Mounting/wiring mounting position fastening method type of electrical connection for supply voltage line-side tightening torque [lbf·in] for supply type of connectable conductor cross-sections at line-side for AWG cables single or multi-stranded temperature of the conductor for supply maximum permissible material of the conductor for load-side outgoing feeder tightening torque [lbf·in] for load-side outgoing feeder type of connectable conductor for load-side outgoing feeder type of connectable conductor for load-side outgoing feeder material of the conductor for load-side outgoing feeder maximum permissible material of the conductor for load-side outgoing feeder type of electrical connection of magnet coil	NEMA 4x 304 stainless steel enclosure dustproof, waterproof & resistant to corrosion Vertical Surface mounting and installation Screw-type terminals 20 20 lbf in 1x (14 2 AWG) 75 °C AL or CU Screw-type terminals 20 20 lbf in 1x (14 2 AWG) 75 °C AL or CU Screw-type terminals 20 20 lbf in 1x (14 2 AWG) 75 °C AL or CU Screw-type terminals Screw-type terminals
Enclosure degree of protection NEMA rating of the enclosure design of the housing Mounting/wiring mounting position fastening method type of electrical connection for supply voltage line-side tightening torque [lbf-in] for supply type of connectable conductor cross-sections at line-side for AWG cables single or multi-stranded temperature of the conductor for supply maximum permissible material of the conductor for supply type of electrical connection for load-side outgoing feeder tightening torque [lbf-in] for load-side outgoing feeder tightening torque [lbf-in] for load-side outgoing feeder type of connectable conductor cross-sections for AWG cables for load-side outgoing feeder single or multi-stranded temperature of the conductor for load-side outgoing feeder type of clectrical connection for load-side outgoing feeder material of the conductor for load-side outgoing feeder maximum permissible material of the conductor for load-side outgoing feeder type of electrical connection of magnet coil tightening torque [lbf-in] at magnet coil	NEMA 4x 304 stainless steel enclosure dustproof, waterproof & resistant to corrosion Vertical Surface mounting and installation Screw-type terminals 20 20 lbf in 1x (14 2 AWG) 75 °C AL or CU Screw-type terminals 20 20 lbf in 1x (14 2 AWG) 75 °C AL or CU Screw-type terminals 20 20 lbf in 1x (14 2 AWG) 75 °C AL or CU Screw-type terminals 5 12 lbf in
Enclosure degree of protection NEMA rating of the enclosure design of the housing Mounting/wiring mounting position fastening method type of electrical connection for supply voltage line-side tightening torque [lbf-in] for supply type of connectable conductor cross-sections at line-side for AWG cables single or multi-stranded temperature of the conductor for supply maximum permissible material of the conductor for supply type of electrical connection for load-side outgoing feeder tightening torque [lbf-in] for load-side outgoing feeder type of connectable conductor cross-sections for AWG cables for load-side outgoing feeder type of connectable conductor cross-sections for AWG cables for load-side outgoing feeder type of connectable conductor for load-side outgoing feeder type of connectable conductor for load-side outgoing feeder maximum permissible material of the conductor for load-side outgoing feeder type of electrical connection of magnet coil tightening torque [lbf-in] at magnet coil type of connectable conductor cross-sections of magnet coil for AWG cables single or multi-stranded	NEMA 4x 304 stainless steel enclosure dustproof, waterproof & resistant to corrosion Vertical Surface mounting and installation Screw-type terminals 20 20 lbf in 1x (14 2 AWG) 75 °C AL or CU Screw-type terminals 20 20 lbf in 1x (14 2 AWG) 75 °C AL or CU Screw-type terminals 20 20 lbf in 1x (14 2 AWG) 75 °C AL or CU Screw-type terminals 5 12 lbf in 2x (16 12 AWG)
Enclosure degree of protection NEMA rating of the enclosure design of the housing Mounting/wiring mounting position fastening method type of electrical connection for supply voltage line-side tightening torque [lbf·in] for supply type of connectable conductor cross-sections at line-side for AWG cables single or multi-stranded temperature of the conductor for supply maximum permissible material of the conductor for supply type of electrical connection for load-side outgoing feeder tightening torque [lbf·in] for load-side outgoing feeder tightening torque [lbf·in] for load-side outgoing feeder type of connectable conductor cross-sections for AWG cables for load-side outgoing feeder single or multi-stranded temperature of the conductor for load-side outgoing feeder type of electrical connection of noad-side outgoing feeder maximum permissible material of the conductor for load-side outgoing feeder type of electrical connection of magnet coil tightening torque [lbf·in] at magnet coil tightening torque [lbf·in] at magnet coil tightening torque [lbf·in] at magnet coil	NEMA 4x 304 stainless steel enclosure dustproof, waterproof & resistant to corrosion Vertical Surface mounting and installation Screw-type terminals 20 20 lbf-in 1x (14 2 AWG) 75 °C AL or CU Screw-type terminals 20 20 lbf-in 1x (14 2 AWG) 75 °C AL or CU Screw-type terminals 20 20 lbf-in 1x (14 2 AWG) 75 °C AL or CU Screw-type terminals 5 12 lbf-in 2x (16 12 AWG) 75 °C
Enclosure degree of protection NEMA rating of the enclosure design of the housing Mounting/wiring mounting position fastening method type of electrical connection for supply voltage line-side tightening torque [lbf-in] for supply type of connectable conductor cross-sections at line-side for AWG cables single or multi-stranded temperature of the conductor for supply maximum permissible material of the conductor for supply type of electrical connection for load-side outgoing feeder tightening torque [lbf-in] for load-side outgoing feeder tightening torque [lbf-in] for load-side outgoing feeder type of connectable conductor cross-sections for AWG cables for load-side outgoing feeder single or multi-stranded temperature of the conductor for load-side outgoing feeder maximum permissible material of the conductor for load-side outgoing feeder type of electrical connection of magnet coil tightening torque [lbf-in] at magnet coil type of connectable conductor cross-sections of magnet coil for AWG cables single or multi-stranded temperature of the conductor at magnet coil maximum permissible material of the conductor at ma	NEMA 4x 304 stainless steel enclosure dustproof, waterproof & resistant to corrosion Vertical Surface mounting and installation Screw-type terminals 20 20 lbf in 1x (14 2 AWG) 75 °C AL or CU Screw-type terminals 20 20 lbf in 1x (14 2 AWG) 75 °C AL or CU Screw-type terminals 20 20 lbf in 1x (14 2 AWG) 75 °C AL or CU Screw-type terminals 5 12 lbf in 2x (16 12 AWG) 75 °C CU
Enclosure degree of protection NEMA rating of the enclosure design of the housing Mounting/wiring mounting position fastening method type of electrical connection for supply voltage line-side tightening torque [lbf-in] for supply type of connectable conductor cross-sections at line-side for AWG cables single or multi-stranded temperature of the conductor for supply maximum permissible material of the conductor for supply type of electrical connection for load-side outgoing feeder tightening torque [lbf-in] for load-side outgoing feeder tightening torque [lbf-in] for load-side outgoing feeder type of connectable conductor cross-sections for AWG cables for load-side outgoing feeder single or multi-stranded temperature of the conductor for load-side outgoing feeder maximum permissible material of the conductor for load-side outgoing feeder type of electrical connection of magnet coil tightening torque [lbf-in] at magnet coil type of connectable conductor at magnet coil maximum permissible material of the conductor at magnet coil type of electrical connection at contactor for auxiliary contacts	NEMA 4x 304 stainless steel enclosure dustproof, waterproof & resistant to corrosion Vertical Surface mounting and installation Screw-type terminals 20 20 lbf-in 1x (14 2 AWG) 75 °C AL or CU Screw-type terminals 20 20 lbf-in 1x (14 2 AWG) 75 °C AL or CU Screw-type terminals 20 20 lbf-in 1x (14 2 AWG) 75 °C AL or CU Screw-type terminals 5 12 lbf-in 2x (16 12 AWG) 75 °C CU Screw-type terminals
Enclosure degree of protection NEMA rating of the enclosure design of the housing Mounting/wiring mounting position fastening method type of electrical connection for supply voltage line-side tightening torque [lbf-in] for supply type of connectable conductor cross-sections at line-side for AWG cables single or multi-stranded temperature of the conductor for supply maximum permissible material of the conductor for supply type of electrical connection for load-side outgoing feeder tightening torque [lbf-in] for load-side outgoing feeder type of connectable conductor cross-sections for AWG cables for load-side outgoing feeder single or multi-stranded temperature of the conductor for load-side outgoing feeder maximum permissible material of the conductor for load-side outgoing feeder type of electrical connection of magnet coil tightening torque [lbf-in] at magnet coil type of cables single or multi-stranded temperature of the conductor cross-sections of magnet coil for AVG cables single or multi-stranded temperature of the conductor at magnet coil tightening torque [lbf-in] at contactor for auxiliary contacts tighte	NEMA 4x 304 stainless steel enclosure dustproof, waterproof & resistant to corrosion Vertical Surface mounting and installation Screw-type terminals 20 20 lbf in 1x (14 2 AWG) 75 °C AL or CU Screw-type terminals 20 20 lbf in 1x (14 2 AWG) 75 °C AL or CU Screw-type terminals 20 20 lbf in 1x (14 2 AWG) 75 °C AL or CU Screw-type terminals 5 12 lbf in 2x (16 12 AWG) 75 °C CU Screw-type terminals 10 15 lbf in
Enclosure degree of protection NEMA rating of the enclosure design of the housing Mounting/wiring mounting position fastening method type of electrical connection for supply voltage line-side tightening torque [lbf-in] for supply type of connectable conductor cross-sections at line-side for AWG cables single or multi-stranded temperature of the conductor for supply maximum permissible material of the conductor for supply type of electrical connection for load-side outgoing feeder tightening torque [lbf-in] for load-side outgoing feeder tightening torque [lbf-in] for load-side outgoing feeder type of connectable conductor cross-sections for AWG cables for load-side outgoing feeder single or multi-stranded temperature of the conductor for load-side outgoing feeder maximum permissible material of the conductor for load-side outgoing feeder type of electrical connection of magnet coil tightening torque [lbf-in] at magnet coil type of connectable conductor at magnet coil maximum permissible material of the conductor at magnet coil type of electrical connection at contactor for auxiliary contacts	NEMA 4x 304 stainless steel enclosure dustproof, waterproof & resistant to corrosion Vertical Surface mounting and installation Screw-type terminals 20 20 lbf-in 1x (14 2 AWG) 75 °C AL or CU Screw-type terminals 20 20 lbf-in 1x (14 2 AWG) 75 °C AL or CU Screw-type terminals 20 20 lbf-in 1x (14 2 AWG) 75 °C AL or CU Screw-type terminals 5 12 lbf-in 2x (16 12 AWG) 75 °C CU Screw-type terminals

material of the conductor at contactor for auxiliary contacts	CU
type of electrical connection at overload relay for auxiliary contacts	Screw-type terminals
tightening torque [lbf·in] at overload relay for auxiliary contacts	7 10 lbf·in
type of connectable conductor cross-sections at overload relay for AWG cables for auxiliary contacts single or multi-stranded	2x (20 14 AWG)
temperature of the conductor at overload relay for auxiliary contacts maximum permissible	75 °C
material of the conductor at overload relay for auxiliary contacts	CU
Short-circuit current rating	
design of the fuse link for short-circuit protection of the main circuit required	10kA@600V (Class H or K); 100kA@600V (Class R or J)
design of the short-circuit trip	Thermal magnetic circuit breaker
maximum short-circuit current breaking capacity (Icu)	
• at 240 V	14 kA
• at 480 V	10 kA
• at 600 V	10 kA
certificate of suitability	NEMA ICS 2; UL 508; CSA 22.2, No.14
Further information	

Further information

Industrial Controls - Product Overview (Catalogs, Brochures,...)

www.usa.siemens.com/iccatalog

Industry Mall (Online ordering system)

https://mall.industry.siemens.com/mall/en/us/Catalog/product?mlfb=US2:83CUD92WF

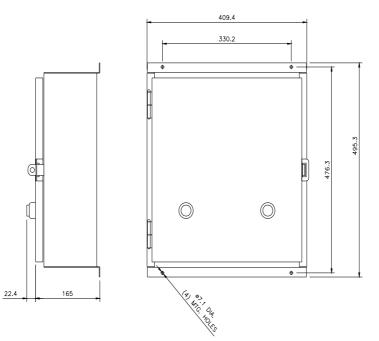
Service&Support (Manuals, Certificates, Characteristics, FAQs,...)

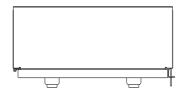
https://support.industry.siemens.com/cs/US/en/ps/US2:83CUD92WF

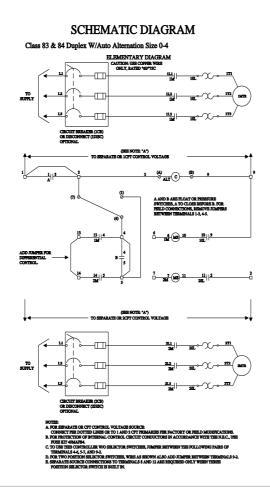
Image database (product images, 2D dimension drawings, 3D models, device circuit diagrams, EPLAN macros, ...) http://www.automation.siemens.com/bilddb/cax_de.aspx?mlfb=US2:83CUD92WF&lang=en

Certificates/approvals

https://support.industry.siemens.com/cs/US/en/ps/US2:83CUD92WF/certificate







last modified:

1/25/2022 🖸