SIEMENS

Data sheet US2:87EUE60C



Pump control panel, Size 1 3/4, Three phase full voltage, Solid-state overload relay, OLR amp range 10-40A, 220-240/440-480VAC 60Hz coil, Standard type contactor, 60A fusible disconnect, 60A/600V fuse clip, HOA Sel Sw. <(>&<)> Start P.B., Enclosure NEMA type 3/3R, Weather proof outdoor use

| product brand name | Class 87 | | | | |
|---|--|--|--|--|--|
| design of the product | Pump control panel with fused disconnect switch | | | | |
| special product feature | Half-size controller; ESP200 overload relay; Dual voltage coil | | | | |
| General technical data | | | | | |
| weight [lb] | 47 lb | | | | |
| Height x Width x Depth [in] | 29 × 20 × 8 in | | | | |
| touch protection against electrical shock | NA for enclosed products | | | | |
| installation altitude [ft] at height above sea level maximum | 6560 ft | | | | |
| ambient temperature [°F] | | | | | |
| during storage | -22 +149 °F | | | | |
| during operation | -4 +104 °F | | | | |
| ambient temperature | | | | | |
| during storage | -30 +65 °C | | | | |
| during operation | -20 +40 °C | | | | |
| country of origin | USA | | | | |
| Horsepower ratings | | | | | |
| yielded mechanical performance [hp] for 3-phase AC motor | | | | | |
| • at 200/208 V rated value | 0 hp | | | | |
| at 220/230 V rated value | 0 hp | | | | |
| • at 460/480 V rated value | 15 hp | | | | |
| • at 575/600 V rated value | 15 hp | | | | |
| Contactor | | | | | |
| size of contactor | Controller half size 1 3/4 | | | | |
| number of NO contacts for main contacts | 3 | | | | |
| operating voltage for main current circuit at AC at 60 Hz maximum | 600 V | | | | |
| operational current at AC at 600 V rated value | 40 A | | | | |
| mechanical service life (operating cycles) of the main contacts typical | 1000000 | | | | |
| Auxiliary contact | | | | | |
| number of NC contacts at contactor for auxiliary contacts | 0 | | | | |
| number of NO contacts at contactor for auxiliary contacts | 1 | | | | |
| number of total auxiliary contacts maximum | 8 | | | | |
| contact rating of auxiliary contacts of contactor according to UL | 10A@600VAC (A600), 5A@600VDC (P600) | | | | |
| Coil | | | | | |
| type of voltage of the control supply voltage | AC | | | | |
| control supply voltage | | | | | |
| at DC rated value | 0 0 V | | | | |
| at AC at 50 Hz rated value | 0 0 V | | | | |
| at AC at 60 Hz rated value | 220 480 V | | | | |
| holding power at AC minimum | 8.6 W | | | | |

| annount piels up neuron of account out of A.O. | 040.1/A | | |
|---|--|--|--|
| apparent pick-up power of magnet coil at AC | 218 VA | | |
| operating range factor control supply voltage rated value of magnet coil | 0.85 1.1 | | |
| percental drop-out voltage of magnet coil related to the input voltage | 50 % | | |
| ON-delay time | 19 29 ms | | |
| OFF-delay time | 10 24 ms | | |
| Overload relay | | | |
| product function | | | |
| overload protection | Yes | | |
| phase failure detection | Yes | | |
| asymmetry detection | Yes | | |
| ground fault detection | Yes | | |
| • test function | Yes | | |
| external reset | Yes | | |
| reset function | Manual, automatic and remote | | |
| trip class | CLASS 5 / 10 (factory set) / 20 / 30 | | |
| adjustable current response value current of the current- dependent overload release | 10 40 A | | |
| tripping time at phase-loss maximum | 3 s | | |
| relative repeat accuracy | 1 % | | |
| product feature protective coating on printed-circuit board | Yes | | |
| number of NC contacts of auxiliary contacts of overload relay | 1 | | |
| number of NO contacts of auxiliary contacts of overload relay | 1 | | |
| operational current of auxiliary contacts of overload relay | | | |
| • at AC at 600 V | 5 A | | |
| • at DC at 250 V | 1 A | | |
| contact rating of auxiliary contacts of overload relay according to UL | 5A@600VAC (B600), 1A@250VDC (R300) | | |
| insulation voltage (Ui) | | | |
| with single-phase operation at AC rated value | 600 V | | |
| | | | |
| • with multi-phase operation at AC rated value | 300 V | | |
| with multi-phase operation at AC rated value Disconnect Switch | 300 V | | |
| <u> </u> | 300 V 60A / 600V | | |
| Disconnect Switch | | | |
| Disconnect Switch response value of switch disconnector | 60A / 600V | | |
| Disconnect Switch response value of switch disconnector design of fuse holder | 60A / 600V Class H fuse clips | | |
| response value of switch disconnector design of fuse holder operating class of the fuse link | 60A / 600V Class H fuse clips | | |
| Disconnect Switch response value of switch disconnector design of fuse holder operating class of the fuse link Enclosure | 60A / 600V Class H fuse clips Class H, J (retrofittable), K and R | | |
| Disconnect Switch response value of switch disconnector design of fuse holder operating class of the fuse link Enclosure degree of protection NEMA rating of the enclosure | GOA / GOOV Class H fuse clips Class H, J (retrofittable), K and R NEMA Type 3R | | |
| Disconnect Switch response value of switch disconnector design of fuse holder operating class of the fuse link Enclosure degree of protection NEMA rating of the enclosure design of the housing | GOA / GOOV Class H fuse clips Class H, J (retrofittable), K and R NEMA Type 3R | | |
| response value of switch disconnector design of fuse holder operating class of the fuse link Enclosure degree of protection NEMA rating of the enclosure design of the housing Standard Control Devices | 60A / 600V Class H fuse clips Class H, J (retrofittable), K and R NEMA Type 3R Weather proof for outdoor use | | |
| Disconnect Switch response value of switch disconnector design of fuse holder operating class of the fuse link Enclosure degree of protection NEMA rating of the enclosure design of the housing Standard Control Devices product component Hand-Off-Auto selector switch | 60A / 600V Class H fuse clips Class H, J (retrofittable), K and R NEMA Type 3R Weather proof for outdoor use | | |
| response value of switch disconnector design of fuse holder operating class of the fuse link Enclosure degree of protection NEMA rating of the enclosure design of the housing Standard Control Devices product component Hand-Off-Auto selector switch type of Hand-Off-Auto selector switch | GOA / 600V Class H fuse clips Class H, J (retrofittable), K and R NEMA Type 3R Weather proof for outdoor use Yes 30mm metal housing with matte finish | | |
| response value of switch disconnector design of fuse holder operating class of the fuse link Enclosure degree of protection NEMA rating of the enclosure design of the housing Standard Control Devices product component Hand-Off-Auto selector switch type of Hand-Off-Auto selector switch product component start push button | GOA / 600V Class H fuse clips Class H, J (retrofittable), K and R NEMA Type 3R Weather proof for outdoor use Yes 30mm metal housing with matte finish Yes | | |
| response value of switch disconnector design of fuse holder operating class of the fuse link Enclosure degree of protection NEMA rating of the enclosure design of the housing Standard Control Devices product component Hand-Off-Auto selector switch type of Hand-Off-Auto selector switch product component start push button type of start push button | Class H fuse clips Class H, J (retrofittable), K and R NEMA Type 3R Weather proof for outdoor use Yes 30mm metal housing with matte finish Yes | | |
| response value of switch disconnector design of fuse holder operating class of the fuse link Enclosure degree of protection NEMA rating of the enclosure design of the housing Standard Control Devices product component Hand-Off-Auto selector switch type of Hand-Off-Auto selector switch product component start push button type of start push button Mounting/wiring | Class H fuse clips Class H, J (retrofittable), K and R NEMA Type 3R Weather proof for outdoor use Yes 30mm metal housing with matte finish Yes 30mm metal housing with matte finish | | |
| response value of switch disconnector design of fuse holder operating class of the fuse link Enclosure degree of protection NEMA rating of the enclosure design of the housing Standard Control Devices product component Hand-Off-Auto selector switch type of Hand-Off-Auto selector switch product component start push button type of start push button Mounting/wiring mounting position | Class H fuse clips Class H, J (retrofittable), K and R NEMA Type 3R Weather proof for outdoor use Yes 30mm metal housing with matte finish Yes 30mm metal housing with matte finish | | |
| response value of switch disconnector design of fuse holder operating class of the fuse link Enclosure degree of protection NEMA rating of the enclosure design of the housing Standard Control Devices product component Hand-Off-Auto selector switch type of Hand-Off-Auto selector switch product component start push button type of start push button Mounting/wiring mounting position fastening method | Class H fuse clips Class H, J (retrofittable), K and R NEMA Type 3R Weather proof for outdoor use Yes 30mm metal housing with matte finish Yes 30mm metal housing with matte finish Vertical Surface mounting and installation | | |
| response value of switch disconnector design of fuse holder operating class of the fuse link Enclosure degree of protection NEMA rating of the enclosure design of the housing Standard Control Devices product component Hand-Off-Auto selector switch type of Hand-Off-Auto selector switch product component start push button type of start push button Mounting/wiring mounting position fastening method type of electrical connection for supply voltage line-side | Class H fuse clips Class H, J (retrofittable), K and R NEMA Type 3R Weather proof for outdoor use Yes 30mm metal housing with matte finish Yes 30mm metal housing with matte finish Vertical Surface mounting and installation Box lug | | |
| response value of switch disconnector design of fuse holder operating class of the fuse link Enclosure degree of protection NEMA rating of the enclosure design of the housing Standard Control Devices product component Hand-Off-Auto selector switch type of Hand-Off-Auto selector switch product component start push button type of start push button Mounting/wiring mounting position fastening method type of electrical connection for supply voltage line-side tightening torque [lbf-in] for supply type of connectable conductor cross-sections at line-side for | Class H fuse clips Class H, J (retrofittable), K and R NEMA Type 3R Weather proof for outdoor use Yes 30mm metal housing with matte finish Yes 30mm metal housing with matte finish Vertical Surface mounting and installation Box lug 35 35 lbf·in | | |
| response value of switch disconnector design of fuse holder operating class of the fuse link Enclosure degree of protection NEMA rating of the enclosure design of the housing Standard Control Devices product component Hand-Off-Auto selector switch type of Hand-Off-Auto selector switch product component start push button type of start push button Mounting/wiring mounting position fastening method type of electrical connection for supply voltage line-side tightening torque [lbf-in] for supply type of connectable conductor cross-sections at line-side for AWG cables single or multi-stranded | Class H fuse clips Class H, J (retrofittable), K and R NEMA Type 3R Weather proof for outdoor use Yes 30mm metal housing with matte finish Yes 30mm metal housing with matte finish Vertical Surface mounting and installation Box lug 35 35 lbf·in 1x (14 2 AWG) | | |
| response value of switch disconnector design of fuse holder operating class of the fuse link Enclosure degree of protection NEMA rating of the enclosure design of the housing Standard Control Devices product component Hand-Off-Auto selector switch type of Hand-Off-Auto selector switch product component start push button type of start push button Mounting/wiring mounting position fastening method type of electrical connection for supply voltage line-side tightening torque [lbf-in] for supply type of connectable conductor cross-sections at line-side for AWG cables single or multi-stranded temperature of the conductor for supply maximum permissible | Class H fuse clips Class H, J (retrofittable), K and R NEMA Type 3R Weather proof for outdoor use Yes 30mm metal housing with matte finish Yes 30mm metal housing with matte finish Vertical Surface mounting and installation Box lug 35 35 lbf·in 1x (14 2 AWG) | | |
| response value of switch disconnector design of fuse holder operating class of the fuse link Enclosure degree of protection NEMA rating of the enclosure design of the housing Standard Control Devices product component Hand-Off-Auto selector switch type of Hand-Off-Auto selector switch product component start push button type of start push button Mounting/wiring mounting position fastening method type of electrical connection for supply voltage line-side tightening torque [lbf-in] for supply type of connectable conductor cross-sections at line-side for AWG cables single or multi-stranded temperature of the conductor for supply material of the conductor for supply | Class H fuse clips Class H, J (retrofittable), K and R NEMA Type 3R Weather proof for outdoor use Yes 30mm metal housing with matte finish Yes 30mm metal housing with matte finish Vertical Surface mounting and installation Box lug 35 35 lbf·in 1x (14 2 AWG) 75 °C AL or CU | | |
| response value of switch disconnector design of fuse holder operating class of the fuse link Enclosure degree of protection NEMA rating of the enclosure design of the housing Standard Control Devices product component Hand-Off-Auto selector switch type of Hand-Off-Auto selector switch product component start push button type of start push button Mounting/wiring mounting position fastening method type of electrical connection for supply voltage line-side tightening torque [lbf-in] for supply type of connectable conductor cross-sections at line-side for AWG cables single or multi-stranded temperature of the conductor for supply type of electrical connection for load-side outgoing feeder | Class H fuse clips Class H, J (retrofittable), K and R NEMA Type 3R Weather proof for outdoor use Yes 30mm metal housing with matte finish Yes 30mm metal housing with matte finish Vertical Surface mounting and installation Box lug 35 35 lbf-in 1x (14 2 AWG) 75 °C AL or CU Screw-type terminals | | |
| response value of switch disconnector design of fuse holder operating class of the fuse link Enclosure degree of protection NEMA rating of the enclosure design of the housing Standard Control Devices product component Hand-Off-Auto selector switch type of Hand-Off-Auto selector switch product component start push button type of start push button Mounting/wiring mounting position fastening method type of electrical connection for supply voltage line-side tightening torque [lbf-in] for supply type of connectable conductor cross-sections at line-side for AWG cables single or multi-stranded temperature of the conductor for supply maximum permissible material of the conductor for supply type of electrical connection for load-side outgoing feeder tightening torque [lbf-in] for load-side outgoing feeder type of connectable conductor cross-sections for AWG cables | Class H fuse clips Class H, J (retrofittable), K and R NEMA Type 3R Weather proof for outdoor use Yes 30mm metal housing with matte finish Yes 30mm metal housing with matte finish Vertical Surface mounting and installation Box lug 35 35 lbf-in 1x (14 2 AWG) 75 °C AL or CU Screw-type terminals 45 45 lbf-in | | |
| response value of switch disconnector design of fuse holder operating class of the fuse link Enclosure degree of protection NEMA rating of the enclosure design of the housing Standard Control Devices product component Hand-Off-Auto selector switch type of Hand-Off-Auto selector switch product component start push button type of start push button Mounting/wiring mounting position fastening method type of electrical connection for supply voltage line-side tightening torque [lbf-in] for supply type of connectable conductor cross-sections at line-side for AWG cables single or multi-stranded temperature of the conductor for supply maximum permissible material of the conductor for load-side outgoing feeder type of connectable conductor cross-sections for AWG cables for load-side outgoing feeder single or multi-stranded temperature of the conductor for load-side outgoing feeder mye of connectable conductor for load-side outgoing feeder mye of connectable conductor for load-side outgoing feeder mye of connectable conductor for load-side outgoing feeder mye maximum permissible | Class H fuse clips Class H, J (retrofittable), K and R NEMA Type 3R Weather proof for outdoor use Yes 30mm metal housing with matte finish Yes 30mm metal housing with matte finish Vertical Surface mounting and installation Box lug 35 35 lbf-in 1x (14 2 AWG) 75 °C AL or CU Screw-type terminals 45 45 lbf-in 1x (14 2 AWG) | | |
| response value of switch disconnector design of fuse holder operating class of the fuse link Enclosure degree of protection NEMA rating of the enclosure design of the housing Standard Control Devices product component Hand-Off-Auto selector switch type of Hand-Off-Auto selector switch product component start push button type of start push button Mounting/wiring mounting position fastening method type of electrical connection for supply voltage line-side tightening torque [lbf-in] for supply type of connectable conductor cross-sections at line-side for AWG cables single or multi-stranded temperature of the conductor for supply type of electrical connection for load-side outgoing feeder type of connectable conductor cross-sections for AWG cables for load-side outgoing feeder single or multi-stranded temperature of the conductor for load-side outgoing feeder | Class H fuse clips Class H, J (retrofittable), K and R NEMA Type 3R Weather proof for outdoor use Yes 30mm metal housing with matte finish Yes 30mm metal housing with matte finish Vertical Surface mounting and installation Box lug 35 35 lbf-in 1x (14 2 AWG) 75 °C AL or CU Screw-type terminals 45 45 lbf-in 1x (14 2 AWG) | | |

| type of connectable conductor cross-sections of magnet coil for AWG cables single or multi-stranded | 2x (16 12 AWG) | | |
|---|---|--|--|
| temperature of the conductor at magnet coil maximum permissible | 75 °C | | |
| material of the conductor at magnet coil | CU | | |
| type of electrical connection at contactor for auxiliary contacts | Screw-type terminals | | |
| tightening torque [lbf·in] at contactor for auxiliary contacts | 10 15 lbf-in | | |
| type of connectable conductor cross-sections at contactor for AWG cables for auxiliary contacts single or multi-stranded | 1x (12 AWG), 2x (16 14 AWG), 2x (18 16 AWG) | | |
| temperature of the conductor at contactor for auxiliary contacts maximum permissible | 75 °C | | |
| material of the conductor at contactor for auxiliary contacts | CU | | |
| type of electrical connection at overload relay for auxiliary contacts | Screw-type terminals | | |
| tightening torque [lbf·in] at overload relay for auxiliary contacts | 7 10 lbf·in | | |
| type of connectable conductor cross-sections at overload relay for AWG cables for auxiliary contacts single or multi-stranded | 2x (20 14 AWG) | | |
| temperature of the conductor at overload relay for auxiliary contacts maximum permissible | 75 °C | | |
| material of the conductor at overload relay for auxiliary contacts | CU | | |
| Short-circuit current rating | | | |
| design of the fuse link for short-circuit protection of the main circuit required | 10kA@600V (Class H or K); 100kA@600V (Class R or J) | | |
| certificate of suitability | NEMA ICS 2; UL 508 | | |
| Further information | | | |

Industrial Controls - Product Overview (Catalogs, Brochures,...)

www.usa.siemens.com/iccatalog

Industry Mall (Online ordering system)

https://mall.industry.siemens.com/mall/en/us/Catalog/product?mlfb=US2:87EUE60C

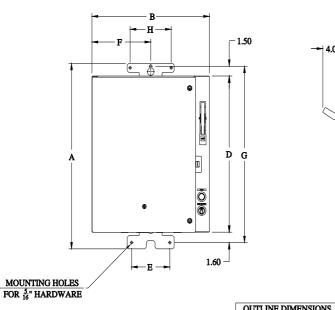
Service&Support (Manuals, Certificates, Characteristics, FAQs,...)

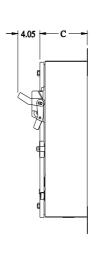
https://support.industry.siemens.com/cs/US/en/ps/US2:87EUE60C

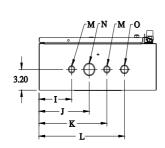
Image database (product images, 2D dimension drawings, 3D models, device circuit diagrams, EPLAN macros, ...) http://www.automation.siemens.com/bilddb/cax_de.aspx?mlfb=US2:87EUE60C&lang=en

Certificates/approvals

https://support.industry.siemens.com/cs/US/en/ps/US2:87EUE60C/certificate

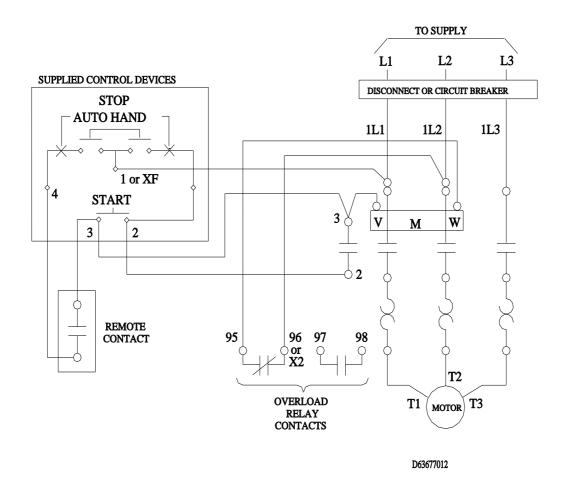






| OUTLIN | IE DIMEN | SIONS | | | | | | |
|-------------------|----------|---------|-------|---------|-----------|-----------|--|--|
| Α | В | С | | | | | | |
| 28.50 | 20.00 | 8.06 | | | | | | |
| MOUNT | ING DIM | ENSIONS | | | | | | |
| D | Е | F | G | H | | | | |
| 24.00 | 6.50 | 10.00 | 27.10 | 7.00 | | | | |
| CONDUIT KNOCKOUTS | | | | | | | | |
| I | J | K | L | M | N | 0 | | |
| 5.50 | 8.50 | 11.50 | 14.50 | 1.12875 | 1.96-1.71 | 1.35-1.12 | | |

A5E51602383A/E87010A0546-T005-A4



last modified: 1/25/2022 🖸