## **SIEMENS**

Data sheet US2:87DUD6LD



Pump control panel, Size 1, Three phase full voltage, Solid-state overload relay, OLR amp range 5.5-22A, 208VAC 60Hz coil, Standard type contactor, 30A fusible disconnect, 30A/250V fuse clip, HOA Sel Sw. <(>&<)> Start P.B., Enclosure NEMA type 3/3R, Weather proof outdoor use

product brand name	Class 87			
design of the product	Pump control panel with fused disconnect switch			
special product feature	ESP200 overload relay			
General technical data				
weight [lb]	47 lb			
Height x Width x Depth [in]	29 × 20 × 8 in			
touch protection against electrical shock	NA for enclosed products			
installation altitude [ft] at height above sea level maximum	6560 ft			
ambient temperature [°F]				
during storage	-22 +149 °F			
<ul><li>during operation</li></ul>	-4 +104 °F			
ambient temperature				
<ul> <li>during storage</li> </ul>	-30 +65 °C			
during operation	-20 +40 °C			
country of origin	USA			
Horsepower ratings				
yielded mechanical performance [hp] for 3-phase AC motor				
<ul><li>at 200/208 V rated value</li></ul>	3 hp			
<ul><li>at 220/230 V rated value</li></ul>	3 hp			
• at 460/480 V rated value	0 hp			
• at 575/600 V rated value	0 hp			
Contactor				
size of contactor	NEMA controller size 1			
number of NO contacts for main contacts	3			
operating voltage for main current circuit at AC at 60 Hz maximum	240 V			
operational current at AC at 600 V rated value	27 A			
mechanical service life (operating cycles) of the main contacts typical	10000000			
Auxiliary contact				
number of NC contacts at contactor for auxiliary contacts	0			
number of NO contacts at contactor for auxiliary contacts	1			
number of total auxiliary contacts maximum	8			
contact rating of auxiliary contacts of contactor according to UL	10A@600VAC (A600), 5A@600VDC (P600)			
Coil				
type of voltage of the control supply voltage	AC			
control supply voltage				
<ul> <li>at DC rated value</li> </ul>	0 0 V			
<ul> <li>at AC at 50 Hz rated value</li> </ul>	0 0 V			
at AC at 60 Hz rated value	208 208 V			
holding power at AC minimum	8.6 W			

annament niels um neusen of account acti at A.O.	240 \/A		
apparent pick-up power of magnet coil at AC	218 VA		
operating range factor control supply voltage rated value of magnet coil	0.85 1.1		
percental drop-out voltage of magnet coil related to the input voltage	50 %		
ON-delay time	19 29 ms		
OFF-delay time	10 24 ms		
Overload relay			
product function			
overload protection	Yes		
phase failure detection	Yes		
asymmetry detection	Yes		
ground fault detection	Yes		
• test function	Yes		
external reset	Yes		
reset function	Manual, automatic and remote		
trip class	CLASS 5 / 10 (factory set) / 20 / 30		
adjustable current response value current of the current- dependent overload release	5.5 22 A		
tripping time at phase-loss maximum	3 s		
relative repeat accuracy	1 %		
product feature protective coating on printed-circuit board	Yes		
number of NC contacts of auxiliary contacts of overload relay	1		
number of NO contacts of auxiliary contacts of overload relay	1		
operational current of auxiliary contacts of overload relay			
• at AC at 600 V	5 A		
• at DC at 250 V	1 A		
contact rating of auxiliary contacts of overload relay according to UL	5A@600VAC (B600), 1A@250VDC (R300)		
insulation voltage (Ui)			
<ul> <li>with single-phase operation at AC rated value</li> </ul>	600 V		
<ul> <li>with multi-phase operation at AC rated value</li> </ul>	300 V		
Disconnect Switch			
Disconnect Switch response value of switch disconnector	30A / 250V		
response value of switch disconnector	30A / 250V		
response value of switch disconnector design of fuse holder	30A / 250V Class H fuse clips		
response value of switch disconnector design of fuse holder operating class of the fuse link	30A / 250V Class H fuse clips		
response value of switch disconnector design of fuse holder operating class of the fuse link Enclosure	30A / 250V Class H fuse clips Class H, K and R		
response value of switch disconnector design of fuse holder operating class of the fuse link Enclosure degree of protection NEMA rating of the enclosure	30A / 250V Class H fuse clips Class H, K and R  NEMA Type 3R		
response value of switch disconnector design of fuse holder operating class of the fuse link Enclosure degree of protection NEMA rating of the enclosure design of the housing	30A / 250V Class H fuse clips Class H, K and R  NEMA Type 3R		
response value of switch disconnector design of fuse holder operating class of the fuse link Enclosure degree of protection NEMA rating of the enclosure design of the housing Standard Control Devices	30A / 250V Class H fuse clips Class H, K and R  NEMA Type 3R Weather proof for outdoor use		
response value of switch disconnector design of fuse holder operating class of the fuse link  Enclosure degree of protection NEMA rating of the enclosure design of the housing  Standard Control Devices product component Hand-Off-Auto selector switch	30A / 250V Class H fuse clips Class H, K and R  NEMA Type 3R Weather proof for outdoor use		
response value of switch disconnector design of fuse holder operating class of the fuse link  Enclosure degree of protection NEMA rating of the enclosure design of the housing  Standard Control Devices product component Hand-Off-Auto selector switch type of Hand-Off-Auto selector switch	30A / 250V Class H fuse clips Class H, K and R  NEMA Type 3R Weather proof for outdoor use  Yes 30mm metal housing with matte finish		
response value of switch disconnector design of fuse holder operating class of the fuse link  Enclosure degree of protection NEMA rating of the enclosure design of the housing  Standard Control Devices product component Hand-Off-Auto selector switch type of Hand-Off-Auto selector switch product component start push button	30A / 250V Class H fuse clips Class H, K and R  NEMA Type 3R Weather proof for outdoor use  Yes 30mm metal housing with matte finish Yes		
response value of switch disconnector design of fuse holder operating class of the fuse link  Enclosure degree of protection NEMA rating of the enclosure design of the housing  Standard Control Devices product component Hand-Off-Auto selector switch type of Hand-Off-Auto selector switch product component start push button type of start push button	30A / 250V Class H fuse clips Class H, K and R  NEMA Type 3R Weather proof for outdoor use  Yes 30mm metal housing with matte finish Yes		
response value of switch disconnector design of fuse holder operating class of the fuse link  Enclosure degree of protection NEMA rating of the enclosure design of the housing  Standard Control Devices product component Hand-Off-Auto selector switch type of Hand-Off-Auto selector switch product component start push button type of start push button  Mounting/wiring	30A / 250V Class H fuse clips Class H, K and R  NEMA Type 3R Weather proof for outdoor use  Yes 30mm metal housing with matte finish Yes 30mm metal housing with matte finish		
response value of switch disconnector design of fuse holder operating class of the fuse link  Enclosure degree of protection NEMA rating of the enclosure design of the housing  Standard Control Devices product component Hand-Off-Auto selector switch type of Hand-Off-Auto selector switch product component start push button type of start push button  Mounting/wiring mounting position	30A / 250V Class H fuse clips Class H, K and R  NEMA Type 3R Weather proof for outdoor use  Yes 30mm metal housing with matte finish Yes 30mm metal housing with matte finish Vertical		
response value of switch disconnector design of fuse holder operating class of the fuse link  Enclosure  degree of protection NEMA rating of the enclosure design of the housing  Standard Control Devices product component Hand-Off-Auto selector switch type of Hand-Off-Auto selector switch product component start push button type of start push button  Mounting/wiring mounting position fastening method	30A / 250V Class H fuse clips Class H, K and R  NEMA Type 3R Weather proof for outdoor use  Yes 30mm metal housing with matte finish Yes 30mm metal housing with matte finish  Vertical Surface mounting and installation		
response value of switch disconnector design of fuse holder operating class of the fuse link  Enclosure degree of protection NEMA rating of the enclosure design of the housing  Standard Control Devices product component Hand-Off-Auto selector switch type of Hand-Off-Auto selector switch product component start push button type of start push button  Mounting/wiring mounting position fastening method type of electrical connection for supply voltage line-side	30A / 250V Class H fuse clips Class H, K and R  NEMA Type 3R Weather proof for outdoor use  Yes 30mm metal housing with matte finish Yes 30mm metal housing with matte finish  Vertical Surface mounting and installation Box lug		
response value of switch disconnector design of fuse holder operating class of the fuse link  Enclosure degree of protection NEMA rating of the enclosure design of the housing  Standard Control Devices product component Hand-Off-Auto selector switch type of Hand-Off-Auto selector switch product component start push button type of start push button  Mounting/wiring mounting position fastening method type of electrical connection for supply voltage line-side tightening torque [lbf-in] for supply type of connectable conductor cross-sections at line-side for	30A / 250V Class H fuse clips Class H, K and R  NEMA Type 3R Weather proof for outdoor use  Yes 30mm metal housing with matte finish Yes 30mm metal housing with matte finish  Vertical Surface mounting and installation Box lug 35 35 lbf·in		
response value of switch disconnector design of fuse holder operating class of the fuse link  Enclosure degree of protection NEMA rating of the enclosure design of the housing  Standard Control Devices product component Hand-Off-Auto selector switch type of Hand-Off-Auto selector switch product component start push button type of start push button  Mounting/wiring mounting position fastening method type of electrical connection for supply voltage line-side tightening torque [lbf-in] for supply type of connectable conductor cross-sections at line-side for AWG cables single or multi-stranded	30A / 250V Class H fuse clips Class H, K and R  NEMA Type 3R Weather proof for outdoor use  Yes 30mm metal housing with matte finish Yes 30mm metal housing with matte finish  Vertical Surface mounting and installation Box lug 35 35 lbf·in 1x (14 2 AWG)		
response value of switch disconnector design of fuse holder operating class of the fuse link  Enclosure degree of protection NEMA rating of the enclosure design of the housing  Standard Control Devices product component Hand-Off-Auto selector switch type of Hand-Off-Auto selector switch product component start push button type of start push button  Mounting/wiring mounting position fastening method type of electrical connection for supply voltage line-side tightening torque [lbf-in] for supply type of connectable conductor cross-sections at line-side for AWG cables single or multi-stranded temperature of the conductor for supply maximum permissible	30A / 250V Class H fuse clips Class H, K and R  NEMA Type 3R Weather proof for outdoor use  Yes 30mm metal housing with matte finish Yes 30mm metal housing with matte finish  Vertical Surface mounting and installation Box lug 35 35 lbf·in 1x (14 2 AWG)  75 °C		
response value of switch disconnector design of fuse holder operating class of the fuse link  Enclosure  degree of protection NEMA rating of the enclosure design of the housing  Standard Control Devices  product component Hand-Off-Auto selector switch type of Hand-Off-Auto selector switch product component start push button type of start push button  Mounting/wiring  mounting position fastening method type of electrical connection for supply voltage line-side tightening torque [lbf-in] for supply type of connectable conductor cross-sections at line-side for AWG cables single or multi-stranded temperature of the conductor for supply material of the conductor for supply	30A / 250V Class H fuse clips Class H, K and R  NEMA Type 3R Weather proof for outdoor use  Yes 30mm metal housing with matte finish Yes 30mm metal housing with matte finish  Vertical Surface mounting and installation Box lug 35 35 lbf in 1x (14 2 AWG)  75 °C AL or CU		
response value of switch disconnector design of fuse holder operating class of the fuse link  Enclosure degree of protection NEMA rating of the enclosure design of the housing  Standard Control Devices product component Hand-Off-Auto selector switch type of Hand-Off-Auto selector switch product component start push button type of start push button  Mounting/wiring mounting position fastening method type of electrical connection for supply voltage line-side tightening torque [lbf-in] for supply type of connectable conductor cross-sections at line-side for AWG cables single or multi-stranded temperature of the conductor for supply type of electrical connection for load-side outgoing feeder	30A / 250V Class H fuse clips Class H, K and R  NEMA Type 3R Weather proof for outdoor use  Yes 30mm metal housing with matte finish Yes 30mm metal housing with matte finish  Vertical Surface mounting and installation Box lug 35 35 lbf-in 1x (14 2 AWG)  75 °C AL or CU Screw-type terminals		
response value of switch disconnector design of fuse holder operating class of the fuse link  Enclosure  degree of protection NEMA rating of the enclosure design of the housing  Standard Control Devices  product component Hand-Off-Auto selector switch type of Hand-Off-Auto selector switch product component start push button type of start push button  Mounting/wiring mounting position fastening method type of electrical connection for supply voltage line-side tightening torque [lbf-in] for supply  type of connectable conductor cross-sections at line-side for AWG cables single or multi-stranded temperature of the conductor for supply maximum permissible material of the conductor for supply type of electrical connection for load-side outgoing feeder tightening torque [lbf-in] for load-side outgoing feeder	30A / 250V Class H fuse clips Class H, K and R  NEMA Type 3R Weather proof for outdoor use  Yes 30mm metal housing with matte finish Yes 30mm metal housing with matte finish  Vertical Surface mounting and installation Box lug 35 35 lbf-in 1x (14 2 AWG)  75 °C AL or CU Screw-type terminals 35 35 lbf-in		
response value of switch disconnector design of fuse holder operating class of the fuse link  Enclosure  degree of protection NEMA rating of the enclosure design of the housing  Standard Control Devices  product component Hand-Off-Auto selector switch type of Hand-Off-Auto selector switch product component start push button type of start push button  Mounting/wiring mounting position fastening method type of electrical connection for supply voltage line-side tightening torque [lbf-in] for supply  type of connectable conductor cross-sections at line-side for AWG cables single or multi-stranded temperature of the conductor for supply type of electrical connection for load-side outgoing feeder tightening torque [lbf-in] for load-side outgoing feeder type of connectable conductor cross-sections for AWG cables for load-side outgoing feeder single or multi-stranded temperature of the conductor for load-side outgoing feeder	30A / 250V Class H fuse clips Class H, K and R  NEMA Type 3R Weather proof for outdoor use  Yes 30mm metal housing with matte finish Yes 30mm metal housing with matte finish  Vertical Surface mounting and installation Box lug 35 35 lbf-in 1x (14 2 AWG)  75 °C AL or CU Screw-type terminals 35 35 lbf-in 1x (14 2 AWG)		
response value of switch disconnector design of fuse holder operating class of the fuse link  Enclosure degree of protection NEMA rating of the enclosure design of the housing  Standard Control Devices product component Hand-Off-Auto selector switch type of Hand-Off-Auto selector switch product component start push button type of start push button  Mounting/wiring mounting position fastening method type of electrical connection for supply voltage line-side tightening torque [lbf-in] for supply type of connectable conductor cross-sections at line-side for AWG cables single or multi-stranded temperature of the conductor for supply maximum permissible material of the conductor for supply type of electrical connection for load-side outgoing feeder tightening torque [lbf-in] for load-side outgoing feeder type of connectable conductor cross-sections for AWG cables for load-side outgoing feeder single or multi-stranded temperature of the conductor for load-side outgoing feeder maximum permissible	30A / 250V Class H fuse clips Class H, K and R  NEMA Type 3R Weather proof for outdoor use  Yes 30mm metal housing with matte finish Yes 30mm metal housing with matte finish  Vertical Surface mounting and installation Box lug 35 35 lbf-in 1x (14 2 AWG)  75 °C AL or CU Screw-type terminals 35 35 lbf-in 1x (14 2 AWG)		

type of connectable conductor cross-sections of magnet coil for AWG cables single or multi-stranded	2x (16 12 AWG)		
temperature of the conductor at magnet coil maximum permissible	75 °C		
material of the conductor at magnet coil	CU		
type of electrical connection at contactor for auxiliary contacts	Screw-type terminals		
tightening torque [lbf·in] at contactor for auxiliary contacts	10 15 lbf·in		
type of connectable conductor cross-sections at contactor for AWG cables for auxiliary contacts single or multi-stranded	1x (12 AWG), 2x (16 14 AWG), 2x (18 16 AWG)		
temperature of the conductor at contactor for auxiliary contacts maximum permissible	75 °C		
material of the conductor at contactor for auxiliary contacts	CU		
type of electrical connection at overload relay for auxiliary contacts	Screw-type terminals		
tightening torque [lbf·in] at overload relay for auxiliary contacts	7 10 lbf·in		
type of connectable conductor cross-sections at overload relay for AWG cables for auxiliary contacts single or multi-stranded	2x (20 14 AWG)		
temperature of the conductor at overload relay for auxiliary contacts maximum permissible	75 °C		
material of the conductor at overload relay for auxiliary contacts	CU		
Short-circuit current rating			
design of the fuse link for short-circuit protection of the main circuit required	10kA@600V (Class H or K); 100kA@600V (Class R or J)		
certificate of suitability	NEMA ICS 2; UL 508		
Further information			

Industrial Controls - Product Overview (Catalogs, Brochures,...)

www.usa.siemens.com/iccatalog

Industry Mall (Online ordering system)

https://mall.industry.siemens.com/mall/en/us/Catalog/product?mlfb=US2:87DUD6LD

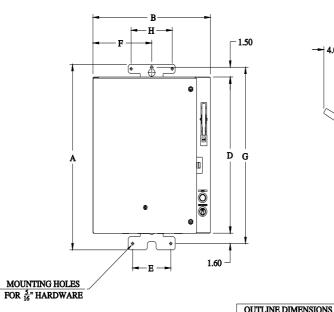
Service&Support (Manuals, Certificates, Characteristics, FAQs,...)

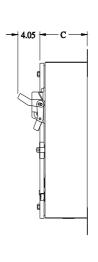
https://support.industry.siemens.com/cs/US/en/ps/US2:87DUD6LD

Image database (product images, 2D dimension drawings, 3D models, device circuit diagrams, EPLAN macros, ...) <a href="http://www.automation.siemens.com/bilddb/cax\_de.aspx?mlfb=US2:87DUD6LD&lang=en">http://www.automation.siemens.com/bilddb/cax\_de.aspx?mlfb=US2:87DUD6LD&lang=en</a>

Certificates/approvals

https://support.industry.siemens.com/cs/US/en/ps/US2:87DUD6LD/certificate

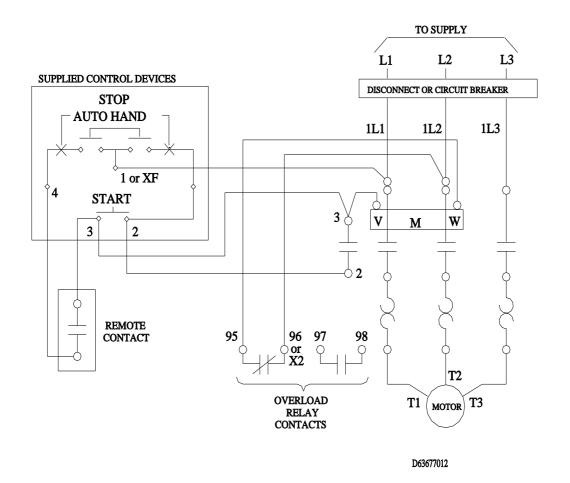




3.20 1

OUILE		PIONP					
A	В	C					
28.50	20.00	8.06					
MOUNT	ING DIM	ENSIONS					
D	Е	F	G	H			
24.00	6.50	10.00	27.10	7.00			
CONDUIT KNOCKOUTS							
I	J	K	L	M	N	0	
5.50	8.50	11.50	14.50	1.12875	1.96-1.71	1.35-1.12	

A5E51602383A/E87010A0546-T005-A4



last modified: 1/8/2022 🖸