SIEMENS

Data sheet US2:87EUE6FA



Pump control panel, Size 1 3/4, Three phase full voltage, Solid-state overload relay, OLR amp range 10-40A, 110-120/220-240VAC 60Hz coil, Standard type contactor, 30A fusible disconnect, 30A/600V fuse clip, HOA Sel Sw. <(>&<)> Start P.B., Enclosure NEMA type 3/3R, Weather proof outdoor use

product brand name	Class 87			
design of the product	Pump control panel with fused disconnect switch			
special product feature	Half-size controller; ESP200 overload relay; Dual voltage coil			
General technical data				
weight [lb]	47 lb			
Height x Width x Depth [in]	29 × 20 × 8 in			
touch protection against electrical shock	NA for enclosed products			
installation altitude [ft] at height above sea level maximum	6560 ft			
ambient temperature [°F]				
during storage	-22 +149 °F			
during operation	-4 +104 °F			
ambient temperature				
during storage	-30 +65 °C			
during operation	-20 +40 °C			
country of origin	USA			
Horsepower ratings				
yielded mechanical performance [hp] for 3-phase AC motor				
• at 200/208 V rated value	0 hp			
• at 220/230 V rated value	0 hp			
• at 460/480 V rated value	15 hp			
• at 575/600 V rated value	15 hp			
Contactor				
size of contactor	Controller half size 1 3/4			
number of NO contacts for main contacts	3			
operating voltage for main current circuit at AC at 60 Hz maximum	600 V			
operational current at AC at 600 V rated value	40 A			
mechanical service life (operating cycles) of the main contacts typical	10000000			
Auxiliary contact				
number of NC contacts at contactor for auxiliary contacts	0			
number of NO contacts at contactor for auxiliary contacts	1			
number of total auxiliary contacts maximum	8			
contact rating of auxiliary contacts of contactor according to UL	10A@600VAC (A600), 5A@600VDC (P600)			
Coil				
type of voltage of the control supply voltage	AC			
control supply voltage				
at DC rated value	0 0 V			
• at AC at 50 Hz rated value	0 0 V			
at AC at 60 Hz rated value	110 240 V			
holding power at AC minimum	8.6 W			

annount niels un neuron of months of all of A.O.	240.1/4				
apparent pick-up power of magnet coil at AC	218 VA				
operating range factor control supply voltage rated value of magnet coil	0.85 1.1				
percental drop-out voltage of magnet coil related to the input voltage	50 %				
ON-delay time	19 29 ms				
OFF-delay time	10 24 ms				
Overload relay					
product function					
overload protection	Yes				
phase failure detection	Yes				
asymmetry detection	Yes				
ground fault detection	Yes				
• test function	Yes				
external reset	Yes				
reset function	Manual, automatic and remote				
trip class	CLASS 5 / 10 (factory set) / 20 / 30				
adjustable current response value current of the current- dependent overload release	10 40 A				
tripping time at phase-loss maximum	3 s				
relative repeat accuracy	1 %				
product feature protective coating on printed-circuit board	Yes				
number of NC contacts of auxiliary contacts of overload relay	1				
number of NO contacts of auxiliary contacts of overload relay	1				
operational current of auxiliary contacts of overload relay					
• at AC at 600 V	5 A				
• at DC at 250 V	1 A				
contact rating of auxiliary contacts of overload relay according to UL	5A@600VAC (B600), 1A@250VDC (R300)				
insulation voltage (Ui)					
 with single-phase operation at AC rated value 	600 V				
 with multi-phase operation at AC rated value 	300 V				
with multi-phase operation at AC rated value Disconnect Switch	300 V				
	30A / 600V				
Disconnect Switch					
Disconnect Switch response value of switch disconnector	30A / 600V				
Disconnect Switch response value of switch disconnector design of fuse holder	30A / 600V Class H fuse clips				
response value of switch disconnector design of fuse holder operating class of the fuse link	30A / 600V Class H fuse clips				
response value of switch disconnector design of fuse holder operating class of the fuse link Enclosure	30A / 600V Class H fuse clips Class H, J (retrofittable), K and R				
response value of switch disconnector design of fuse holder operating class of the fuse link Enclosure degree of protection NEMA rating of the enclosure	30A / 600V Class H fuse clips Class H, J (retrofittable), K and R NEMA Type 3R				
Disconnect Switch response value of switch disconnector design of fuse holder operating class of the fuse link Enclosure degree of protection NEMA rating of the enclosure design of the housing	30A / 600V Class H fuse clips Class H, J (retrofittable), K and R NEMA Type 3R				
response value of switch disconnector design of fuse holder operating class of the fuse link Enclosure degree of protection NEMA rating of the enclosure design of the housing Standard Control Devices	30A / 600V Class H fuse clips Class H, J (retrofittable), K and R NEMA Type 3R Weather proof for outdoor use				
response value of switch disconnector design of fuse holder operating class of the fuse link Enclosure degree of protection NEMA rating of the enclosure design of the housing Standard Control Devices product component Hand-Off-Auto selector switch	30A / 600V Class H fuse clips Class H, J (retrofittable), K and R NEMA Type 3R Weather proof for outdoor use				
response value of switch disconnector design of fuse holder operating class of the fuse link Enclosure degree of protection NEMA rating of the enclosure design of the housing Standard Control Devices product component Hand-Off-Auto selector switch type of Hand-Off-Auto selector switch	30A / 600V Class H fuse clips Class H, J (retrofittable), K and R NEMA Type 3R Weather proof for outdoor use Yes 30mm metal housing with matte finish				
response value of switch disconnector design of fuse holder operating class of the fuse link Enclosure degree of protection NEMA rating of the enclosure design of the housing Standard Control Devices product component Hand-Off-Auto selector switch type of Hand-Off-Auto selector switch product component start push button	30A / 600V Class H fuse clips Class H, J (retrofittable), K and R NEMA Type 3R Weather proof for outdoor use Yes 30mm metal housing with matte finish Yes				
response value of switch disconnector design of fuse holder operating class of the fuse link Enclosure degree of protection NEMA rating of the enclosure design of the housing Standard Control Devices product component Hand-Off-Auto selector switch type of Hand-Off-Auto selector switch product component start push button type of start push button	30A / 600V Class H fuse clips Class H, J (retrofittable), K and R NEMA Type 3R Weather proof for outdoor use Yes 30mm metal housing with matte finish Yes				
response value of switch disconnector design of fuse holder operating class of the fuse link Enclosure degree of protection NEMA rating of the enclosure design of the housing Standard Control Devices product component Hand-Off-Auto selector switch type of Hand-Off-Auto selector switch product component start push button type of start push button Mounting/wiring	30A / 600V Class H fuse clips Class H, J (retrofittable), K and R NEMA Type 3R Weather proof for outdoor use Yes 30mm metal housing with matte finish Yes 30mm metal housing with matte finish				
response value of switch disconnector design of fuse holder operating class of the fuse link Enclosure degree of protection NEMA rating of the enclosure design of the housing Standard Control Devices product component Hand-Off-Auto selector switch type of Hand-Off-Auto selector switch product component start push button type of start push button Mounting/wiring mounting position	30A / 600V Class H fuse clips Class H, J (retrofittable), K and R NEMA Type 3R Weather proof for outdoor use Yes 30mm metal housing with matte finish Yes 30mm metal housing with matte finish Vertical				
response value of switch disconnector design of fuse holder operating class of the fuse link Enclosure degree of protection NEMA rating of the enclosure design of the housing Standard Control Devices product component Hand-Off-Auto selector switch type of Hand-Off-Auto selector switch product component start push button type of start push button Mounting/wiring mounting position fastening method	30A / 600V Class H fuse clips Class H, J (retrofittable), K and R NEMA Type 3R Weather proof for outdoor use Yes 30mm metal housing with matte finish Yes 30mm metal housing with matte finish Vertical Surface mounting and installation				
response value of switch disconnector design of fuse holder operating class of the fuse link Enclosure degree of protection NEMA rating of the enclosure design of the housing Standard Control Devices product component Hand-Off-Auto selector switch type of Hand-Off-Auto selector switch product component start push button type of start push button Mounting/wiring mounting position fastening method type of electrical connection for supply voltage line-side	30A / 600V Class H fuse clips Class H, J (retrofittable), K and R NEMA Type 3R Weather proof for outdoor use Yes 30mm metal housing with matte finish Yes 30mm metal housing with matte finish Vertical Surface mounting and installation Box lug				
response value of switch disconnector design of fuse holder operating class of the fuse link Enclosure degree of protection NEMA rating of the enclosure design of the housing Standard Control Devices product component Hand-Off-Auto selector switch type of Hand-Off-Auto selector switch product component start push button type of start push button Mounting/wiring mounting position fastening method type of electrical connection for supply voltage line-side tightening torque [lbf-in] for supply	30A / 600V Class H fuse clips Class H, J (retrofittable), K and R NEMA Type 3R Weather proof for outdoor use Yes 30mm metal housing with matte finish Yes 30mm metal housing with matte finish Vertical Surface mounting and installation Box lug 35 35 lbf·in				
response value of switch disconnector design of fuse holder operating class of the fuse link Enclosure degree of protection NEMA rating of the enclosure design of the housing Standard Control Devices product component Hand-Off-Auto selector switch type of Hand-Off-Auto selector switch product component start push button type of start push button Mounting/wiring mounting position fastening method type of electrical connection for supply voltage line-side tightening torque [lbf-in] for supply type of connectable conductor cross-sections at line-side for AWG cables single or multi-stranded	30A / 600V Class H fuse clips Class H, J (retrofittable), K and R NEMA Type 3R Weather proof for outdoor use Yes 30mm metal housing with matte finish Yes 30mm metal housing with matte finish Vertical Surface mounting and installation Box lug 35 35 lbf·in 1x (14 2 AWG)				
response value of switch disconnector design of fuse holder operating class of the fuse link Enclosure degree of protection NEMA rating of the enclosure design of the housing Standard Control Devices product component Hand-Off-Auto selector switch type of Hand-Off-Auto selector switch product component start push button type of start push button Mounting/wiring mounting position fastening method type of electrical connection for supply voltage line-side tightening torque [lbf-in] for supply type of connectable conductor cross-sections at line-side for AWG cables single or multi-stranded temperature of the conductor for supply maximum permissible	30A / 600V Class H fuse clips Class H, J (retrofittable), K and R NEMA Type 3R Weather proof for outdoor use Yes 30mm metal housing with matte finish Yes 30mm metal housing with matte finish Vertical Surface mounting and installation Box lug 35 35 lbf·in 1x (14 2 AWG)				
response value of switch disconnector design of fuse holder operating class of the fuse link Enclosure degree of protection NEMA rating of the enclosure design of the housing Standard Control Devices product component Hand-Off-Auto selector switch type of Hand-Off-Auto selector switch product component start push button type of start push button Mounting/wiring mounting position fastening method type of electrical connection for supply voltage line-side tightening torque [lbf-in] for supply type of connectable conductor cross-sections at line-side for AWG cables single or multi-stranded temperature of the conductor for supply material of the conductor for supply	30A / 600V Class H fuse clips Class H, J (retrofittable), K and R NEMA Type 3R Weather proof for outdoor use Yes 30mm metal housing with matte finish Yes 30mm metal housing with matte finish Vertical Surface mounting and installation Box lug 35 35 lbf·in 1x (14 2 AWG) 75 °C AL or CU				
response value of switch disconnector design of fuse holder operating class of the fuse link Enclosure degree of protection NEMA rating of the enclosure design of the housing Standard Control Devices product component Hand-Off-Auto selector switch type of Hand-Off-Auto selector switch product component start push button type of start push button Mounting/wiring mounting position fastening method type of electrical connection for supply voltage line-side tightening torque [lbf-in] for supply type of connectable conductor cross-sections at line-side for AWG cables single or multi-stranded temperature of the conductor for supply type of electrical connection for load-side outgoing feeder	30A / 600V Class H fuse clips Class H, J (retrofittable), K and R NEMA Type 3R Weather proof for outdoor use Yes 30mm metal housing with matte finish Yes 30mm metal housing with matte finish Vertical Surface mounting and installation Box lug 35 35 lbf-in 1x (14 2 AWG) 75 °C AL or CU Screw-type terminals				
response value of switch disconnector design of fuse holder operating class of the fuse link Enclosure degree of protection NEMA rating of the enclosure design of the housing Standard Control Devices product component Hand-Off-Auto selector switch type of Hand-Off-Auto selector switch product component start push button type of start push button Mounting/wiring mounting position fastening method type of electrical connection for supply voltage line-side tightening torque [lbf-in] for supply type of connectable conductor cross-sections at line-side for AWG cables single or multi-stranded temperature of the conductor for supply maximum permissible material of the conductor for supply type of electrical connection for load-side outgoing feeder tightening torque [lbf-in] for load-side outgoing feeder	30A / 600V Class H fuse clips Class H, J (retrofittable), K and R NEMA Type 3R Weather proof for outdoor use Yes 30mm metal housing with matte finish Yes 30mm metal housing with matte finish Vertical Surface mounting and installation Box lug 35 35 lbf-in 1x (14 2 AWG) 75 °C AL or CU Screw-type terminals 45 45 lbf-in				
response value of switch disconnector design of fuse holder operating class of the fuse link Enclosure degree of protection NEMA rating of the enclosure design of the housing Standard Control Devices product component Hand-Off-Auto selector switch type of Hand-Off-Auto selector switch product component start push button type of start push button Mounting/wiring mounting position fastening method type of electrical connection for supply voltage line-side tightening torque [lbf-in] for supply type of connectable conductor cross-sections at line-side for AWG cables single or multi-stranded temperature of the conductor for supply type of electrical connection for load-side outgoing feeder tightening torque [lbf-in] for load-side outgoing feeder type of connectable conductor cross-sections for AWG cables for load-side outgoing feeder	30A / 600V Class H fuse clips Class H, J (retrofittable), K and R NEMA Type 3R Weather proof for outdoor use Yes 30mm metal housing with matte finish Yes 30mm metal housing with matte finish Vertical Surface mounting and installation Box lug 35 35 lbf-in 1x (14 2 AWG) 75 °C AL or CU Screw-type terminals 45 45 lbf-in 1x (14 2 AWG)				
response value of switch disconnector design of fuse holder operating class of the fuse link Enclosure degree of protection NEMA rating of the enclosure design of the housing Standard Control Devices product component Hand-Off-Auto selector switch type of Hand-Off-Auto selector switch product component start push button type of start push button Mounting/wiring mounting position fastening method type of electrical connection for supply voltage line-side tightening torque [lbf-in] for supply type of connectable conductor cross-sections at line-side for AWG cables single or multi-stranded temperature of the conductor for supply maximum permissible material of the conductor for load-side outgoing feeder type of connectable conductor cross-sections for AWG cables for load-side outgoing feeder single or multi-stranded temperature of the conductor for load-side outgoing feeder myse of connectable conductor for load-side outgoing feeder	30A / 600V Class H fuse clips Class H, J (retrofittable), K and R NEMA Type 3R Weather proof for outdoor use Yes 30mm metal housing with matte finish Yes 30mm metal housing with matte finish Vertical Surface mounting and installation Box lug 35 35 lbf-in 1x (14 2 AWG) 75 °C AL or CU Screw-type terminals 45 45 lbf-in 1x (14 2 AWG)				

type of connectable conductor cross-sections of magnet coil for AWG cables single or multi-stranded	2x (16 12 AWG)			
temperature of the conductor at magnet coil maximum permissible	75 °C			
material of the conductor at magnet coil	CU			
type of electrical connection at contactor for auxiliary contacts	Screw-type terminals			
tightening torque [lbf·in] at contactor for auxiliary contacts	10 15 lbf·in			
type of connectable conductor cross-sections at contactor for AWG cables for auxiliary contacts single or multi-stranded	1x (12 AWG), 2x (16 14 AWG), 2x (18 16 AWG)			
temperature of the conductor at contactor for auxiliary contacts maximum permissible	75 °C			
material of the conductor at contactor for auxiliary contacts	CU			
type of electrical connection at overload relay for auxiliary contacts	Screw-type terminals			
tightening torque [lbf·in] at overload relay for auxiliary contacts	7 10 lbf-in			
type of connectable conductor cross-sections at overload relay for AWG cables for auxiliary contacts single or multi-stranded	2x (20 14 AWG)			
temperature of the conductor at overload relay for auxiliary contacts maximum permissible	75 °C			
material of the conductor at overload relay for auxiliary contacts	CU			
Short-circuit current rating				
design of the fuse link for short-circuit protection of the main circuit required	10kA@600V (Class H or K); 100kA@600V (Class R or J)			
certificate of suitability	NEMA ICS 2; UL 508			
Further information				

Industrial Controls - Product Overview (Catalogs, Brochures,...)

www.usa.siemens.com/iccatalog

Industry Mall (Online ordering system)

https://mall.industry.siemens.com/mall/en/us/Catalog/product?mlfb=US2:87EUE6FA

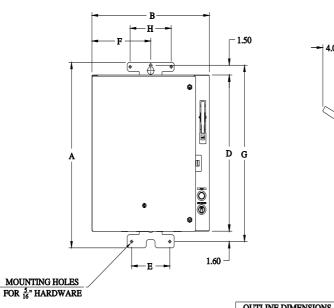
Service&Support (Manuals, Certificates, Characteristics, FAQs,...)

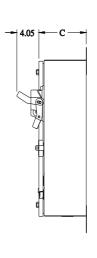
https://support.industry.siemens.com/cs/US/en/ps/US2:87EUE6FA

Image database (product images, 2D dimension drawings, 3D models, device circuit diagrams, EPLAN macros, ...) http://www.automation.siemens.com/bilddb/cax_de.aspx?mlfb=US2:87EUE6FA&lang=en

Certificates/approvals

https://support.industry.siemens.com/cs/US/en/ps/US2:87EUE6FA/certificate

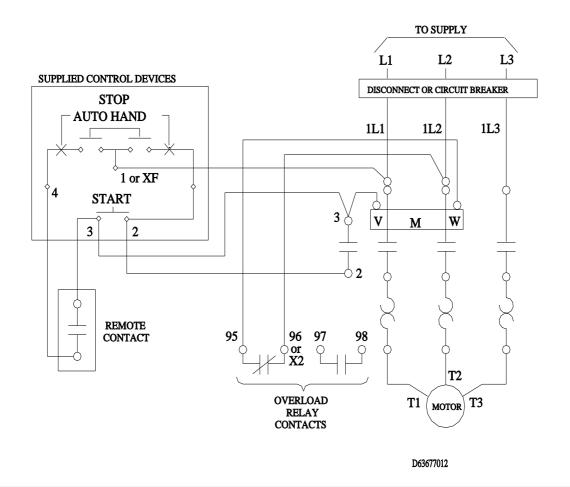




		MNMO	1650
<u> </u>		, , , , , , , , , , , , , , , , , , , 	
3.20			
	- J -	K	

OUTLIN	AE DIWEN	SIONS				
A	В	С				
28.50	20.00	8.06				
MOUNT	ING DIM	ENSIONS				
D	Е	F	G	H		
24.00	6.50	10.00	27.10	7.00		
CONDU	IT KNOCI	KOUTS				
I	J	K	L	M	N	0
5.50	8.50	11.50	14.50	1.12875	1.96-1.71	1.35-1.12

A5E51602383A/E87010A0546-T005-A4



last modified: 1/25/2022 🖸