## SIEMENS

## Data sheet

## US2:83DUD95WH



Duplex starter w/o alternator, Size 1, Three phase full voltage, Solid-state overload relay, OLR amp range 5.5-22A, 380-440/440-480V 50/60Hz coil, Non-combination type, Encl NEMA type 4X 304 S-Steel, Water/dust tight noncorrosive

product brand name	Class 83
design of the product	Duplex controller without alternator
special product feature	ESP200 overload relay
General technical data	
weight [lb]	40 lb
Height x Width x Depth [in]	20 × 16 × 6 in
touch protection against electrical shock	NA for enclosed products
installation altitude [ft] at height above sea level maximum	6560 ft
ambient temperature [°F]	
during storage	-22 +149 °F
during operation	-4 +104 °F
ambient temperature	
during storage	-30 +65 °C
during operation	-20 +40 °C
country of origin	USA
Horsepower ratings	
yielded mechanical performance [hp] for 3-phase AC motor	
• at 200/208 V rated value	3 hp
• at 220/230 V rated value	3 hp
• at 460/480 V rated value	10 hp
• at 575/600 V rated value	10 hp
Contactor	
size of contactor	NEMA controller size 1
number of NO contacts for main contacts	3
operating voltage for main current circuit at AC at 60 Hz maximum	600 V
operational current at AC at 600 V rated value	27 A
mechanical service life (operating cycles) of the main contacts typical	1000000
Auxiliary contact	
number of NC contacts at contactor for auxiliary contacts	0
number of NO contacts at contactor for auxiliary contacts	1
number of total auxiliary contacts maximum	8
contact rating of auxiliary contacts of contactor according to UL	10A@600VAC (A600), 5A@600VDC (P600)
Coil	
type of voltage of the control supply voltage	AC
control supply voltage	
• at DC rated value	0 0 V
• at AC at 50 Hz rated value	380 440 V
• at AC at 60 Hz rated value	440 480 V
holding power at AC minimum	8.6 W

apparent pick-up power of magnet coil at AC	218 VA
apparent holding power of magnet coll at AC	25 VA
operating range factor control supply voltage rated value of magnet coil	0.85 1.1
percental drop-out voltage of magnet coil related to the input voltage	50 %
ON-delay time	19 29 ms
OFF-delay time	10 24 ms
Overload relay	
product function	
<ul> <li>overload protection</li> </ul>	Yes
<ul> <li>phase failure detection</li> </ul>	Yes
<ul> <li>asymmetry detection</li> </ul>	Yes
<ul> <li>ground fault detection</li> </ul>	Yes
test function	Yes
external reset	Yes
reset function	Manual, automatic and remote
adjustable current response value current of the current- dependent overload release	5.5 22 A
tripping time at phase-loss maximum	3 s
relative repeat accuracy	1%
product feature protective coating on printed-circuit board	Yes
number of NC contacts of auxiliary contacts of overload relay	1
number of NO contacts of auxiliary contacts of overload relay	1
operational current of auxiliary contacts of overload relay	5.4
<ul> <li>at AC at 600 V</li> <li>at DC at 250 V</li> </ul>	5 A 1 A
contact rating of auxiliary contacts of overload relay according to UL	5A@600VAC (B600), 1A@250VDC (R300)
insulation voltage (Ui)	
<ul> <li>with single-phase operation at AC rated value</li> </ul>	600 V
	0001/
<ul> <li>with multi-phase operation at AC rated value</li> </ul>	300 V
Enclosure	
Enclosure degree of protection NEMA rating of the enclosure	NEMA 4x 304 stainless steel enclosure
Enclosure degree of protection NEMA rating of the enclosure design of the housing	
Enclosure degree of protection NEMA rating of the enclosure design of the housing Mounting/wiring	NEMA 4x 304 stainless steel enclosure dustproof, waterproof & resistant to corrosion
Enclosure degree of protection NEMA rating of the enclosure design of the housing Mounting/wiring mounting position	NEMA 4x 304 stainless steel enclosure dustproof, waterproof & resistant to corrosion Vertical
Enclosure degree of protection NEMA rating of the enclosure design of the housing Mounting/wiring mounting position fastening method	NEMA 4x 304 stainless steel enclosure dustproof, waterproof & resistant to corrosion Vertical Surface mounting and installation
Enclosure degree of protection NEMA rating of the enclosure design of the housing Mounting/wiring mounting position fastening method type of electrical connection for supply voltage line-side	NEMA 4x 304 stainless steel enclosure dustproof, waterproof & resistant to corrosion Vertical Surface mounting and installation Screw-type terminals
Enclosure degree of protection NEMA rating of the enclosure design of the housing Mounting/wiring mounting position fastening method	NEMA 4x 304 stainless steel enclosure dustproof, waterproof & resistant to corrosion Vertical Surface mounting and installation
Enclosure degree of protection NEMA rating of the enclosure design of the housing Mounting/wiring mounting position fastening method type of electrical connection for supply voltage line-side tightening torque [lbf-in] for supply type of connectable conductor cross-sections at line-side for	NEMA 4x 304 stainless steel enclosure dustproof, waterproof & resistant to corrosion Vertical Surface mounting and installation Screw-type terminals 35 35 lbf-in
Enclosure         degree of protection NEMA rating of the enclosure         design of the housing         Mounting/wiring         mounting position         fastening method         type of electrical connection for supply voltage line-side         tightening torque [lbf-in] for supply         type of connectable conductor cross-sections at line-side for         AWG cables single or multi-stranded	NEMA 4x 304 stainless steel enclosure         dustproof, waterproof & resistant to corrosion         Vertical         Surface mounting and installation         Screw-type terminals         35 35 lbf-in         1x (14 2 AWG)
Enclosure         degree of protection NEMA rating of the enclosure         design of the housing         Mounting/wiring         mounting position         fastening method         type of electrical connection for supply voltage line-side         tightening torque [lbf-in] for supply         type of connectable conductor cross-sections at line-side for         AWG cables single or multi-stranded         temperature of the conductor for supply maximum permissible	NEMA 4x 304 stainless steel enclosure         dustproof, waterproof & resistant to corrosion         Vertical         Surface mounting and installation         Screw-type terminals         35 35 lbf-in         1x (14 2 AWG)         75 °C
Enclosure         degree of protection NEMA rating of the enclosure         design of the housing         Mounting/wiring         mounting position         fastening method         type of electrical connection for supply voltage line-side         tightening torque [lbf·in] for supply         type of connectable conductor cross-sections at line-side for         AWG cables single or multi-stranded         temperature of the conductor for supply maximum permissible         material of the conductor for supply	NEMA 4x 304 stainless steel enclosure         dustproof, waterproof & resistant to corrosion         Vertical         Surface mounting and installation         Screw-type terminals         35 35 lbf in         1x (14 2 AWG)         75 °C         AL or CU
Enclosure         degree of protection NEMA rating of the enclosure         design of the housing         Mounting/wiring         mounting position         fastening method         type of electrical connection for supply voltage line-side         tightening torque [lbf-in] for supply         type of connectable conductor cross-sections at line-side for         AWG cables single or multi-stranded         temperature of the conductor for supply maximum permissible         material of the conductor for supply         type of electrical connection for load-side outgoing feeder	NEMA 4x 304 stainless steel enclosure         dustproof, waterproof & resistant to corrosion         Vertical         Surface mounting and installation         Screw-type terminals         35 35 lbf-in         1x (14 2 AWG)         75 °C         AL or CU         Screw-type terminals
Enclosure         degree of protection NEMA rating of the enclosure         design of the housing         Mounting/wiring         mounting position         fastening method         type of electrical connection for supply voltage line-side         tightening torque [lbf-in] for supply         type of connectable conductor cross-sections at line-side for         AWG cables single or multi-stranded         temperature of the conductor for supply maximum permissible         material of the conductor for supply         type of electrical connection for load-side outgoing feeder         tightening torque [lbf-in] for load-side outgoing feeder	NEMA 4x 304 stainless steel enclosure         dustproof, waterproof & resistant to corrosion         Vertical         Surface mounting and installation         Screw-type terminals         35 35 lbf-in         1x (14 2 AWG)         75 °C         AL or CU         Screw-type terminals         35 35 lbf-in
Enclosure         degree of protection NEMA rating of the enclosure         design of the housing         Mounting/wiring         mounting position         fastening method         type of electrical connection for supply voltage line-side         tightening torque [lbf-in] for supply         type of connectable conductor cross-sections at line-side for         AWG cables single or multi-stranded         temperature of the conductor for supply maximum permissible         material of the conductor for supply         type of electrical connection for load-side outgoing feeder         tightening torque [lbf-in] for load-side outgoing feeder         tightening torque [lbf-in] for load-side outgoing feeder         tightening torque [lbf-in] for load-side outgoing feeder         type of connectable conductor cross-sections for AWG cables         for load-side outgoing feeder single or multi-stranded         temperature of the conductor for load-side outgoing feeder	NEMA 4x 304 stainless steel enclosure         dustproof, waterproof & resistant to corrosion         Vertical         Surface mounting and installation         Screw-type terminals         35 35 lbf-in         1x (14 2 AWG)         75 °C         AL or CU         Screw-type terminals         35 35 lbf-in         1x (14 2 AWG)
Enclosure         degree of protection NEMA rating of the enclosure         design of the housing         Mounting/wiring         mounting position         fastening method         type of electrical connection for supply voltage line-side         tightening torque [lbf-in] for supply         type of connectable conductor cross-sections at line-side for         AWG cables single or multi-stranded         temperature of the conductor for supply maximum permissible         material of the conductor for supply         type of electrical connection for load-side outgoing feeder         tightening torque [lbf-in] for load-side outgoing feeder         tightening torque [lbf-in] for load-side outgoing feeder         tightening torque [lbf-in] for load-side outgoing feeder         type of connectable conductor cross-sections for AWG cables         for load-side outgoing feeder single or multi-stranded         temperature of the conductor for load-side outgoing feeder         type of connectable conductor for load-side outgoing feeder         type of connectable conductor for load-side outgoing feeder         type of connectable conductor for load-side outgoing feeder         total-side outgoing feeder single or multi-stranded         temperature of the conductor for load-side outgoing feeder         maximum permissible	NEMA 4x 304 stainless steel enclosure         dustproof, waterproof & resistant to corrosion         Vertical         Surface mounting and installation         Screw-type terminals         35 35 lbf in         1x (14 2 AWG)         75 °C         AL or CU         Screw-type terminals         35 35 lbf in         1x (14 2 AWG)         75 °C         AL or CU         Screw-type terminals         35 35 lbf in         1x (14 2 AWG)         75 °C         AL or CU         Screw-type terminals         Screw-type terminals         Screw-type terminals
Enclosure         degree of protection NEMA rating of the enclosure         design of the housing         Mounting/wiring         mounting position         fastening method         type of electrical connection for supply voltage line-side         tightening torque [lbf-in] for supply         type of connectable conductor cross-sections at line-side for         AWG cables single or multi-stranded         temperature of the conductor for supply maximum permissible         material of the conductor for supply         type of electrical connection for load-side outgoing feeder         tightening torque [lbf-in] for load-side outgoing feeder         tightening torque [lbf-in] for load-side outgoing feeder         type of connectable conductor cross-sections for AWG cables         for load-side outgoing feeder single or multi-stranded         temperature of the conductor for load-side outgoing feeder         type of clectrical connection for load-side outgoing feeder         material of the conductor for load-side outgoing feeder         maximum permissible         material of the conductor for load-side outgoing feeder         type of electrical connection of magnet coil         tightening torque [lbf-in] at magnet coil	NEMA 4x 304 stainless steel enclosure         dustproof, waterproof & resistant to corrosion         Vertical         Surface mounting and installation         Screw-type terminals         35 35 lbf in         1x (14 2 AWG)         75 °C         AL or CU         Screw-type terminals         35 35 lbf in         1x (14 2 AWG)         75 °C         AL or CU         Screw-type terminals         35 35 lbf in         1x (14 2 AWG)         75 °C         AL or CU         Screw-type terminals         35 12 lbf in
Enclosure         degree of protection NEMA rating of the enclosure         design of the housing         Mounting/wiring         mounting position         fastening method         type of electrical connection for supply voltage line-side         tightening torque [lbf-in] for supply         type of connectable conductor cross-sections at line-side for         AWG cables single or multi-stranded         temperature of the conductor for supply maximum permissible         material of the conductor for supply         type of electrical connection for load-side outgoing feeder         tightening torque [lbf-in] for load-side outgoing feeder         type of connectable conductor cross-sections for AWG cables         for load-side outgoing feeder         type of connectable conductor cross-sections for AWG cables         for load-side outgoing feeder         type of connectable conductor for load-side outgoing feeder         type of connectable conductor for load-side outgoing feeder         maximum permissible         material of the conductor for load-side outgoing feeder         type of electrical connection of magnet coil         tightening torque [lbf-in] at magnet coil         type of connectable conductor cross-sections of magnet coil for         AWG cables single or multi-stranded	NEMA 4x 304 stainless steel enclosure         dustproof, waterproof & resistant to corrosion         Vertical         Surface mounting and installation         Screw-type terminals         35 35 lbf in         1x (14 2 AWG)         75 °C         AL or CU         Screw-type terminals         35 35 lbf in         1x (14 2 AWG)         75 °C         AL or CU         Screw-type terminals         35 35 lbf in         1x (14 2 AWG)         75 °C         AL or CU         Screw-type terminals         35 32 lbf in         1x (14 2 AWG)         75 °C         AL or CU         Screw-type terminals         5 12 lbf in         2x (16 12 AWG)
Enclosure         degree of protection NEMA rating of the enclosure         design of the housing         Mounting/wiring         mounting position         fastening method         type of electrical connection for supply voltage line-side         tightening torque [lbf·in] for supply         type of connectable conductor cross-sections at line-side for AWG cables single or multi-stranded         temperature of the conductor for supply maximum permissible         material of the conductor for supply         type of electrical connection for load-side outgoing feeder         tightening torque [lbf·in] for load-side outgoing feeder         tightening torque [lbf·in] for load-side outgoing feeder         type of connectable conductor cross-sections for AWG cables for load-side outgoing feeder single or multi-stranded         temperature of the conductor for load-side outgoing feeder         type of electrical connection of noad-side outgoing feeder         maximum permissible         material of the conductor for load-side outgoing feeder         type of electrical connection of magnet coil         tightening torque [lbf·in] at magnet coil         tightening torque [lbf·in] at magnet coil         tightening torque [lbf·in] at magnet coil	NEMA 4x 304 stainless steel enclosure         dustproof, waterproof & resistant to corrosion         Vertical         Surface mounting and installation         Screw-type terminals         35 35 lbf-in         1x (14 2 AWG)         75 °C         AL or CU         Screw-type terminals         35 35 lbf-in         1x (14 2 AWG)         75 °C         AL or CU         Screw-type terminals         35 35 lbf-in         1x (14 2 AWG)         75 °C         AL or CU         Screw-type terminals         25 12 lbf-in         2x (16 12 AWG)         75 °C
Enclosure         degree of protection NEMA rating of the enclosure         design of the housing         Mounting/wiring         mounting position         fastening method         type of electrical connection for supply voltage line-side         tightening torque [lbf-in] for supply         type of connectable conductor cross-sections at line-side for         AWG cables single or multi-stranded         temperature of the conductor for supply maximum permissible         material of the conductor for supply         type of electrical connection for load-side outgoing feeder         tightening torque [lbf-in] for load-side outgoing feeder         tightening torque [lbf-in] for load-side outgoing feeder         type of connectable conductor cross-sections for AWG cables         for load-side outgoing feeder single or multi-stranded         temperature of the conductor for load-side outgoing feeder         maximum permissible         material of the conductor for load-side outgoing feeder         type of electrical connection of magnet coil         tightening torque [lbf-in] at magnet coil         type of connectable conductor cross-sections of magnet coil for         AWG cables single or multi-stranded         temperature of the conductor at magnet coil maximum         permissible         material of the conductor at ma	NEMA 4x 304 stainless steel enclosure         dustproof, waterproof & resistant to corrosion         Vertical         Surface mounting and installation         Screw-type terminals         35 35 lbf in         1x (14 2 AWG)         75 °C         AL or CU         Screw-type terminals         35 35 lbf in         1x (14 2 AWG)         75 °C         AL or CU         Screw-type terminals         35 35 lbf in         1x (14 2 AWG)         75 °C         AL or CU         Screw-type terminals         5 12 lbf in         2x (16 12 AWG)         75 °C         CU
Enclosure         degree of protection NEMA rating of the enclosure         design of the housing         Mounting/wiring         mounting position         fastening method         type of electrical connection for supply voltage line-side         tightening torque [lbf-in] for supply         type of connectable conductor cross-sections at line-side for AWG cables single or multi-stranded         temperature of the conductor for supply maximum permissible         material of the conductor for supply         type of electrical connection for load-side outgoing feeder         tightening torque [lbf-in] for load-side outgoing feeder         tightening torque [lbf-in] for load-side outgoing feeder         type of connectable conductor cross-sections for AWG cables         for load-side outgoing feeder single or multi-stranded         temperature of the conductor for load-side outgoing feeder         maximum permissible         material of the conductor for load-side outgoing feeder         type of electrical connection of magnet coil         tightening torque [lbf-in] at magnet coil         type of connectable conductor at magnet coil maximum         permissible         material of the conductor at magnet coil         type of electrical connection at contactor for auxiliary contacts	NEMA 4x 304 stainless steel enclosure         dustproof, waterproof & resistant to corrosion         Vertical         Surface mounting and installation         Screw-type terminals         35 35 lbf-in         1x (14 2 AWG)         75 °C         AL or CU         Screw-type terminals         35 35 lbf-in         1x (14 2 AWG)         75 °C         AL or CU         Screw-type terminals         35 35 lbf-in         1x (14 2 AWG)         75 °C         AL or CU         Screw-type terminals         5 12 lbf-in         2x (16 12 AWG)         75 °C         CU         Screw-type terminals
Enclosure         degree of protection NEMA rating of the enclosure         design of the housing         Mounting/wiring         mounting position         fastening method         type of electrical connection for supply voltage line-side         tightening torque [lbf-in] for supply         type of connectable conductor cross-sections at line-side for         AWG cables single or multi-stranded         temperature of the conductor for supply maximum permissible         material of the conductor for supply         type of electrical connection for load-side outgoing feeder         tightening torque [lbf-in] for load-side outgoing feeder         type of connectable conductor cross-sections for AWG cables         for load-side outgoing feeder single or multi-stranded         temperature of the conductor for load-side outgoing feeder         maximum permissible         material of the conductor for load-side outgoing feeder         type of electrical connection of magnet coil         tightening torque [lbf-in] at magnet coil         type of cables single or multi-stranded         temperature of the conductor cross-sections of magnet coil for         AVG cables single or multi-stranded         temperature of the conductor at magnet coil         tightening torque [lbf-in] at contactor for auxiliary contacts         tighte	NEMA 4x 304 stainless steel enclosure         dustproof, waterproof & resistant to corrosion         Vertical         Surface mounting and installation         Screw-type terminals         35 35 lbf in         1x (14 2 AWG)         75 °C         AL or CU         Screw-type terminals         35 35 lbf in         1x (14 2 AWG)         75 °C         AL or CU         Screw-type terminals         35 35 lbf in         1x (14 2 AWG)         75 °C         AL or CU         Screw-type terminals         5 12 lbf in         2x (16 12 AWG)         75 °C         CU         Screw-type terminals         10 15 lbf in
Enclosure         degree of protection NEMA rating of the enclosure         design of the housing         Mounting/wiring         mounting position         fastening method         type of electrical connection for supply voltage line-side         tightening torque [lbf-in] for supply         type of connectable conductor cross-sections at line-side for AWG cables single or multi-stranded         temperature of the conductor for supply maximum permissible         material of the conductor for supply         type of electrical connection for load-side outgoing feeder         tightening torque [lbf-in] for load-side outgoing feeder         tightening torque [lbf-in] for load-side outgoing feeder         type of connectable conductor cross-sections for AWG cables         for load-side outgoing feeder single or multi-stranded         temperature of the conductor for load-side outgoing feeder         maximum permissible         material of the conductor for load-side outgoing feeder         type of electrical connection of magnet coil         tightening torque [lbf-in] at magnet coil         type of connectable conductor at magnet coil maximum         permissible         material of the conductor at magnet coil         type of electrical connection at contactor for auxiliary contacts	NEMA 4x 304 stainless steel enclosure         dustproof, waterproof & resistant to corrosion         Vertical         Surface mounting and installation         Screw-type terminals         35 35 lbf-in         1x (14 2 AWG)         75 °C         AL or CU         Screw-type terminals         35 35 lbf-in         1x (14 2 AWG)         75 °C         AL or CU         Screw-type terminals         35 35 lbf-in         1x (14 2 AWG)         75 °C         AL or CU         Screw-type terminals         5 12 lbf-in         2x (16 12 AWG)         75 °C         CU         Screw-type terminals

	-
material of the conductor at contactor for auxiliary contacts	CU
type of electrical connection at overload relay for auxiliary contacts	Screw-type terminals
tightening torque [lbf-in] at overload relay for auxiliary contacts	7 10 lbf·in
type of connectable conductor cross-sections at overload relay for AWG cables for auxiliary contacts single or multi-stranded	2x (20 14 AWG)
temperature of the conductor at overload relay for auxiliary contacts maximum permissible	75 °C
material of the conductor at overload relay for auxiliary contacts	CU
Short-circuit current rating	
design of the fuse link for short-circuit protection of the main circuit required	10kA@600V (Class H or K); 100kA@600V (Class R or J)
design of the short-circuit trip	Thermal magnetic circuit breaker
maximum short-circuit current breaking capacity (Icu)	
• at 240 V	14 kA
• at 480 V	10 kA
• at 600 V	10 kA
certificate of suitability	NEMA ICS 2; UL 508; CSA 22.2, No.14
Further information	

Further information

Industrial Controls - Product Overview (Catalogs, Brochures,...)

www.usa.siemens.com/iccatalog

Industry Mall (Online ordering system)

https://mall.industry.siemens.com/mall/en/us/Catalog/product?mlfb=US2:83DUD95WH

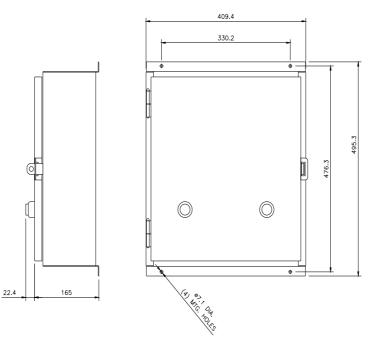
Service&Support (Manuals, Certificates, Characteristics, FAQs,...)

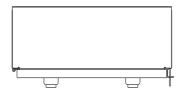
https://support.industry.siemens.com/cs/US/en/ps/US2:83DUD95WH

Image database (product images, 2D dimension drawings, 3D models, device circuit diagrams, EPLAN macros, ...) http://www.automation.siemens.com/bilddb/cax\_de.aspx?mlfb=US2:83DUD95WH&lang=en

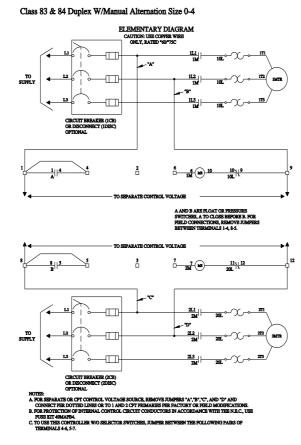
Certificates/approvals

https://support.industry.siemens.com/cs/US/en/ps/US2:83DUD95WH/certificate





## SCHEMATIC DIAGRAM



last modified:

1/25/2022 🖸