SIEMENS

Data sheet

US2:83CUA95WL



Duplex starter w/o alternator, Size 0, Three phase full voltage, Solid-state overload relay, OLR amp range 0.25-1A, 240V 50Hz / 277V 60Hz coil, Non-combination type, Encl NEMA type 4X 304 S-Steel, Water/dust tight noncorrosive

| product brand name | Class 83 | |
|---|--------------------------------------|--|
| design of the product | Duplex controller without alternator | |
| special product feature | ESP200 overload relay | |
| General technical data | | |
| weight [lb] | 40 lb | |
| Height x Width x Depth [in] | 20 × 16 × 6 in | |
| touch protection against electrical shock | NA for enclosed products | |
| installation altitude [ft] at height above sea level maximum | 6560 ft | |
| ambient temperature [°F] | | |
| during storage | -22 +149 °F | |
| during operation | -4 +104 °F | |
| ambient temperature | | |
| during storage | -30 +65 °C | |
| during operation | -20 +40 °C | |
| country of origin | USA | |
| Horsepower ratings | | |
| yielded mechanical performance [hp] for 3-phase AC motor | | |
| at 200/208 V rated value | 0.17 hp | |
| at 220/230 V rated value | 0.17 hp | |
| • at 460/480 V rated value | 0.33 hp | |
| • at 575/600 V rated value | 0.5 hp | |
| Contactor | | |
| size of contactor | NEMA controller size 0 | |
| number of NO contacts for main contacts | 3 | |
| operating voltage for main current circuit at AC at 60 Hz maximum | 600 V | |
| operational current at AC at 600 V rated value | 18 A | |
| mechanical service life (operating cycles) of the main contacts typical | 1000000 | |
| Auxiliary contact | | |
| number of NC contacts at contactor for auxiliary contacts | 0 | |
| number of NO contacts at contactor for auxiliary contacts | 1 | |
| number of total auxiliary contacts maximum | 8 | |
| contact rating of auxiliary contacts of contactor according to UL | 10A@600VAC (A600), 5A@600VDC (P600) | |
| Coil | | |
| type of voltage of the control supply voltage | AC | |
| control supply voltage | | |
| • at DC rated value | 0 0 V | |
| • at AC at 50 Hz rated value | 240 240 V | |
| • at AC at 60 Hz rated value | 277 277 V | |
| holding power at AC minimum | 8.6 W | |

| opporant nick up now or of managed as it at AQ | 240.\/A |
|---|--|
| apparent pick-up power of magnet coil at AC | 218 VA |
| apparent holding power of magnet coil at AC operating range factor control supply voltage rated value of | 25 VA 0.85 1.1 |
| magnet coil | 0.85 1.1 |
| percental drop-out voltage of magnet coil related to the input | 50 % |
| voltage | |
| ON-delay time | 19 29 ms |
| OFF-delay time | 10 24 ms |
| Overload relay | |
| product function | |
| overload protection | Yes |
| phase failure detection | Yes |
| asymmetry detection ground fault detection | Yes |
| test function | Yes |
| external reset | Yes |
| reset function | Manual, automatic and remote |
| adjustable current response value current of the current- | 0.25 1 A |
| dependent overload release | |
| tripping time at phase-loss maximum | 3 s |
| relative repeat accuracy | 1 % |
| product feature protective coating on printed-circuit board | Yes |
| number of NC contacts of auxiliary contacts of overload relay | 1 |
| number of NO contacts of auxiliary contacts of overload relay | 1 |
| operational current of auxiliary contacts of overload relay | |
| • at AC at 600 V | 5 A |
| • at DC at 250 V | 1 A |
| contact rating of auxiliary contacts of overload relay according to UL | 5A@600VAC (B600), 1A@250VDC (R300) |
| insulation voltage (Ui) | |
| with single-phase operation at AC rated value | 600 V |
| | |
| with multi-phase operation at AC rated value | 300 V |
| | 300 V |
| with multi-phase operation at AC rated value | 300 V NEMA 4x 304 stainless steel enclosure |
| with multi-phase operation at AC rated value Enclosure | |
| with multi-phase operation at AC rated value Enclosure degree of protection NEMA rating of the enclosure | NEMA 4x 304 stainless steel enclosure |
| with multi-phase operation at AC rated value Enclosure degree of protection NEMA rating of the enclosure design of the housing | NEMA 4x 304 stainless steel enclosure |
| with multi-phase operation at AC rated value Enclosure degree of protection NEMA rating of the enclosure design of the housing Mounting/wiring | NEMA 4x 304 stainless steel enclosure dustproof, waterproof & resistant to corrosion |
| with multi-phase operation at AC rated value Enclosure degree of protection NEMA rating of the enclosure design of the housing Mounting/wiring mounting position | NEMA 4x 304 stainless steel enclosure dustproof, waterproof & resistant to corrosion Vertical |
| with multi-phase operation at AC rated value Enclosure degree of protection NEMA rating of the enclosure design of the housing Mounting/wiring mounting position fastening method | NEMA 4x 304 stainless steel enclosure dustproof, waterproof & resistant to corrosion Vertical Surface mounting and installation |
| with multi-phase operation at AC rated value Enclosure degree of protection NEMA rating of the enclosure design of the housing Mounting/wiring mounting position fastening method type of electrical connection for supply voltage line-side | NEMA 4x 304 stainless steel enclosure dustproof, waterproof & resistant to corrosion Vertical Surface mounting and installation Screw-type terminals |
| with multi-phase operation at AC rated value Enclosure degree of protection NEMA rating of the enclosure design of the housing Mounting/wiring mounting position fastening method type of electrical connection for supply voltage line-side tightening torque [lbf-in] for supply type of connectable conductor cross-sections at line-side for | NEMA 4x 304 stainless steel enclosure dustproof, waterproof & resistant to corrosion Vertical Surface mounting and installation Screw-type terminals 20 20 lbf-in 1x (14 2 AWG) 75 °C |
| with multi-phase operation at AC rated value Enclosure degree of protection NEMA rating of the enclosure design of the housing Mounting/wiring mounting position fastening method type of electrical connection for supply voltage line-side tightening torque [lbf-in] for supply type of connectable conductor cross-sections at line-side for AWG cables single or multi-stranded temperature of the conductor for supply maximum permissible material of the conductor for supply | NEMA 4x 304 stainless steel enclosure dustproof, waterproof & resistant to corrosion Vertical Surface mounting and installation Screw-type terminals 20 20 lbf-in 1x (14 2 AWG) 75 °C AL or CU |
| with multi-phase operation at AC rated value Enclosure degree of protection NEMA rating of the enclosure design of the housing Mounting/wiring mounting position fastening method type of electrical connection for supply voltage line-side tightening torque [lbf-in] for supply type of connectable conductor cross-sections at line-side for AWG cables single or multi-stranded temperature of the conductor for supply maximum permissible material of the conductor for supply type of electrical connection for load-side outgoing feeder | NEMA 4x 304 stainless steel enclosure dustproof, waterproof & resistant to corrosion Vertical Surface mounting and installation Screw-type terminals 20 20 lbf-in 1x (14 2 AWG) 75 °C AL or CU Screw-type terminals |
| with multi-phase operation at AC rated value Enclosure degree of protection NEMA rating of the enclosure design of the housing Mounting/wiring mounting position fastening method type of electrical connection for supply voltage line-side tightening torque [lbf-in] for supply type of connectable conductor cross-sections at line-side for AWG cables single or multi-stranded temperature of the conductor for supply maximum permissible material of the conductor for supply type of electrical connection for load-side outgoing feeder tightening torque [lbf-in] for load-side outgoing feeder | NEMA 4x 304 stainless steel enclosure dustproof, waterproof & resistant to corrosion Vertical Surface mounting and installation Screw-type terminals 20 20 lbf-in 1x (14 2 AWG) 75 °C AL or CU Screw-type terminals 20 24 lbf-in |
| with multi-phase operation at AC rated value Enclosure degree of protection NEMA rating of the enclosure design of the housing Mounting/wiring mounting position fastening method type of electrical connection for supply voltage line-side tightening torque [lbf-in] for supply type of connectable conductor cross-sections at line-side for AWG cables single or multi-stranded temperature of the conductor for supply maximum permissible material of the conductor for supply type of electrical connection for load-side outgoing feeder tightening torque [lbf-in] for load-side outgoing feeder type of connectable conductor cross-sections for AWG cables for load-side outgoing feeder | NEMA 4x 304 stainless steel enclosure dustproof, waterproof & resistant to corrosion Vertical Surface mounting and installation Screw-type terminals 20 20 lbf-in 1x (14 2 AWG) 75 °C AL or CU Screw-type terminals 20 24 lbf-in 2x (14 10 AWG) |
| with multi-phase operation at AC rated value Enclosure degree of protection NEMA rating of the enclosure design of the housing Mounting/wiring mounting position fastening method type of electrical connection for supply voltage line-side tightening torque [lbf-in] for supply type of connectable conductor cross-sections at line-side for AWG cables single or multi-stranded temperature of the conductor for supply maximum permissible material of the conductor cross-sections for AWG cables for load-side outgoing feeder type of connectable conductor cross-sections for AWG cables for load-side outgoing feeder type of connectable conductor cross-sections for AWG cables for load-side outgoing feeder type of connectable conductor for load-side outgoing feeder temperature of the conductor for load-side outgoing feeder | NEMA 4x 304 stainless steel enclosure dustproof, waterproof & resistant to corrosion Vertical Surface mounting and installation Screw-type terminals 20 20 lbf-in 1x (14 2 AWG) 75 °C AL or CU Screw-type terminals 20 24 lbf-in 2x (14 10 AWG) 75 °C |
| with multi-phase operation at AC rated value Enclosure degree of protection NEMA rating of the enclosure design of the housing Mounting/wiring mounting position fastening method type of electrical connection for supply voltage line-side tightening torque [lbf-in] for supply type of connectable conductor cross-sections at line-side for AWG cables single or multi-stranded temperature of the conductor for supply maximum permissible material of the conductor for load-side outgoing feeder tightening torque [lbf-in] for load-side outgoing feeder type of connectable conductor for load-side outgoing feeder type of load-side outgoing feeder type of connectable conductor for load-side outgoing feeder type of connectable conductor for load-side outgoing feeder type of load-side outgoing feeder temperature of the conductor for load-side outgoing feeder maximum permissible material of the conductor for load-side outgoing feeder maximum permissible | NEMA 4x 304 stainless steel enclosure dustproof, waterproof & resistant to corrosion Vertical Surface mounting and installation Screw-type terminals 20 20 lbf-in 1x (14 2 AWG) 75 °C AL or CU Screw-type terminals 20 24 lbf-in 2x (14 10 AWG) 75 °C CU |
| with multi-phase operation at AC rated value Enclosure degree of protection NEMA rating of the enclosure design of the housing Mounting/wiring mounting position fastening method type of electrical connection for supply voltage line-side tightening torque [lbf·in] for supply type of connectable conductor cross-sections at line-side for AWG cables single or multi-stranded temperature of the conductor for supply maximum permissible material of the conductor for load-side outgoing feeder tightening torque [lbf·in] for load-side outgoing feeder type of connectable conductor cross-sections for AWG cables for load-side outgoing feeder tightening torque [lbf·in] for load-side outgoing feeder tightening torque [lbf·in] for load-side outgoing feeder type of connectable conductor for load-side outgoing feeder type of load-side outgoing feeder type of the conductor for load-side outgoing feeder type of the conductor for load-side outgoing feeder type of electrical connection for load-side outgoing feeder | NEMA 4x 304 stainless steel enclosure dustproof, waterproof & resistant to corrosion Vertical Surface mounting and installation Screw-type terminals 20 20 lbf in 1x (14 2 AWG) 75 °C AL or CU Screw-type terminals 20 24 lbf in 2x (14 10 AWG) 75 °C CU Screw-type terminals |
| with multi-phase operation at AC rated value Enclosure degree of protection NEMA rating of the enclosure design of the housing Mounting/wiring mounting position fastening method type of electrical connection for supply voltage line-side tightening torque [lbf·in] for supply type of connectable conductor cross-sections at line-side for AWG cables single or multi-stranded temperature of the conductor for supply maximum permissible material of the conductor for load-side outgoing feeder tightening torque [lbf·in] for load-side outgoing feeder type of connectable conductor cross-sections for AWG cables for load-side outgoing feeder tightening torque [lbf·in] for load-side outgoing feeder tightening torque [lbf·in] for load-side outgoing feeder type of connectable conductor for load-side outgoing feeder type of electrical connection for load-side outgoing feeder typ | NEMA 4x 304 stainless steel enclosure dustproof, waterproof & resistant to corrosion Vertical Surface mounting and installation Screw-type terminals 20 20 lbf in 1x (14 2 AWG) 75 °C AL or CU Screw-type terminals 20 24 lbf in 2x (14 10 AWG) 75 °C CU Screw-type terminals 5 12 lbf in |
| with multi-phase operation at AC rated value Enclosure degree of protection NEMA rating of the enclosure design of the housing Mounting/wiring mounting position fastening method type of electrical connection for supply voltage line-side tightening torque [lbf·in] for supply type of connectable conductor cross-sections at line-side for AWG cables single or multi-stranded temperature of the conductor for supply maximum permissible material of the conductor cross-sections for AWG cables for load-side outgoing feeder tightening torque [lbf·in] for load-side outgoing feeder type of connectable conductor for load-side outgoing feeder tightening torque [lbf·in] for load-side outgoing feeder type of connectable conductor for load-side outgoing feeder type of connectable conductor for load-side outgoing feeder type of electrical connection for load-side outgoing feeder type of connectable conductor for load-side outgoing feeder type of electrical connection for load-side outgoing feeder type of connectable conductor for load-side outgoing feeder type of connectable conductor for load-side outgoing feeder type of electrical connection of magnet coil tightening torque [lbf·in] at magnet coil type of connectable conductor cross-sections of magnet coil for AWG cables single or multi-stranded | NEMA 4x 304 stainless steel enclosure dustproof, waterproof & resistant to corrosion Vertical Surface mounting and installation Screw-type terminals 20 20 lbf·in 1x (14 2 AWG) 75 °C AL or CU Screw-type terminals 20 24 lbf·in 2x (14 10 AWG) 75 °C CU Screw-type terminals 5 12 lbf·in 2x (16 12 AWG) |
| with multi-phase operation at AC rated value Enclosure degree of protection NEMA rating of the enclosure design of the housing Mounting/wiring mounting position fastening method type of electrical connection for supply voltage line-side tightening torque [lbf-in] for supply type of connectable conductor cross-sections at line-side for AWG cables single or multi-stranded temperature of the conductor for supply maximum permissible material of the conductor for load-side outgoing feeder tightening torque [lbf-in] for load-side outgoing feeder type of connectable conductor for load-side outgoing feeder type of electrical connection of magnet coil type of electrical connection of magnet coil type of connectable conductor for load-side outgoing feeder | NEMA 4x 304 stainless steel enclosure dustproof, waterproof & resistant to corrosion Vertical Surface mounting and installation Screw-type terminals 20 20 lbf-in 1x (14 2 AWG) 75 °C AL or CU Screw-type terminals 20 24 lbf-in 2x (14 10 AWG) 75 °C CU Screw-type terminals 5 12 lbf-in 2x (16 12 AWG) 75 °C |
| with multi-phase operation at AC rated value Enclosure degree of protection NEMA rating of the enclosure design of the housing Mounting/wiring mounting position fastening method type of electrical connection for supply voltage line-side tightening torque [lbf-in] for supply type of connectable conductor cross-sections at line-side for AWG cables single or multi-stranded temperature of the conductor for supply maximum permissible material of the conductor for load-side outgoing feeder tightening torque [lbf-in] for load-side outgoing feeder type of connectable conductor for load-side outgoing feeder type of electrical connection of magnet coil type of electrical connection of magnet coil type of connectable conductor for supply context of the conductor for load-side outgoing feeder type of connectable conductor for load-side outgoing feeder type of connectable conductor for load-side outgoing feeder type of electrical connection of magnet coil type of electrical connection of magnet coil type of connectable conductor cross-sections of magnet coil type of connectable conductor at magnet coil maximum | NEMA 4x 304 stainless steel enclosure dustproof, waterproof & resistant to corrosion Vertical Surface mounting and installation Screw-type terminals 20 20 lbf·in 1x (14 2 AWG) 75 °C AL or CU Screw-type terminals 20 24 lbf·in 2x (14 10 AWG) 75 °C CU Screw-type terminals 5 12 lbf·in 2x (16 12 AWG) |
| with multi-phase operation at AC rated value Enclosure degree of protection NEMA rating of the enclosure design of the housing Mounting/wiring mounting position fastening method type of electrical connection for supply voltage line-side tightening torque [lbf-in] for supply type of connectable conductor cross-sections at line-side for AWG cables single or multi-stranded temperature of the conductor for supply maximum permissible material of the conductor for supply type of connectable conductor cross-sections for AWG cables for load-side outgoing feeder tightening torque [lbf-in] for load-side outgoing feeder tightening torque [lbf-in] for load-side outgoing feeder type of connectable conductor for load-side outgoing feeder type of electrical connection of magnet coil tightening torque [lbf-in] at magnet coil type of connectable conductor at magnet coil maximum permissible material of the conductor at magnet coil type of electrical connection at contactor for auxiliary contacts | NEMA 4x 304 stainless steel enclosure dustproof, waterproof & resistant to corrosion Vertical Surface mounting and installation Screw-type terminals 20 20 lbf-in 1x (14 2 AWG) 75 °C AL or CU Screw-type terminals 20 24 lbf-in 2x (14 10 AWG) 75 °C CU Screw-type terminals 5 12 lbf-in 2x (16 12 AWG) 75 °C CU Screw-type terminals 5 12 lbf-in 2x (16 12 AWG) 75 °C CU Screw-type terminals |
| with multi-phase operation at AC rated value Enclosure degree of protection NEMA rating of the enclosure design of the housing Mounting/wiring mounting position fastening method type of electrical connection for supply voltage line-side tightening torque [lbf-in] for supply type of connectable conductor cross-sections at line-side for AWG cables single or multi-stranded temperature of the conductor for supply maximum permissible material of the conductor for supply type of connectable conductor cross-sections for AWG cables for load-side outgoing feeder tightening torque [lbf-in] for load-side outgoing feeder tightening torque [lbf-in] for load-side outgoing feeder type of connectable conductor for load-side outgoing feeder type of connectable conductor for load-side outgoing feeder type of connectable conductor for load-side outgoing feeder type of electrical connection of magnet coil temperature of the conductor for load-side outgoing feeder type of electrical connection of magnet coil type of electrical connection of magnet coil type of electrical connection of magnet coil type of electrical connection at magnet coil type of electrical connection at contactor for auxiliary contacts tightening torque [lbf-in] at contactor for auxiliary contacts | NEMA 4x 304 stainless steel enclosure dustproof, waterproof & resistant to corrosion Vertical Surface mounting and installation Screw-type terminals 20 20 lbf-in 1x (14 2 AWG) 75 °C AL or CU Screw-type terminals 20 24 lbf-in 2x (14 10 AWG) 75 °C CU Screw-type terminals 5 12 lbf-in 2x (16 12 AWG) 75 °C CU Screw-type terminals 5 12 lbf-in 2x (16 12 AWG) 75 °C CU Screw-type terminals 10 15 lbf-in |
| with multi-phase operation at AC rated value Enclosure degree of protection NEMA rating of the enclosure design of the housing Mounting/wiring mounting position fastening method type of electrical connection for supply voltage line-side tightening torque [lbf-in] for supply type of connectable conductor cross-sections at line-side for AWG cables single or multi-stranded temperature of the conductor for supply maximum permissible material of the conductor for supply type of connectable conductor cross-sections for AWG cables for load-side outgoing feeder tightening torque [lbf-in] for load-side outgoing feeder tightening torque [lbf-in] for load-side outgoing feeder type of connectable conductor for load-side outgoing feeder type of electrical connection of magnet coil tightening torque [lbf-in] at magnet coil type of connectable conductor at magnet coil maximum permissible material of the conductor at magnet coil type of electrical connection at contactor for auxiliary contacts | NEMA 4x 304 stainless steel enclosure dustproof, waterproof & resistant to corrosion Vertical Surface mounting and installation Screw-type terminals 20 20 lbf-in 1x (14 2 AWG) 75 °C AL or CU Screw-type terminals 20 24 lbf-in 2x (14 10 AWG) 75 °C CU Screw-type terminals 5 12 lbf-in 2x (16 12 AWG) 75 °C CU Screw-type terminals 5 12 kWG) 75 °C CU Screw-type terminals 5 12 kWG) 75 °C CU Screw-type terminals |

| | - |
|--|---|
| material of the conductor at contactor for auxiliary contacts | CU |
| type of electrical connection at overload relay for auxiliary contacts | Screw-type terminals |
| tightening torque [lbf-in] at overload relay for auxiliary contacts | 7 10 lbf·in |
| type of connectable conductor cross-sections at overload relay for AWG cables for auxiliary contacts single or multi-stranded | 2x (20 14 AWG) |
| temperature of the conductor at overload relay for auxiliary contacts maximum permissible | 75 °C |
| material of the conductor at overload relay for auxiliary contacts | CU |
| Short-circuit current rating | |
| design of the fuse link for short-circuit protection of the main circuit required | 10kA@600V (Class H or K); 100kA@600V (Class R or J) |
| design of the short-circuit trip | Thermal magnetic circuit breaker |
| maximum short-circuit current breaking capacity (Icu) | |
| • at 240 V | 14 kA |
| • at 480 V | 10 kA |
| • at 600 V | 10 kA |
| certificate of suitability | NEMA ICS 2; UL 508; CSA 22.2, No.14 |
| Further information | |

Further information

Industrial Controls - Product Overview (Catalogs, Brochures,...)

www.usa.siemens.com/iccatalog

Industry Mall (Online ordering system)

https://mall.industry.siemens.com/mall/en/us/Catalog/product?mlfb=US2:83CUA95WL

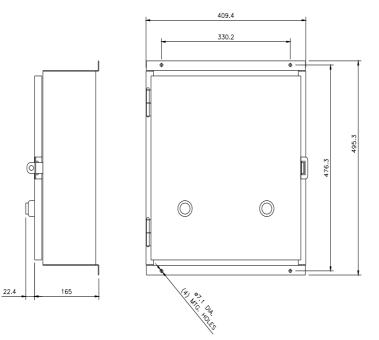
Service&Support (Manuals, Certificates, Characteristics, FAQs,...)

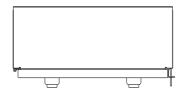
https://support.industry.siemens.com/cs/US/en/ps/US2:83CUA95WL

Image database (product images, 2D dimension drawings, 3D models, device circuit diagrams, EPLAN macros, ...) http://www.automation.siemens.com/bilddb/cax_de.aspx?mlfb=US2:83CUA95WL&lang=en

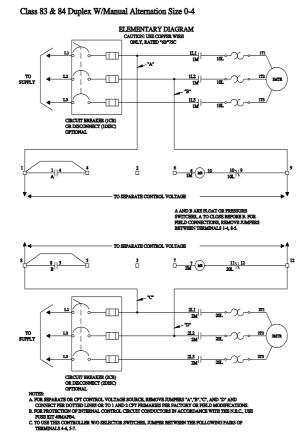
Certificates/approvals

https://support.industry.siemens.com/cs/US/en/ps/US2:83CUA95WL/certificate





SCHEMATIC DIAGRAM



last modified:

1/25/2022 🖸