SIEMENS

Data sheet

3SU1100-1HB20-1PG0



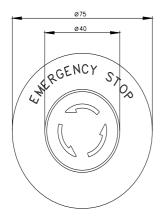
EMERGENCY STOP mushroom pushbutton, 22 mm, round, plastic, red, 40 mm, positive latching, acc. to EN ISO 13850, rotate-to-unlatch, with yellow backing plate, inscription: EMERGENCY STOP, with holder, 1 NC, 1 NC, screw terminal

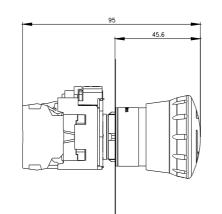
Fig	ures	simi	ar

product brand name	SIRIUS ACT		
product designation	EMERGENCY STOP mushroom pushbuttons		
design of the product	Complete unit		
product type designation	3SU1		
product line	Plastic, black, 22 mm		
manufacturer's article number			
 of supplied contact module at position 1 	<u>3SU1400-1AA10-1CA0</u>		
 of supplied contact module at position 2 	<u>3SU1400-1AA10-1CA0</u>		
 of the supplied holder 	<u>3SU1550-0AA10-0AA0</u>		
 of the supplied actuator 	<u>3SU1000-1HB20-0AA0</u>		
 of supplied accessory 	<u>3SU1900-0BC31-0DA0</u>		
Enclosure			
number of command points	1		
Actuator			
design of the actuating element	positive latching		
principle of operation of the actuating element	latching		
product extension optional light source	No		
color of the actuating element	red		
material of the actuating element	plastic		
shape of the actuating element	round		
outer diameter of the actuating element	40 mm		
number of contact modules	2		
type of unlocking device	rotate-to-unlatch mechanism		
Front ring			
product component front ring	No		
Holder			
material of the holder	Plastic		
Display			
number of LED modules	0		
General technical data			
product function			
positive opening	Yes		
EMERGENCY OFF function	Yes		
EMERGENCY STOP function	Yes		
product component light source	No		
insulation voltage rated value	500 V		
degree of pollution	3		
type of voltage of the operating voltage	AC/DC		
surge voltage resistance rated value	6 kV		

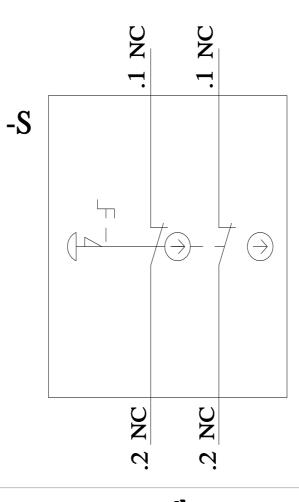
protection class IP	IP66, IP67, IP69(IP69K)		
 of the terminal 	IP20, clamping screw tightened		
degree of protection NEMA rating	1, 2, 3, 3R, 4, 4X, 12, 13		
shock resistance			
 according to IEC 60068-2-27 	sinusoidal half-wave 15g / 11 ms		
 for railway applications according to EN 61373 	Category 1, Class B		
vibration resistance			
 according to IEC 60068-2-6 	10 500 Hz: 5g		
 for railway applications according to EN 61373 	Category 1, Class B		
operating frequency maximum	600 1/h		
mechanical service life (operating cycles) typical	300 000		
electrical endurance (operating cycles) typical	300 000		
thermal current	10 A		
reference code according to IEC 81346-2	S		
continuous current of the C characteristic MCB	10 A; for a short-circuit current smaller than 400 A		
continuous current of the quick DIAZED fuse link	10 A		
continuous current of the DIAZED fuse link gG	10 A		
Substance Prohibitance (Date)	10/01/2014		
operating voltage			
• at AC			
— at 50 Hz rated value	5 500 V		
— at 60 Hz rated value	5 500 V		
at DC rated value	5 500 V		
Power Electronics			
contact reliability	One maloperation per 100 million (17 V, 5 mA), one maloperation per 10 million		
contact reliability	(5 V, 1 mA)		
Auxiliary circuit			
design of the contact of auxiliary contacts	Silver alloy		
number of NC contacts for auxiliary contacts	2		
number of NO contacts for auxiliary contacts	0		
Connections/ Terminals			
Connections/ Terminals type of electrical connection			
	Screw-type terminal		
type of electrical connection	Screw-type terminal		
type of electrical connection • of modules and accessories	Screw-type terminal 2x (0.5 0.75 mm²)		
type of electrical connection of modules and accessories type of connectable conductor cross-sections			
type of electrical connection • of modules and accessories type of connectable conductor cross-sections • solid with core end processing • solid without core end processing	2x (0.5 0.75 mm²) 2x (1.0 1.5 mm²)		
type of electrical connection • of modules and accessories type of connectable conductor cross-sections • solid with core end processing • solid without core end processing • finely stranded with core end processing	2x (0.5 0.75 mm ²) 2x (1.0 1.5 mm ²) 2x (0.5 1.5 mm ²)		
type of electrical connection • of modules and accessories type of connectable conductor cross-sections • solid with core end processing • solid without core end processing	2x (0.5 0.75 mm ²) 2x (1.0 1.5 mm ²) 2x (0.5 1.5 mm ²) 2x (1,0 1,5 mm ²)		
 type of electrical connection of modules and accessories type of connectable conductor cross-sections solid with core end processing solid without core end processing finely stranded with core end processing finely stranded without core end processing 	2x (0.5 0.75 mm ²) 2x (1.0 1.5 mm ²) 2x (0.5 1.5 mm ²)		
type of electrical connection • of modules and accessories type of connectable conductor cross-sections • solid with core end processing • solid without core end processing • finely stranded with core end processing • finely stranded without core end processing • finely stranded without core end processing • finely stranded without core end processing • for AWG cables	2x (0.5 0.75 mm ²) 2x (1.0 1.5 mm ²) 2x (0.5 1.5 mm ²) 2x (1,0 1,5 mm ²) 2x (18 14)		
type of electrical connection • of modules and accessories type of connectable conductor cross-sections • solid with core end processing • solid without core end processing • finely stranded with core end processing • finely stranded without core end processing • for AWG cables tightening torque of the screws in the bracket tightening torque for auxiliary contacts with screw-type terminals	2x (0.5 0.75 mm ²) 2x (1.0 1.5 mm ²) 2x (0.5 1.5 mm ²) 2x (1,0 1,5 mm ²) 2x (18 14) 1 1.2 N·m		
type of electrical connection • of modules and accessories type of connectable conductor cross-sections • solid with core end processing • solid without core end processing • finely stranded with core end processing • finely stranded with core end processing • finely stranded without core end processing • for AWG cables tightening torque of the screws in the bracket tightening torque for auxiliary contacts with screw-type terminals Safety related data	2x (0.5 0.75 mm ²) 2x (1.0 1.5 mm ²) 2x (0.5 1.5 mm ²) 2x (1,0 1,5 mm ²) 2x (18 14) 1 1.2 N·m 0.8 0.9 N·m		
type of electrical connection • of modules and accessories type of connectable conductor cross-sections • solid with core end processing • solid without core end processing • finely stranded with core end processing • finely stranded without core end processing • for AWG cables tightening torque of the screws in the bracket tightening torque for auxiliary contacts with screw-type terminals Safety related data B10 value with high demand rate according to SN 31920	2x (0.5 0.75 mm ²) 2x (1.0 1.5 mm ²) 2x (0.5 1.5 mm ²) 2x (1,0 1,5 mm ²) 2x (18 14) 1 1.2 N·m		
type of electrical connection • of modules and accessories type of connectable conductor cross-sections • solid with core end processing • solid without core end processing • finely stranded with core end processing • finely stranded without core end processing • for AWG cables tightening torque of the screws in the bracket tightening torque for auxiliary contacts with screw-type terminals Safety related data B10 value with high demand rate according to SN 31920 proportion of dangerous failures	2x (0.5 0.75 mm ²) 2x (1.0 1.5 mm ²) 2x (0.5 1.5 mm ²) 2x (1,0 1,5 mm ²) 2x (18 14) 1 1.2 N·m 0.8 0.9 N·m 100 000		
type of electrical connection • of modules and accessories type of connectable conductor cross-sections • solid with core end processing • solid without core end processing • finely stranded with core end processing • finely stranded without core end processing • for AWG cables tightening torque of the screws in the bracket tightening torque for auxiliary contacts with screw-type terminals Safety related data B10 value with high demand rate according to SN 31920 proportion of dangerous failures • with low demand rate according to SN 31920	2x (0.5 0.75 mm ²) 2x (1.0 1.5 mm ²) 2x (0.5 1.5 mm ²) 2x (1,0 1,5 mm ²) 2x (18 14) 1 1.2 N·m 0.8 0.9 N·m 100 000 20 %		
type of electrical connection • of modules and accessories type of connectable conductor cross-sections • solid with core end processing • solid without core end processing • finely stranded with core end processing • finely stranded without core end processing • for AWG cables tightening torque of the screws in the bracket tightening torque for auxiliary contacts with screw-type terminals Safety related data B10 value with high demand rate according to SN 31920 proportion of dangerous failures • with low demand rate according to SN 31920 • with high demand rate according to SN 31920	2x (0.5 0.75 mm ²) 2x (1.0 1.5 mm ²) 2x (0.5 1.5 mm ²) 2x (1,0 1,5 mm ²) 2x (18 14) 1 1.2 N·m 0.8 0.9 N·m 100 000 20 % 20 %		
type of electrical connection • of modules and accessories type of connectable conductor cross-sections • solid with core end processing • solid without core end processing • finely stranded with core end processing • finely stranded with core end processing • finely stranded with core end processing • for AWG cables tightening torque of the screws in the bracket tightening torque for auxiliary contacts with screw-type terminals Safety related data B10 value with high demand rate according to SN 31920 proportion of dangerous failures • with low demand rate according to SN 31920 • with high demand rate according to SN 31920 failure rate [FIT] with low demand rate according to SN 31920	2x (0.5 0.75 mm ²) 2x (1.0 1.5 mm ²) 2x (0.5 1.5 mm ²) 2x (1,0 1,5 mm ²) 2x (18 14) 1 1.2 N·m 0.8 0.9 N·m 100 000 20 %		
type of electrical connection • of modules and accessories type of connectable conductor cross-sections • solid with core end processing • solid without core end processing • finely stranded with core end processing • finely stranded without core end processing • finely stranded without core end processing • for AWG cables tightening torque of the screws in the bracket tightening torque for auxiliary contacts with screw-type terminals Safety related data B10 value with high demand rate according to SN 31920 proportion of dangerous failures • with low demand rate according to SN 31920 • with high demand rate according to SN 31920 failure rate [FIT] with low demand rate according to SN 31920 Ambient conditions	2x (0.5 0.75 mm ²) 2x (1.0 1.5 mm ²) 2x (0.5 1.5 mm ²) 2x (1,0 1,5 mm ²) 2x (18 14) 1 1.2 N·m 0.8 0.9 N·m 100 000 20 % 20 %		
type of electrical connection • of modules and accessories type of connectable conductor cross-sections • solid with core end processing • solid without core end processing • finely stranded with core end processing • finely stranded without core end processing • finely stranded without core end processing • for AWG cables tightening torque of the screws in the bracket tightening torque for auxiliary contacts with screw-type terminals Safety related data B10 value with high demand rate according to SN 31920 proportion of dangerous failures • with low demand rate according to SN 31920 failure rate [FIT] with low demand rate according to SN 31920 Ambient conditions ambient temperature	2x (0.5 0.75 mm ²) 2x (1.0 1.5 mm ²) 2x (0.5 1.5 mm ²) 2x (1,0 1,5 mm ²) 2x (18 14) 1 1.2 N·m 0.8 0.9 N·m 100 000 20 % 20 % 100 FIT		
type of electrical connection • of modules and accessories type of connectable conductor cross-sections • solid with core end processing • solid without core end processing • finely stranded with core end processing • finely stranded without core end processing • finely stranded without core end processing • for AWG cables tightening torque of the screws in the bracket tightening torque for auxiliary contacts with screw-type terminals Safety related data B10 value with high demand rate according to SN 31920 proportion of dangerous failures • with low demand rate according to SN 31920 failure rate [FIT] with low demand rate according to SN 31920 Ambient conditions ambient temperature • during operation	2x (0.5 0.75 mm ²) 2x (1.0 1.5 mm ²) 2x (0.5 1.5 mm ²) 2x (1,0 1,5 mm ²) 2x (18 14) 1 1.2 N·m 0.8 0.9 N·m 100 000 20 % 20 % 100 FIT -25 +70 °C		
type of electrical connection • of modules and accessories type of connectable conductor cross-sections • solid with core end processing • solid without core end processing • finely stranded with core end processing • finely stranded with core end processing • finely stranded without core end processing • for AWG cables tightening torque of the screws in the bracket tightening torque for auxiliary contacts with screw-type terminals Safety related data B10 value with high demand rate according to SN 31920 proportion of dangerous failures • with low demand rate according to SN 31920 failure rate [FIT] with low demand rate according to SN 31920 Ambient conditions ambient temperature • during operation • during storage	2x (0.5 0.75 mm ²) 2x (1.0 1.5 mm ²) 2x (0.5 1.5 mm ²) 2x (1,0 1,5 mm ²) 2x (18 14) 1 1.2 N·m 0.8 0.9 N·m 100 000 20 % 20 % 20 % 100 FIT -25 +70 °C -40 +80 °C		
type of electrical connection • of modules and accessories type of connectable conductor cross-sections • solid with core end processing • solid without core end processing • finely stranded with core end processing • finely stranded without core end processing • finely stranded without core end processing • for AWG cables tightening torque of the screws in the bracket tightening torque for auxiliary contacts with screw-type terminals Safety related data B10 value with high demand rate according to SN 31920 proportion of dangerous failures • with low demand rate according to SN 31920 failure rate [FIT] with low demand rate according to SN 31920 Ambient conditions ambient temperature • during operation	2x (0.5 0.75 mm ²) 2x (1.0 1.5 mm ²) 2x (0.5 1.5 mm ²) 2x (1,0 1,5 mm ²) 2x (18 14) 1 1.2 N·m 0.8 0.9 N·m 100 000 20 % 20 % 100 FIT -25 +70 °C		
type of electrical connection • of modules and accessories type of connectable conductor cross-sections • solid with core end processing • solid without core end processing • finely stranded with core end processing • finely stranded without core end processing • finely stranded without core end processing • for AWG cables tightening torque of the screws in the bracket tightening torque for auxiliary contacts with screw-type terminals Safety related data B10 value with high demand rate according to SN 31920 proportion of dangerous failures • with low demand rate according to SN 31920 failure rate [FIT] with low demand rate according to SN 31920 Ambient conditions ambient temperature • during operation • during storage environmental category during operation according to IEC	2x (0.5 0.75 mm ²) 2x (1.0 1.5 mm ²) 2x (0.5 1.5 mm ²) 2x (1,0 1,5 mm ²) 2x (18 14) 1 1.2 N·m 0.8 0.9 N·m 100 000 20 % 20 % 20 % 100 FIT -25 +70 °C -40 +80 °C 3M6, 3S2, 3B2, 3C3, 3K6 (with relative air humidity of 10 95%, no		
type of electrical connection • of modules and accessories type of connectable conductor cross-sections • solid with core end processing • solid without core end processing • finely stranded with core end processing • finely stranded without core end processing • finely stranded without core end processing • for AWG cables tightening torque of the screws in the bracket tightening torque of auxiliary contacts with screw-type terminals Safety related data B10 value with high demand rate according to SN 31920 proportion of dangerous failures • with low demand rate according to SN 31920 failure rate [FIT] with low demand rate according to SN 31920 Ambient conditions ambient temperature • during operation • during storage environmental category during operation according to IEC 60721	2x (0.5 0.75 mm ²) 2x (1.0 1.5 mm ²) 2x (0.5 1.5 mm ²) 2x (1,0 1,5 mm ²) 2x (18 14) 1 1.2 N·m 0.8 0.9 N·m 100 000 20 % 20 % 20 % 100 FIT -25 +70 °C -40 +80 °C 3M6, 3S2, 3B2, 3C3, 3K6 (with relative air humidity of 10 95%, no		
type of electrical connection • of modules and accessories type of connectable conductor cross-sections • solid with core end processing • solid without core end processing • finely stranded with core end processing • finely stranded without core end processing • finely stranded without core end processing • for AWG cables tightening torque of the screws in the bracket tightening torque for auxiliary contacts with screw-type terminals Safety related data B10 value with high demand rate according to SN 31920 proportion of dangerous failures • with low demand rate according to SN 31920 failure rate [FIT] with low demand rate according to SN 31920 Ambient conditions ambient temperature • during operation • during storage environmental category during operation according to IEC 60721 Installation/ mounting/ dimensions	2x (0.5 0.75 mm ²) 2x (1.0 1.5 mm ²) 2x (0.5 1.5 mm ²) 2x (1,0 1,5 mm ²) 2x (18 14) 1 1.2 N·m 0.8 0.9 N·m 100 000 20 % 20 % 20 % 100 FIT -25 +70 °C -40 +80 °C 3M6, 3S2, 3B2, 3C3, 3K6 (with relative air humidity of 10 95%, no condensation in operation permitted for all devices behind front panel)		
type of electrical connection • of modules and accessories type of connectable conductor cross-sections • solid with core end processing • solid without core end processing • finely stranded with core end processing • finely stranded without core end processing • finely stranded without core end processing • for AWG cables tightening torque of the screws in the bracket tightening torque for auxiliary contacts with screw-type terminals Safety related data B10 value with high demand rate according to SN 31920 proportion of dangerous failures • with low demand rate according to SN 31920 failure rate [FIT] with low demand rate according to SN 31920 failure rate [FIT] with low demand rate according to SN 31920 Ambient conditions ambient temperature • during operation • during storage environmental category during operation according to IEC 60721 Installation/ mounting/ dimensions fastening method	2x (0.5 0.75 mm ²) 2x (1.0 1.5 mm ²) 2x (0.5 1.5 mm ²) 2x (1,0 1,5 mm ²) 2x (18 14) 1 1.2 N·m 0.8 0.9 N·m 100 000 20 % 20 % 20 % 20 % 100 FIT -25 +70 °C -40 +80 °C 3M6, 3S2, 3B2, 3C3, 3K6 (with relative air humidity of 10 95%, no condensation in operation permitted for all devices behind front panel) front plate mounting		
type of electrical connection • of modules and accessories type of connectable conductor cross-sections • solid with core end processing • solid without core end processing • finely stranded with core end processing • finely stranded without core end processing • finely stranded without core end processing • for AWG cables tightening torque of the screws in the bracket tightening torque for auxiliary contacts with screw-type terminals Safety related data B10 value with high demand rate according to SN 31920 proportion of dangerous failures • with low demand rate according to SN 31920 failure rate [FIT] with low demand rate according to SN 31920 failure rate [FIT] with low demand rate according to SN 31920 Ambient temperature • during operation • during storage environmental category during operation according to IEC 60721 Installation/ mounting/ dimensions fastening method • of modules and accessories	2x (0.5 0.75 mm ²) 2x (1.0 1.5 mm ²) 2x (0.5 1.5 mm ²) 2x (1,0 1,5 mm ²) 2x (18 14) 1 1.2 N·m 0.8 0.9 N·m 100 000 20 % 20 % 20 % 20 % 100 FIT -25 +70 °C -40 +80 °C 3M6, 3S2, 3B2, 3C3, 3K6 (with relative air humidity of 10 95%, no condensation in operation permitted for all devices behind front panel) front plate mounting Front plate mounting Front plate mounting		
type of electrical connection • of modules and accessories type of connectable conductor cross-sections • solid with core end processing • solid without core end processing • finely stranded with core end processing • finely stranded without core end processing • finely stranded without core end processing • finely stranded without core end processing • for AWG cables tightening torque of the screws in the bracket tightening torque for auxiliary contacts with screw-type terminals Safety related data B10 value with high demand rate according to SN 31920 proportion of dangerous failures • with low demand rate according to SN 31920 failure rate [FIT] with low demand rate according to SN 31920 failure rate [FIT] with low demand rate according to SN 31920 Ambient conditions ambient temperature • during operation • during storage environmental category during operation according to IEC 60721 Installation/ mounting/ dimensions fastening method • of modules and accessories height	2x (0.5 0.75 mm ²) 2x (1.0 1.5 mm ²) 2x (0.5 1.5 mm ²) 2x (1,0 1,5 mm ²) 2x (18 14) 1 1.2 N·m 0.8 0.9 N·m 100 000 20 % 20 % 20 % 100 FIT -25 +70 °C -40 +80 °C 3M6, 3S2, 3B2, 3C3, 3K6 (with relative air humidity of 10 95%, no condensation in operation permitted for all devices behind front panel) front plate mounting Front plate mounting Front plate mounting Front plate mounting 40 mm		
type of electrical connection • of modules and accessories type of connectable conductor cross-sections • solid with core end processing • solid without core end processing • finely stranded with core end processing • finely stranded without core end processing • finely stranded without core end processing • finely stranded without core end processing • for AWG cables tightening torque of the screws in the bracket tightening torque for auxiliary contacts with screw-type terminals Safety related data B10 value with high demand rate according to SN 31920 proportion of dangerous failures • with low demand rate according to SN 31920 • with high demand rate according to SN 31920 failure rate [FIT] with low demand rate according to SN 31920 Ambient conditions ambient temperature • during operation • during storage environmental category during operation according to IEC 60721 Installation/ mounting/ dimensions fastening method • of modules and accessories height width	2x (0.5 0.75 mm ²) 2x (1.0 1.5 mm ²) 2x (0.5 1.5 mm ²) 2x (1,0 1,5 mm ²) 2x (18 14) 1 1.2 N·m 0.8 0.9 N·m 100 000 20 % 20 % 20 % 100 FIT -25 +70 °C -40 +80 °C 3M6, 3S2, 3B2, 3C3, 3K6 (with relative air humidity of 10 95%, no condensation in operation permitted for all devices behind front panel) front plate mounting Front plate mounting Front plate mounting Front plate mounting 40 mm 30 mm		
type of electrical connection • of modules and accessories type of connectable conductor cross-sections • solid with core end processing • solid without core end processing • finely stranded with core end processing • finely stranded without core end processing • finely stranded without core end processing • for AWG cables tightening torque of the screws in the bracket tightening torque for auxiliary contacts with screw-type terminals Safety related data B10 value with high demand rate according to SN 31920 proportion of dangerous failures • with low demand rate according to SN 31920 is with high demand rate according to SN 31920 failure rate [FIT] with low demand rate according to SN 31920 Ambient temperature • during operation • during operation • during storage environmental category during operation according to IEC 60721 Installation/ mounting/ dimensions fastening method • of modules and accessories height width	2x (0.5 0.75 mm ²) 2x (1.0 1.5 mm ²) 2x (0.5 1.5 mm ²) 2x (1,0 1,5 mm ²) 2x (18 14) 1 1.2 N·m 0.8 0.9 N·m 100 000 20 % 20 % 20 % 20 % 100 FIT -25 +70 °C -40 +80 °C 3M6, 3S2, 3B2, 3C3, 3K6 (with relative air humidity of 10 95%, no condensation in operation permitted for all devices behind front panel) front plate mounting Front plate mounting Front plate mounting Front plate mounting Front plate mounting A0 mm 30 mm round		

mounting height		46.4	mm		
installation width		75 m	ım		
installation depth		70.6	mm		
Accessories					
number of backing pla	ates	1			
marking of backing pl	late	EME	RGENCY STOP		
color of backing plate)	Yello	W		
Certificates/ approvals					
General Product App	roval				Declaration of Con- formity
		<u>Confirmation</u>		EHC	CE EG-Konf.
Declaration of Con- formity	Test Certificates		Marine / Shipping		
UK CA	<u>Special Test Certific-</u> <u>ate</u>	Type Test Certific- ates/Test Report	ABS	Llovd's Register urs	PRS
Marine / Shipping	other	Environment			
RINA	<u>Confirmation</u>	Environmental Con- firmations			
	to exit the Russian mar		sian-husiness		
Siemens is working o Please contact your loc EAC relevant market (or Information on the pa https://support.industry. Information- and Dow https://www.siemens.co Industry Mall (Online https://mall.industry.sie Cax online generator	n the renewal of the cur cal Siemens office on the s other than the sanctioned in ckaging .siemens.com/cs/ww/en/v/ mloadcenter (Catalogs, I om/ic10 ordering system) mens.com/mall/en/en/Cat	rent EAC certificates. status of validity of the EA EAEU member states Ru: iew/109813875 Brochures,) alog/product?mlfb=3SU1	C certification if you inten- ssia or Belarus). 100-1HB20-1PG0		oply these products to an
http://support.automatic Service&Support (Mar https://support.industry.	on.siemens.com/WW/CAX nuals, Certificates, Char .siemens.com/cs/ww/en/p	acteristics, FAQs,) s/3SU1100-1HB20-1PG0			
	luct images, 2D dimensi siemens.com/bilddb/cax_o			s, EPLAN macros,)	









1/27/2022 🖸

Subject to change without notice © Copyright Siemens