SIEMENS

Data sheet

3SU1150-4BF11-1BA0-Z X90



RONIS key-operated switches, 22 mm, round, metal, shiny, lock number SB30, with 2 keys, 2 switch positions O-I, latching, 90° operating angle, 10:30/1:30 o'clock, key removal O+I, with holder, 1NO, screw terminals, possible special locks: SB31, 421, 455, Z=20-unit packaging

| product brand name | SIRIUS ACT |
|--|---------------------------------|
| product designation | Key-operated switches |
| design of the product | Complete unit |
| product type designation | 3SU1 |
| product line | Metal, shiny, 22 mm |
| manufacturer's article number | |
| of included key | <u>3SU1950-0FB80-0AA0</u> |
| of supplied contact module | <u>3SU1400-1AA10-1BA0</u> |
| of supplied contact module at position 1 | <u>3SU1400-1AA10-1BA0</u> |
| of the supplied holder | <u>3SU1550-0AA10-0AA0</u> |
| of the supplied actuator | <u>3SU1050-4BF11-0AA0</u> |
| Enclosure | |
| shape of the enclosure front | round |
| number of command points | 1 |
| Actuator | |
| principle of operation of the actuating element | latching, 90° (10:30 h/13:30 h) |
| product extension optional light source | No |
| color of the actuating element | silver |
| material of the actuating element | metal |
| shape of the actuating element | Key |
| outer diameter of the actuating element | 29.5 mm |
| number of contact modules | 1 |
| number of switching positions | 2 |
| switch position for key distraction | O+I |
| actuating angle | |
| clockwise | 90° |
| lock make | RONIS |
| key number | SB30 |
| Front ring | |
| product component front ring | Yes |
| design of the front ring | Standard |
| material of the front ring | Metal, high gloss |
| color of the front ring | silver |
| Holder | |
| material of the holder | Metal |
| General technical data | |
| product function positive opening | No |
| product component light source | No |
| insulation voltage rated value | 500 V |
| degree of pollution | 3 |

| type of voltage of the operating voltage | AC/DC |
|--|--|
| surge voltage resistance rated value | 6 kV |
| protection class IP | IP66, IP67, IP69(IP69K) |
| of the terminal | IP20 |
| degree of protection NEMA rating | 1, 2, 3, 3R, 4, 4X, 12, 13 |
| shock resistance | |
| according to IEC 60068-2-27 | sinusoidal half-wave 15g / 11 ms |
| vibration resistance | |
| | |
| according to IEC 60068-2-6 | 10 500 Hz: 5g |
| operating frequency maximum | 1 800 1/h |
| mechanical service life (operating cycles) typical | 300 000 |
| electrical endurance (operating cycles) typical | 10 000 000 |
| thermal current | 10 A |
| reference code according to IEC 81346-2 | S |
| continuous current of the C characteristic MCB | 10 A; for a short-circuit current smaller than 400 A |
| continuous current of the quick DIAZED fuse link | 10 A |
| continuous current of the DIAZED fuse link gG | 10 A |
| Substance Prohibitance (Date) | 10/01/2014 |
| operating voltage | |
| rated value | 5 500 V |
| • at AC | |
| — at 50 Hz rated value | 5 500 V |
| — at 60 Hz rated value | 5 500 V |
| at DC rated value | 5 500 V |
| Power Electronics | 5500 V |
| | |
| contact reliability | One maloperation per 100 million (17 V, 5 mA), one maloperation per 10 million (5 V, 1 mA) |
| Auxiliary circuit | (* • ; • • • •) |
| design of the contact of auxiliary contacts | Silver allow |
| | Silver alloy 0 |
| number of NC contacts for auxiliary contacts | 0 |
| number of NO contexts for auxiliant contexts | 1 |
| number of NO contacts for auxiliary contacts | 1 |
| Connections/ Terminals | 1 |
| Connections/ Terminals type of electrical connection | |
| Connections/ Terminals | 1 Screw-type terminal |
| Connections/ Terminals type of electrical connection | |
| Connections/ Terminals type of electrical connection • of modules and accessories | |
| Connections/ Terminals type of electrical connection of modules and accessories type of connectable conductor cross-sections | Screw-type terminal |
| Connections/ Terminals type of electrical connection • of modules and accessories type of connectable conductor cross-sections • solid with core end processing | Screw-type terminal 2x (0.5 0.75 mm ²) |
| Connections/ Terminals type of electrical connection of modules and accessories type of connectable conductor cross-sections of with core end processing of without core end processing | Screw-type terminal 2x (0.5 0.75 mm ²) 2x (1.0 1.5 mm ²) |
| Connections/ Terminals type of electrical connection • of modules and accessories type of connectable conductor cross-sections • solid with core end processing • solid without core end processing • finely stranded with core end processing | Screw-type terminal 2x (0.5 0.75 mm ²) 2x (1.0 1.5 mm ²) 2x (0.5 1.5 mm ²) |
| Connections/ Terminals type of electrical connection • of modules and accessories type of connectable conductor cross-sections • solid with core end processing • solid without core end processing • finely stranded with core end processing • finely stranded without core end processing | Screw-type terminal 2x (0.5 0.75 mm ²) 2x (1.0 1.5 mm ²) 2x (0.5 1.5 mm ²) 2x (1,0 1,5 mm ²) |
| Connections/ Terminals type of electrical connection • of modules and accessories type of connectable conductor cross-sections • solid with core end processing • solid without core end processing • finely stranded with core end processing • finely stranded without core end processing • for AWG cables | Screw-type terminal 2x (0.5 0.75 mm ²) 2x (1.0 1.5 mm ²) 2x (0.5 1.5 mm ²) 2x (1,0 1,5 mm ²) 2x (18 14) |
| Connections/ Terminals type of electrical connection • of modules and accessories type of connectable conductor cross-sections • solid with core end processing • solid without core end processing • finely stranded with core end processing • finely stranded without core end processing • for AWG cables tightening torque of the screws in the bracket | Screw-type terminal 2x (0.5 0.75 mm ²) 2x (1.0 1.5 mm ²) 2x (0.5 1.5 mm ²) 2x (1,0 1,5 mm ²) 2x (18 14) 1 1.2 N·m |
| Connections/ Terminals type of electrical connection • of modules and accessories type of connectable conductor cross-sections • solid with core end processing • solid without core end processing • finely stranded with core end processing • finely stranded without core end processing • for AWG cables tightening torque of the screws in the bracket tightening torque for auxiliary contacts with screw-type terminals Ambient conditions | Screw-type terminal 2x (0.5 0.75 mm ²) 2x (1.0 1.5 mm ²) 2x (0.5 1.5 mm ²) 2x (1,0 1,5 mm ²) 2x (18 14) 1 1.2 N·m |
| Connections/ Terminals type of electrical connection • of modules and accessories type of connectable conductor cross-sections • solid with core end processing • solid without core end processing • finely stranded with core end processing • finely stranded without core end processing • for AWG cables tightening torque of the screws in the bracket tightening torque for auxiliary contacts with screw-type terminals Ambient conditions ambient temperature | Screw-type terminal 2x (0.5 0.75 mm ²) 2x (1.0 1.5 mm ²) 2x (0.5 1.5 mm ²) 2x (1,0 1,5 mm ²) 2x (18 14) 1 1.2 N·m 0.8 0.9 N·m |
| Connections/ Terminals type of electrical connection • of modules and accessories type of connectable conductor cross-sections • solid with core end processing • solid without core end processing • finely stranded with core end processing • finely stranded without core end processing • for AWG cables tightening torque of the screws in the bracket tightening torque for auxiliary contacts with screw-type terminals Ambient conditions ambient temperature • during operation | Screw-type terminal 2x (0.5 0.75 mm²) 2x (1.0 1.5 mm²) 2x (0.5 1.5 mm²) 2x (1,0 1,5 mm²) 2x (18 14) 1 1.2 N·m 0.8 0.9 N·m |
| Connections/ Terminals type of electrical connection • of modules and accessories type of connectable conductor cross-sections • solid with core end processing • solid without core end processing • finely stranded with core end processing • finely stranded without core end processing • for AWG cables tightening torque of the screws in the bracket tightening torque for auxiliary contacts with screw-type terminals Ambient conditions ambient temperature • during operation • during storage | Screw-type terminal 2x (0.5 0.75 mm²) 2x (1.0 1.5 mm²) 2x (0.5 1.5 mm²) 2x (1,0 1,5 mm²) 2x (18 14) 1 1.2 N·m 0.8 0.9 N·m |
| Connections/ Terminals type of electrical connection • of modules and accessories type of connectable conductor cross-sections • solid with core end processing • solid without core end processing • finely stranded with core end processing • finely stranded without core end processing • for AWG cables tightening torque of the screws in the bracket tightening torque for auxiliary contacts with screw-type terminals Ambient conditions ambient temperature • during operation | Screw-type terminal 2x (0.5 0.75 mm²) 2x (1.0 1.5 mm²) 2x (0.5 1.5 mm²) 2x (1,0 1,5 mm²) 2x (18 1,5 mm²) 2x (18 14) 1 1.2 N·m 0.8 0.9 N·m |
| Connections/ Terminals type of electrical connection • of modules and accessories type of connectable conductor cross-sections • solid with core end processing • solid without core end processing • finely stranded with core end processing • finely stranded without core end processing • for AWG cables tightening torque of the screws in the bracket tightening torque for auxiliary contacts with screw-type terminals Ambient conditions ambient temperature • during operation • during storage environmental category during operation according to IEC | Screw-type terminal 2x (0.5 0.75 mm²) 2x (1.0 1.5 mm²) 2x (0.5 1.5 mm²) 2x (1,0 1,5 mm²) 2x (18 14) 1 1.2 N·m 0.8 0.9 N·m |
| Connections/ Terminals type of electrical connection • of modules and accessories type of connectable conductor cross-sections • solid with core end processing • solid without core end processing • finely stranded with core end processing • finely stranded without core end processing • for AWG cables tightening torque of the screws in the bracket tightening torque for auxiliary contacts with screw-type terminals Ambient conditions ambient temperature • during operation • during storage environmental category during operation according to IEC 60721 Installation/ mounting/ dimensions | Screw-type terminal 2x (0.5 0.75 mm²) 2x (1.0 1.5 mm²) 2x (0.5 1.5 mm²) 2x (1,0 1,5 mm²) 2x (18 14) 1 1.2 N·m 0.8 0.9 N·m |
| Connections/ Terminals type of electrical connection • of modules and accessories type of connectable conductor cross-sections • solid with core end processing • solid without core end processing • finely stranded with core end processing • finely stranded without core end processing • for AWG cables tightening torque of the screws in the bracket tightening torque for auxiliary contacts with screw-type terminals Ambient conditions ambient temperature • during operation • during storage environmental category during operation according to IEC 60721 Installation/ mounting/ dimensions fastening method | Screw-type terminal 2x (0.5 0.75 mm²) 2x (1.0 1.5 mm²) 2x (0.5 1.5 mm²) 2x (1,0 1,5 mm²) 2x (18 14) 1 1.2 N·m 0.8 0.9 N·m -25 +70 °C -40 +80 °C 3M6, 3S2, 3B2, 3C3, 3K6 (with relative air humidity of 10 95%, no condensation in operation permitted for all devices behind front panel) |
| Connections/ Terminals type of electrical connection • of modules and accessories type of connectable conductor cross-sections • solid with core end processing • solid without core end processing • finely stranded with core end processing • finely stranded without core end processing • finely stranded without core end processing • for AWG cables tightening torque of the screws in the bracket tightening torque for auxiliary contacts with screw-type terminals Ambient conditions ambient temperature • during operation • during storage environmental category during operation according to IEC 60721 Installation/ mounting/ dimensions fastening method • of modules and accessories | Screw-type terminal 2x (0.5 0.75 mm²) 2x (1.0 1.5 mm²) 2x (0.5 1.5 mm²) 2x (1,0 1,5 mm²) 2x (18 14) 1 1.2 N·m 0.8 0.9 N·m |
| Connections/ Terminals type of electrical connection • of modules and accessories type of connectable conductor cross-sections • solid with core end processing • solid without core end processing • finely stranded with core end processing • finely stranded without core end processing • for AWG cables tightening torque of the screws in the bracket tightening torque for auxiliary contacts with screw-type terminals Ambient conditions ambient temperature • during operation • during storage environmental category during operation according to IEC 60721 Installation/ mounting/ dimensions fastening method • of modules and accessories | Screw-type terminal 2x (0.5 0.75 mm²) 2x (1.0 1.5 mm²) 2x (0.5 1.5 mm²) 2x (1,0 1,5 mm²) 2x (1,0 1,5 mm²) 2x (18 14) 1 1.2 N·m 0.8 0.9 N·m -25 +70 °C -40 +80 °C 3M6, 3S2, 3B2, 3C3, 3K6 (with relative air humidity of 10 95%, no condensation in operation permitted for all devices behind front panel) Front plate mounting 40 mm |
| Connections/ Terminals type of electrical connection • of modules and accessories type of connectable conductor cross-sections • solid with core end processing • solid without core end processing • finely stranded with core end processing • finely stranded without core end processing • for AWG cables tightening torque of the screws in the bracket tightening torque for auxiliary contacts with screw-type terminals Ambient conditions ambient temperature • during operation • during storage environmental category during operation according to IEC 60721 Installation/ mounting/ dimensions fastening method • of modules and accessories height width | Screw-type terminal 2x (0.5 0.75 mm²) 2x (1.0 1.5 mm²) 2x (0.5 1.5 mm²) 2x (1,0 1,5 mm²) 2x (1,0 1,5 mm²) 2x (18 14) 1 1.2 N·m 0.8 0.9 N·m -25 +70 °C -40 +80 °C 3M6, 3S2, 3B2, 3C3, 3K6 (with relative air humidity of 10 95%, no condensation in operation permitted for all devices behind front panel) Front plate mounting 40 mm 30 mm |
| Connections/ Terminals type of electrical connection • of modules and accessories type of connectable conductor cross-sections • solid with core end processing • solid without core end processing • finely stranded with core end processing • finely stranded without core end processing • finely stranded without core end processing • for AWG cables tightening torque of the screws in the bracket tightening torque for auxiliary contacts with screw-type terminals Ambient conditions ambient temperature • during operation • during storage environmental category during operation according to IEC 60721 Installation/ mounting/ dimensions fastening method • of modules and accessories height width | Screw-type terminal 2x (0.5 0.75 mm²) 2x (1.0 1.5 mm²) 2x (0.5 1.5 mm²) 2x (1,0 1,5 mm²) 2x (18 14) 1 12 N·m 0.8 0.9 N·m |
| Connections/ Terminals type of electrical connection • of modules and accessories type of connectable conductor cross-sections • solid with core end processing • solid without core end processing • finely stranded with core end processing • finely stranded without core end processing • finely stranded without core end processing • for AWG cables tightening torque of the screws in the bracket tightening torque for auxiliary contacts with screw-type terminals Ambient conditions ambient temperature • during operation • during storage environmental category during operation according to IEC 60721 Installation/ mounting/ dimensions fastening method • of modules and accessories height width shape of the installation opening mounting diameter | Screw-type terminal 2x (0.5 0.75 mm²) 2x (1.0 1.5 mm²) 2x (0.5 1.5 mm²) 2x (1,0 1,5 mm²) 2x (18 14) 1 1.2 N·m 0.8 0.9 N·m |
| Connections/ Terminals type of electrical connection • of modules and accessories type of connectable conductor cross-sections • solid with core end processing • solid without core end processing • finely stranded with core end processing • finely stranded without core end processing • finely stranded without core end processing • for AWG cables tightening torque of the screws in the bracket tightening torque of the screws in the bracket tightening torque of auxiliary contacts with screw-type terminals Ambient conditions ambient temperature • during operation • during storage environmental category during operation according to IEC 60721 Installation/mounting/ dimensions fastening method • of modules and accessories height width shape of the installation opening mounting diameter positive tolerance of installation diameter | Screw-type terminal 2x (0.5 0.75 mm²) 2x (1.0 1.5 mm²) 2x (0.5 1.5 mm²) 2x (1,0 1,5 mm²) 2x (1,0 1,5 mm²) 2x (18 14) 1 1.2 N·m 0.8 0.9 N·m -25 +70 °C -40 +80 °C 3M6, 3S2, 3B2, 3C3, 3K6 (with relative air humidity of 10 95%, no condensation in operation permitted for all devices behind front panel) Front plate mounting 40 mm 30 mm round 22.3 mm 0.4 mm |
| Connections/ Terminals type of electrical connection • of modules and accessories type of connectable conductor cross-sections • solid with core end processing • solid without core end processing • finely stranded with core end processing • for AWG cables tightening torque of the screws in the bracket tightening torque of the screws in the bracket tightening torque of auxiliary contacts with screw-type terminals Ambient conditions ambient temperature • during operation • during storage environmental category during operation according to IEC 60721 Installation/ mounting/ dimensions fastening method • of modules and accessories height width shape of the installation opening mounting diameter positive tolerance of installation diameter mounting height | Screw-type terminal 2x (0.5 0.75 mm²) 2x (1.0 1.5 mm²) 2x (0.5 1.5 mm²) 2x (1.0 1.5 mm²) 2x (1.0 1,5 mm²) 2x (1.8 14) 1 1.2 N·m 0.8 0.9 N·m -25 +70 °C -40 +80 °C 3M6, 3S2, 3B2, 3C3, 3K6 (with relative air humidity of 10 95%, no condensation in operation permitted for all devices behind front panel) Front plate mounting 40 mm 30 mm round 22.3 mm 0.4 mm 49.4 mm |
| Connections/ Terminals type of electrical connection • of modules and accessories type of connectable conductor cross-sections • solid with core end processing • solid without core end processing • finely stranded with core end processing • finely stranded with core end processing • finely stranded with core end processing • finely stranded without core end processing • for AWG cables tightening torque of the screws in the bracket tightening torque for auxiliary contacts with screw-type terminals Ambient conditions ambient temperature • during operation • during storage environmental category during operation according to IEC 60721 Installation/ mounting/ dimensions fastening method • of modules and accessories height width shape of the installation opening mounting diameter positive tolerance of installation diameter mounting height installation width | Screw-type terminal 2x (0.5 0.75 mm²) 2x (1.0 1.5 mm²) 2x (0.5 1.5 mm²) 2x (1,0 1,5 mm²) 2x (1,0 1,5 mm²) 2x (18 14) 1 1.2 N·m 0.8 0.9 N·m -25 +70 °C -40 +80 °C 3M6, 3S2, 3B2, 3C3, 3K6 (with relative air humidity of 10 95%, no condensation in operation permitted for all devices behind front panel) Front plate mounting 40 mm 30 mm round 22.3 mm 0.4 mm 49.4 mm 29.5 mm |
| Connections/ Terminals type of electrical connection • of modules and accessories type of connectable conductor cross-sections • solid with core end processing • solid without core end processing • finely stranded with core end processing • finely stranded without core end processing • finely stranded without core end processing • for AWG cables tightening torque of the screws in the bracket tightening torque for auxiliary contacts with screw-type terminals Ambient conditions ambient temperature • during operation • during storage environmental category during operation according to IEC 60721 Installation/ mounting/ dimensions fastening method • of modules and accessories height width shape of the installation opening mounting diameter positive tolerance of installation diameter mounting height installation width | Screw-type terminal 2x (0.5 0.75 mm²) 2x (1.0 1.5 mm²) 2x (0.5 1.5 mm²) 2x (1.0 1.5 mm²) 2x (1.0 1,5 mm²) 2x (1.8 14) 1 1.2 N·m 0.8 0.9 N·m -25 +70 °C -40 +80 °C 3M6, 3S2, 3B2, 3C3, 3K6 (with relative air humidity of 10 95%, no condensation in operation permitted for all devices behind front panel) Front plate mounting 40 mm 30 mm round 22.3 mm 0.4 mm 49.4 mm |
| Connections/ Terminals type of electrical connection • of modules and accessories type of connectable conductor cross-sections • solid with core end processing • solid without core end processing • finely stranded with core end processing • finely stranded with core end processing • finely stranded with core end processing • finely stranded without core end processing • for AWG cables tightening torque of the screws in the bracket tightening torque for auxiliary contacts with screw-type terminals Ambient conditions ambient temperature • during operation • during storage environmental category during operation according to IEC 60721 Installation/ mounting/ dimensions fastening method • of modules and accessories height width shape of the installation opening mounting diameter positive tolerance of installation diameter mounting height installation width | Screw-type terminal 2x (0.5 0.75 mm²) 2x (1.0 1.5 mm²) 2x (0.5 1.5 mm²) 2x (1,0 1,5 mm²) 2x (1,0 1,5 mm²) 2x (18 14) 1 1.2 N·m 0.8 0.9 N·m -25 +70 °C -40 +80 °C 3M6, 3S2, 3B2, 3C3, 3K6 (with relative air humidity of 10 95%, no condensation in operation permitted for all devices behind front panel) Front plate mounting 40 mm 30 mm round 22.3 mm 0.4 mm 49.4 mm 29.5 mm |

Siemens has decided to exit the Russian market (see here).

https://press.siemens.com/global/en/pressrelease/siemens-wind-down-russian-business

Siemens is working on the renewal of the current EAC certificates.

Please contact your local Siemens office on the status of validity of the EAC certification if you intend to import or offer to supply these products to an EAC relevant market (other than the sanctioned EAEU member states Russia or Belarus).

Information on the packaging

https://support.industry.siemens.com/cs/ww/en/view/109813875

Information- and Downloadcenter (Catalogs, Brochures,...) https://www.siemens.com/ic10

Industry Mall (Online ordering system)

https://mall.industry.siemens.com/mall/en/en/Catalog/product?mlfb=3SU1150-4BF11-1BA0-Z X90

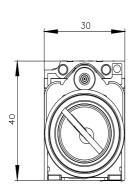
Cax online generator

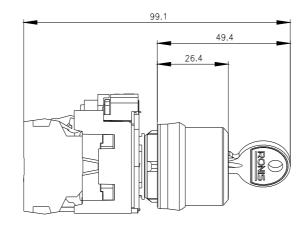
http://support.automation.siemens.com/WW/CAXorder/default.aspx?lang=en&mlfb=3SU1150-4BF11-1BA0-Z X90

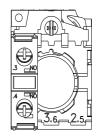
Service&Support (Manuals, Certificates, Characteristics, FAQs,...)

https://support.industry.siemens.com/cs/ww/en/ps/3SU1150-4BF11-1BA0-Z X90

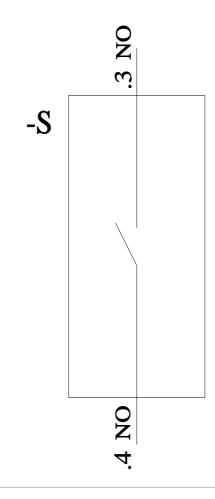
Image database (product images, 2D dimension drawings, 3D models, device circuit diagrams, EPLAN macros, ...) http://www.automation.siemens.com/bilddb/cax_de.aspx?mlfb=3SU1150-4BF11-1BA0-Z X90&lang=en







7/8/2023



last modified:

1/27/2022 🖸