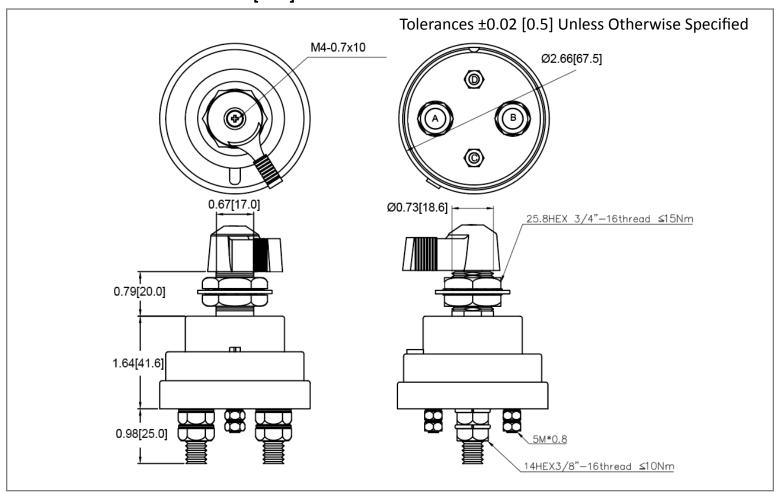
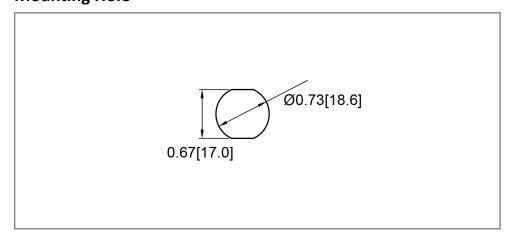


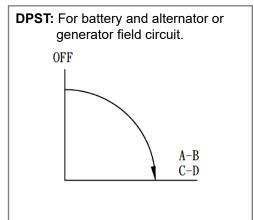
## **Mechanical Dimensions: Inches [mm]**



## **Mounting Hole**



# **Circuit Diagram**



# **Electrical Specifications**

<b>Operation Voltage Range</b>	6VDC-36VDC
Continuous Rating	24VDC 180A (Large Studs) 20A (Small Studs)
Intermittent Rating Insulation Resistance	1000A for 15secs intervals 100M ohms/ 500VDC
Dielectric Strength	AC 1000V 1 minute
Operation Temperature	-40°C~85°C

## **Material Specifications**

Zinc diecast construction			
Sealed with O-rings at base and mounting stem			
Copper, Silver plated terminals			
Ingress Protection IP 65			

# Battery Disconnect HDB3-2A-3-A



Rev	Date of issue	Revision Notes	Designed	Approved
В	07-28-2023	updated mounting hole; updated continuous rating	RC	OF