SIEMENS

Data sheet



Pushbutton, 22 mm, round, plastic, green, pushbutton, flat, momentary contact type, with holder 1 NO+1 NC, screw terminal,

product brand name	SIRIUS ACT
product designation	Pushbuttons
design of the product	Complete unit
product type designation	3SU1
product line	Plastic, black, 22 mm
manufacturer's article number	
 of supplied contact module at position 1 	3SU1400-1AA10-1FA0
of the supplied holder	<u>3SU1550-0AA10-0AA0</u>
 of the supplied actuator 	3SU1000-0AB40-0AA0
number of command points	1
Actuator	
design of the actuating element	Button, flat
principle of operation of the actuating element	momentary contact type
product extension optional light source	No
color of the actuating element	green
material of the actuating element	plastic
shape of the actuating element	round
outer diameter of the actuating element	29.45 mm
number of contact modules	1
Front ring	
product component front ring	Yes
design of the front ring	Standard
material of the front ring	plastic
color of the front ring	black
Holder	
material of the holder	Plastic
Display	
number of LED modules	0
General technical data	
product function positive opening	Yes
product component light source	No
insulation voltage rated value	500 V
degree of pollution	3
type of voltage of the operating voltage	AC/DC
surge voltage resistance rated value	6 kV
protection class IP	IP66, IP67, IP69(IP69K)
of the terminal	IP20, clamping screw tightened
degree of protection NEMA rating	1, 2, 3, 3R, 4, 4X, 12, 13
shock resistance	
according to IEC 60068-2-27	sinusoidal half-wave 15g / 11 ms

 for railway applications according to EN 61373 	Category 1, Class B		
vibration resistance			
according to IEC 60068-2-6	10 500 Hz: 5g		
 for railway applications according to EN 61373 	Category 1, Class B		
operating frequency maximum	3 600 1/h		
mechanical service life (operating cycles) typical	10 000 000		
electrical endurance (operating cycles) typical	10 000 000		
thermal current	10 A		
reference code according to IEC 81346-2	S		
continuous current of the C characteristic MCB	10 A; for a short-circuit current smaller than 400 A		
continuous current of the quick DIAZED fuse link	10 A		
continuous current of the DIAZED fuse link gG	10 A		
Substance Prohibitance (Date)	10/01/2014		
operating voltage			
• at AC			
— at 50 Hz rated value	5 500 V		
— at 60 Hz rated value	5 500 V		
at DC rated value	5 500 V		
ower Electronics			
contact reliability	One maloperation per 100 million (17 V, 5 mA), one mal (5 V, 1 mA)	operation per 10 millior	
uxiliary circuit			
design of the contact of auxiliary contacts	Silver alloy		
number of NC contacts for auxiliary contacts	1		
number of NO contacts for auxiliary contacts	1		
onnections/ Terminals			
type of electrical connection	screw-type terminals		
of modules and accessories	Screw-type terminal		
type of connectable conductor cross-sections			
 solid with core end processing 	2x (0.5 0.75 mm²)		
 solid without core end processing 	2x (1.0 1.5 mm²)		
 finely stranded with core end processing 	2x (0.5 1.5 mm²)		
 finely stranded without core end processing 	2x (1,0 1,5 mm²)		
 for AWG cables 	2x (18 14)		
tightening torque of the screws in the bracket	1 1.2 N·m		
tightening torque with screw-type terminals	0.8 0.9 N·m		
mbient conditions			
ambient temperature			
during operation	-25 +70 °C		
during storage	-40 +80 °C		
environmental category during operation according to IEC 60721	3M6, 3S2, 3B2, 3C3, 3K6 (with relative air humidity of 10 95%, no condensation in operation permitted for all devices behind front panel)		
nstallation/ mounting/ dimensions			
fastening method	front plate mounting		
of modules and accessories	Front plate mounting		
height	40 mm		
width	30 mm		
shape of the installation opening	round		
mounting diameter	22.3 mm		
positive tolerance of installation diameter	0.4 mm		
mounting height	11 mm		
installation width	29.5 mm		
installation depth	71.7 mm		
ertificates/ approvals			
General Product Approval		Declaration of Con formity	



Confirmation









Declaration of Conformity

Test Certificates

Marine / Shipping



Special Test Certificate

Type Test Certificates/Test Report







Marine / Shipping

other

Environment



Confirmation

Environmental Confirmations

Further information

Siemens has decided to exit the Russian market (see here).

https://press.siemens.com/global/en/pressrelease/siemens-wind-down-russian-business

Siemens is working on the renewal of the current EAC certificates.

Please contact your local Siemens office on the status of validity of the EAC certification if you intend to import or offer to supply these products to an EAC relevant market (other than the sanctioned EAEU member states Russia or Belarus).

Information on the packaging

https://support.industry.siemens.com/cs/ww/en/view/109813875

Information- and Downloadcenter (Catalogs, Brochures,...)

https://www.siemens.com/ic10

Industry Mall (Online ordering system)

https://mall.industry.siemens.com/mall/en/en/Catalog/product?mlfb=3SU1100-0AB40-1FA0

Cax online generator

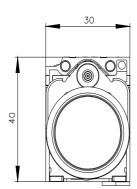
http://support.automation.siemens.com/WW/CAXorder/default.aspx?lang=en&mlfb=3SU1100-0AB40-1FA0

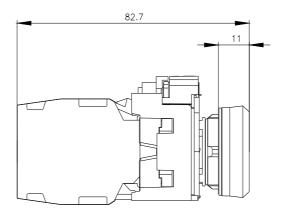
Service&Support (Manuals, Certificates, Characteristics, FAQs,...)

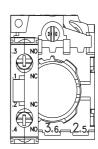
https://support.industry.siemens.com/cs/ww/en/ps/3SU1100-0AB40-1FA0

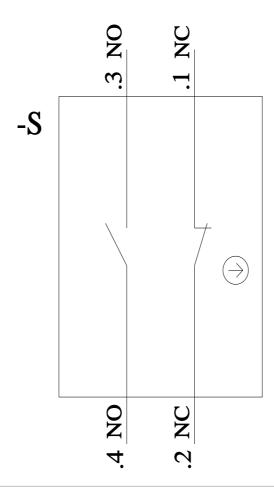
Image database (product images, 2D dimension drawings, 3D models, device circuit diagrams, EPLAN macros, ...)

http://www.automation.siemens.com/bilddb/cax_de.aspx?mlfb=3SU1100-0AB40-1FA0&lang=en









last modified: 1/26/2022 🖸