DSR Series

IP65 Sealed, Illuminated Rocker Switches





Agency Approvals

Agency	Agency File Number
c '91 2°us	UL61508-1
	ENEC-03099-M2

Specifications

Contact Rating	16(4)A @ 125/250 VAC 16A @ 12 VDC 6A @ 28 VDC
Electrical Life	10,000 make-and-break cycles at full load.
Dielectric Strength	AC 1500V 1 minute
Insulation Resistance	DC 500V 100M ohm min.
Operating Temperature	-25°C to 85°C

Description

The new DSR series is a IP65 sealed Illuminated Rocker Switch. All switches are RoHS compliant and available both illuminated (LED or NEON, red, green and blue) and non-illuminated (black or red). For applications in harsh environments the IP65 sealing offers protection against solid objects, liquids or dust. Rated up to 16A @ 125/250VAC.

Features & Benefits

- IP65 seal above the panel
- LED or NEON illumination options
- Electrical ratings up to 16 amps
- 4.8 quick connect terminals
- RoHS compliant

Applications

- Control panels
- Heavy equipment

Industrial instruments

Materials

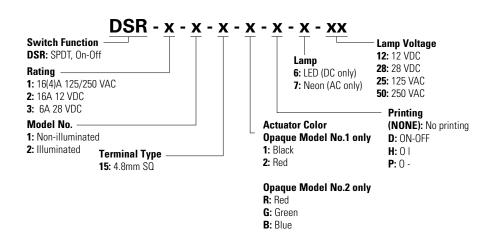
Frame	Black, nylon #66	
Actuator	Black, Silicon	
Waterproof Rubber	Black Silicon	
Terminals	Silver plated, copper alloy	

Notes

Specifications and materials listed above are for switches with standard options. For information on specific and custom switches, consult Customer Service Center.

Ordering Number

To order, simply select desired option from each category and place in the appropriate box. For additional options not shown in catalog, consult Customer Service Center.



DSR Series

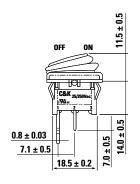
IP65 Sealed, Illuminated Rocker Switches



Switch Function

		Switch Function		Cor	Connected Terminals			
No. Poles	Model No.			4			4	Schematic
	DSR11	OFF	NONE	ON	-	-	2-1	1 2 Non-illuminated
	DSR12	OFF	NONE	ON	-	-	2-1	1 2 3 Neon Illumination
SP	DSR22	OFF	NONE	ON	-	-	2-1	1 2 3 LED Illumination
	DSR32	OFF	NONE	ON	-	-	2-1	1 2 3 LED Illumination

Non-Illuminated

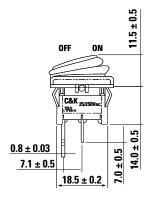


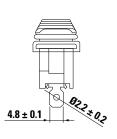




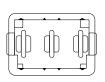


LED & Neon Illuminated









Neon

Ideon		
Circuit Diagram		
On	1 2 3	
Off		

LED

Circuit Diagram	
On	
Off	1 2 3

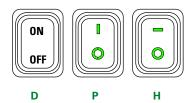


DSR Series

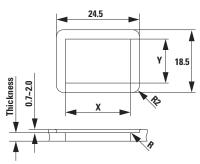
IP65 Sealed, Illuminated Rocker Switches



Actuator Marking



Mounting Hole



Thickness	x	Y
0.75 - 1.5	19.4 - 0.1	13 + 0.1
1.5 - 2.5	19.8 - 0.1	13 + 0.1

Actuator Color

Option Code	Actuator Color
1	Black, non-illuminated
2	Red, non-illuminated
R	Red, illuminated
G	Green, illuminated
В	Blue, illuminated





