SIEMENS

Data sheet

3SU1100-2BM60-3NA0-Z X90



Selector switch, illuminable, 22 mm, round, plastic, white, selector switch, short, 3 switch positions I>O<II, momentary contact type, 10:30h/12h/13:30h, with holder, 1 NO, 1 NO, spring-type terminal, Z=20-unit packaging

product brand name	SIRIUS ACT
product designation	Selector switches
design of the product	Complete unit
product type designation	3SU1
product line	Plastic, black, 22 mm
manufacturer's article number	
 of supplied contact module at position 1 	<u>3SU1400-1AA10-3BA0</u>
 of supplied contact module at position 2 	<u>3SU1400-1AA10-3BA0</u>
 of the supplied holder 	<u>3SU1550-0AA10-0AA0</u>
 of the supplied actuator 	<u>3SU1002-2BM60-0AA0</u>
Enclosure	
number of command points	1
Actuator	
design of the actuating element	Selector, short
principle of operation of the actuating element	momentary contact, 2x45° (10:30 h/12 h/13:30 h), return on both sides
product extension optional light source	Yes
color of the actuating element	white
material of the actuating element	plastic
shape of the actuating element	round
outer diameter of the actuating element	32.3 mm
number of contact modules	2
number of switching positions	3
actuating angle	
clockwise	45°
anticlockwise	45°
Front ring	
product component front ring	Yes
design of the front ring	standard
material of the front ring	plastic
color of the front ring	black
Holder	
material of the holder	Plastic
Display	
number of LED modules	0
General technical data	
product function positive opening	No
product component light source	No
insulation voltage rated value	500 V
degree of pollution	3
type of voltage of the operating voltage	AC/DC

surge voltage resistance rated value	6 kV
protection class IP	IP66, IP67, IP69(IP69K)
• of the terminal	IP20
degree of protection NEMA rating	1, 2, 3, 3R, 4, 4X, 12, 13
shock resistance	
 according to IEC 60068-2-27 	sinusoidal half-wave 15g / 11 ms
 for railway applications according to EN 61373 	Category 1, Class B
vibration resistance	
 according to IEC 60068-2-6 	10 500 Hz: 5g
 for railway applications according to EN 61373 	Category 1, Class B
operating frequency maximum	1 800 1/h
mechanical service life (operating cycles) typical	1 000 000
electrical endurance (operating cycles) typical	10 000 000
thermal current	10 A
reference code according to IEC 81346-2	S
continuous current of the C characteristic MCB	10 A; for a short-circuit current smaller than 400 A
continuous current of the quick DIAZED fuse link	10 A
continuous current of the DIAZED fuse link gG	10 A
Substance Prohibitance (Date)	10/01/2014
operating voltage	
• at AC	
— at 50 Hz rated value	5 500 V
— at 60 Hz rated value	5 500 V
at DC rated value	5 500 V
Power Electronics	
contact reliability	One maloperation per 100 million (17 V, 5 mA), one maloperation per 10 million
Auxiliary circuit	(5 V, 1 mA)
	Silver alloy
design of the contact of auxiliary contacts number of NC contacts for auxiliary contacts	Silver alloy 0
number of NO contacts for auxiliary contacts	2
Connections/ Terminals	2
type of electrical connection	spring-loaded terminals
of modules and accessories	Spring-type terminal
type of connectable conductor cross-sections	Opring-type terminal
solid without core end processing	2x (0.25 1.5 mm²)
 finely stranded with core end processing 	2x (0.25 0.75 mm ²)
 finely stranded without core end processing 	2x (0.25 1.5 mm²)
 for AWG cables 	2x (24 16)
tightening torgue of the screws in the bracket	1 1.2 N·m
Safety related data	
B10 value with high demand rate according to SN 31920	300 000
proportion of dangerous failures	
with low demand rate according to SN 31920	20 %
	20 %
 with high demand rate according to SN 31920 	20 78
with high demand rate according to SN 31920 failure rate [FIT] with low demand rate according to SN 31920	100 FIT
failure rate [FIT] with low demand rate according to SN 31920 Ambient conditions	
failure rate [FIT] with low demand rate according to SN 31920	
failure rate [FIT] with low demand rate according to SN 31920 Ambient conditions ambient temperature	100 FIT
failure rate [FIT] with low demand rate according to SN 31920 Ambient conditions ambient temperature • during operation	100 FIT -25 +70 °C
failure rate [FIT] with low demand rate according to SN 31920 Ambient conditions ambient temperature • during operation • during storage	100 FIT -25 +70 °C -40 +80 °C
failure rate [FIT] with low demand rate according to SN 31920 Ambient conditions ambient temperature • during operation • during storage environmental category during operation according to IEC	100 FIT -25 +70 °C -40 +80 °C 3M6, 3S2, 3B2, 3C3, 3K6 (with relative air humidity of 10 95%, no
failure rate [FIT] with low demand rate according to SN 31920 Ambient conditions ambient temperature	100 FIT -25 +70 °C -40 +80 °C 3M6, 3S2, 3B2, 3C3, 3K6 (with relative air humidity of 10 95%, no
failure rate [FIT] with low demand rate according to SN 31920 Ambient conditions ambient temperature	100 FIT -25 +70 °C -40 +80 °C 3M6, 3S2, 3B2, 3C3, 3K6 (with relative air humidity of 10 95%, no
failure rate [FIT] with low demand rate according to SN 31920 Ambient conditions ambient temperature	100 FIT -25 +70 °C -40 +80 °C 3M6, 3S2, 3B2, 3C3, 3K6 (with relative air humidity of 10 95%, no condensation in operation permitted for all devices behind front panel)
failure rate [FIT] with low demand rate according to SN 31920 Ambient conditions ambient temperature	100 FIT -25 +70 °C -40 +80 °C 3M6, 3S2, 3B2, 3C3, 3K6 (with relative air humidity of 10 95%, no condensation in operation permitted for all devices behind front panel) Front plate mounting
failure rate [FIT] with low demand rate according to SN 31920 Ambient conditions ambient temperature • during operation • during storage environmental category during operation according to IEC 60721 Installation/ mounting/ dimensions fastening method • of modules and accessories height	100 FIT -25 +70 °C -40 +80 °C 3M6, 3S2, 3B2, 3C3, 3K6 (with relative air humidity of 10 95%, no condensation in operation permitted for all devices behind front panel) Front plate mounting 40 mm
failure rate [FIT] with low demand rate according to SN 31920 Ambient conditions ambient temperature	100 FIT -25 +70 °C -40 +80 °C 3M6, 3S2, 3B2, 3C3, 3K6 (with relative air humidity of 10 95%, no condensation in operation permitted for all devices behind front panel) Front plate mounting 40 mm 32.3 mm
failure rate [FIT] with low demand rate according to SN 31920 Ambient conditions ambient temperature	100 FIT -25 +70 °C -40 +80 °C 3M6, 3S2, 3B2, 3C3, 3K6 (with relative air humidity of 10 95%, no condensation in operation permitted for all devices behind front panel) Front plate mounting 40 mm 32.3 mm round
failure rate [FIT] with low demand rate according to SN 31920 Ambient conditions ambient temperature	100 FIT -25 +70 °C -40 +80 °C 3M6, 3S2, 3B2, 3C3, 3K6 (with relative air humidity of 10 95%, no condensation in operation permitted for all devices behind front panel) Front plate mounting 40 mm 32.3 mm round 22.3 mm

installation width	32.3 mm
installation depth	49.7 mm
Certificates/ approvals	

Siemens has decided to exit the Russian market (see here).

https://press.siemens.com/global/en/pressrelease/siemens-wind-down-russian-business

Siemens is working on the renewal of the current EAC certificates.

Please contact your local Siemens office on the status of validity of the EAC certification if you intend to import or offer to supply these products to an EAC relevant market (other than the sanctioned EAEU member states Russia or Belarus).

Information on the packaging

https://support.industry.siemens.com/cs/ww/en/view/109813875

Information- and Downloadcenter (Catalogs, Brochures,...)

https://www.siemens.com/ic10

Industry Mall (Online ordering system)

https://mall.industry.siemens.com/mall/en/en/Catalog/product?mlfb=3SU1100-2BM60-3NA0-Z X90

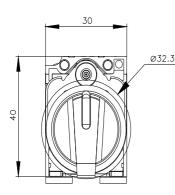
Cax online generator

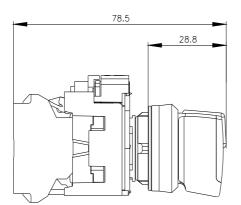
http://support.automation.siemens.com/WW/CAXorder/default.aspx?lang=en&mlfb=3SU1100-2BM60-3NA0-Z X90

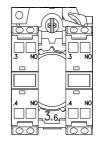
Service&Support (Manuals, Certificates, Characteristics, FAQs,...)

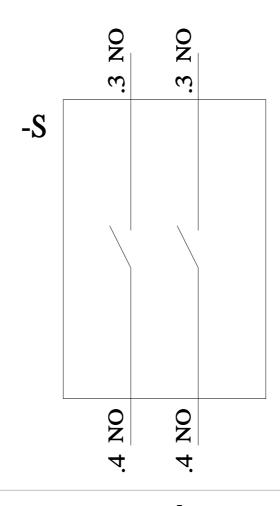
https://support.industry.siemens.com/cs/ww/en/ps/3SU1100-2BM60 -7 XQU

Image database (product images, 2D dimension drawings, 3D models, device circuit diagrams, EPLAN macros, ...) http://www.automation.siemens.com/bilddb/cax_de.aspx?mlfb=3SU1100-2BM60-3NA0-Z X90&lang=en









last modified:

4/20/2022 🖸