Momentary Action Switches https://www.schurter.com /PG09

MCS 18 Front

Membrane Switch Frontpanel Short Stroke 18 mm



Membrane Switch Frontpanel Short Stroke 18 mm square White, lettered



Membrane Switch Frontpanel Short Stroke 18 mm round red, lettered



Membrane Switch Frontpanel Short Stroke 18 mm round green

See below: Approvals and Compliances

Weblinks

pdf data sheet, html datasheet, General Product Information, CAD-Drawings, Product News, Detailed request for product

- rent colours
- High lifetime with 5 million actuations
- Front and rear tested to degree of protection IP65 Snap-in type from front side

- Momentary action switch available in version square or round in diffe-

- Solder terminals

Description

Unique Selling Proposition

- Unique mechanical switches with tactile feedback
- Small mounting depth
- Various lettering options

Technical Data

Electrical Data			
Impulse Withstand Voltage (ESD)	± 16 kV		
Contact Material Silver			
Switching Voltage	min. 5 VDC, max. 48 VDC		
Switching current	max. 125 mA		
Rated Switching Capacity	0.72 W		
Lifetime	> 1 million actuations at Rated Swit- ching Capacity		
Contact Resistance	< 50mΩ		
	$< 150 \text{ m}\Omega$ after lifetime		
Insulation Resistance	> 100 MΩ		
Duration of Bounce	typ. 0.1 ms		
Contact Material Gold			
Switching Voltage	min. 50 mVDC, max. 24 VDC		
Switching current	max. 80 mA		
Rated Switching Capacity	0.36 W		
Lifetime	> 1 million actuations at Rated Swit- ching Capacity		
Contact Resistance	< 50 m Ω		
	$< 150 \text{ m}\Omega$ after lifetime		
Insulation Resistance	> 100 MΩ		
Duration of Bounce	typ. 0.1 ms		

3 ± 1 N	
0.5 ± 0.1 mm	
> 50 N	
> 1 million actuations	
8N/cm	
-25 °C to 60 °C	
-25 °C to 60 °C	
IP65 (only with accessory kit)	
Ag / Au	
235 °C / 2 sec (IEC 60068-2-20 Test Ta Method 1)	
260 °C / 5 sec (IEC 60068-2-20 Test Tb Method 1A)	
Thermoplastic (PES)	
Thermoplastic (PES)	
Thermoplastic (PBT)	
CuZn37 3 µm Ni 2 µm Au; CuZn37 2.5	
µm Ag	
Tin-plated	

Approvals and Compliances

Detailed information on product approvals, code requirements, usage instructions and detailed test conditions can be looked up in Details about Approvals

SCHURTER products are designed for use in industrial environments. They have approvals from independent testing bodies according to national and international standards. Products with specific characteristics and requirements such as required in the automotive sector according to IATF 16949, medical technology according to ISO 13485 or in the aerospace industry can be offered exclusively with customer-specific, individual agreements by SCHURTER.

MCS 18 Front

On 1 June 2007, Regulation (EC) No 1907/2006 on the Registration, Evaluation, Authorization and Restriction of Chemicals 1 (abbreviated as

"REACH") entered into force.

Application standards

Application standards where the product can be used

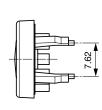
REACH

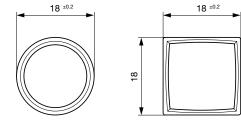
1.1.			
Organization	Design	Standard	Description
IEC.	Suitable for applications acc.	IEC/UL 62368-1	Audio/video, information and communication technology equipment - Part 1: Safety requirements
Compliances The product comp	blies with following Guide Lines		
Identification	Details	Initiator	Description
ROHS	RoHS	SCHURTER AG	Directive RoHS 2011/65/EU, Amendment (EU) 2015/863
0	China RoHS	SCHURTER AG	The law SJ / T 11363-2006 (China RoHS) has been in force since 1 March 2007. It is similar to the EU directive RoHS.

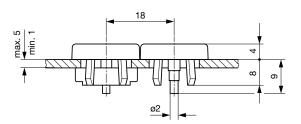
SCHURTER AG

Dimension [mm]

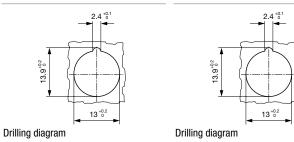
REACH



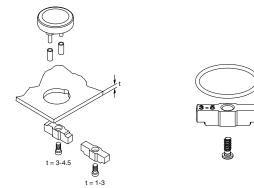




Dimension

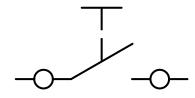


Assembly Instructions



Accessory kit IP65 has to be ordered separately

Diagrams



Order Index Lettering

Laser Marking			
001 = A	021 = U	041 =÷	061 = EIN
002 = B	022 = V	042 = *	062 = AUS
003 = C	023 = W	043 = =	063 = AUF
004 = D	024 = X	044 = #	064 = AB
005 = E	025 = Y	045 = ↔	065 = ON
006 = F	026 = Z	046 = \$	066 = OFF
007 = G	027 = 0	047 = →	067 = UP
008 = H	028 = 1	048 = ←	068 = DOWN
009 = I	029 = 2	049 = ↓	069 = HIGH
010 = J	030 = 3	050 = ↑	070 = LOW
011 = K	031 = 4	051 = %	071 = ON/OFF
012 = L	032 = 5	052 = √	072 = START
013 = M	033 = 6	053 = CTRL	073 = RESET
014 = N	034 = 7	054 = RETURN	074 =
015 = O	035 = 8	055 = SHIFT	075 = 🌾
016 = P	036 = 9	056 = LOCK	076 =
017 = Q	037 =+	057 = STOP	077 =
018 = R	038 =-	058 = ENTER	
019 = S	039 =.	059 = BACK	
020 = T	040 = x	060 = LINE	
Please note that the font size of	lepends on the number of charac	ters	

Letter heights and Fonts

- Single characters, Univers 65
- Legends max. 6 characters in line, Univers 65
- Insert label and front foil anthracite, RAO 7016
 Characters and symbols light grey, RAL 7035

MCS 18 Front

Order number key

M C S 18 - A - BK	- GN - 038 - AG	-S-P-00-S
1 2 3	4 5 6	7 8 9 10
Diameter		्रु 1
18 mm	=	18
Housing shape		2 ک
Round Square	=	A B
Bezel color		٩ 3
Black	=	BK
White	=	WT
Grey	=	GY
Yellow	=	YL
Green	=	GN
Red	=	RD
Orange	=	OR
Blue	=	BL
Actuator color		4 (
Black	=	BK
White	=	WT
Grey	=	GY
Yellow	=	YL
Green	=	GN
Red	=	RD
Orange Blue	=	OR BL
Anthracite	=	AN
Marking type		Q 5
Customer spec.	=	222
None	=	000
Standard symbols	=	001-077
See in the table "Order Index Lettering"		
Contact material		୍ଦ୍ଧି 6
Silver	=	AG
Gold	=	AU
Mounting		i 7
Print	=	P
Snap-in (1.0-5.0 mm)	=	S
Terminal switch		%
Pin	=	Р
Solder	=	S
Accessories		9
None	=	00
IP65 kit	=	IP
Execution Type		୍ଦ୍ତ 10
Standard	=	S
Customized	=	С

MCS 18 Front

All Variants

Kontakte	Form	Color Bezel	Color Touchpad	Marking	Bestellnummer
Ag	round	white	white	without Lettering	1241.1104.8098
Ag	square	black	red	without Lettering	1241.1100.7093
Ag	square	black	green	without Lettering	1241.1100.7095
Ag	square	black	black	without Lettering	1241.1100.7097
Ag	round	black	yellow	without Lettering	1241.1104.7091
Ag	round	black	red	without Lettering	1241.1104.7093
Ag	round	black	green	without Lettering	1241.1104.7095
Ag	round	black	grey	without Lettering	1241.1104.7096
Ag	round	black	black	without Lettering	1241.1104.7097
Ag	round with soldering aid	black	black	without Lettering	1241.1113.7097
Accessory kit IP65	-	-	-	-	0098.9201

For Lettering versions see tables "Lettering" and "Order Index Lettering" to determine the symbol

Availability for all products can be searched real-time: https://www.schurter.com/en/info-center/support-tools/stock-check-distributors

Packaging unit

100 pcs