





219 SERIES HEAT SINKS FOR TO-263 DEVICES



219-263A HEAT SINK FOR TO-263 DEVICES



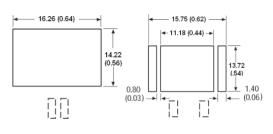
Innovation in SMT compatible heat sinks to meet the needs of newer higher power SMT semiconductors. The 219 Series heat sinks unique design (Patent Pending) combines the technology of automatically assembling the tin plated solderable wires/rods with that of extruded aluminum anodized heat sink body to configure these SMT heat sinks. Rods/wires named "Rollers" are mated mechanically to the heat sink body by forging to reduce the interface thermal resistance between the drains & heat dissipation body.

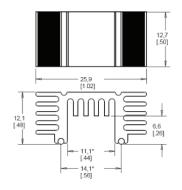
FEATURES AND BENEFITS

- Increased thermal performance up to 30% over bright copper heat sinks from improved radiation of the black finish.
- Increased surface areas by 3 times therefore thermal performance up to 300% over the aluminum stamped heat sinks on markets.
- Light weight aluminum construction allows faster pick and place assembly reducing the manufacturing cycle time.
- Radius mounted "Rollers" are designed for maximizing heat transfer from component and to avoid "bottle neck" heat transfer like the Aluminum stamped heat sinks.
- Available in bulk packaging or Tape & Reel.

Part Number	Description	Attachment	Length	Width	Height Off Base (Height Of Fin)	Power Dissipation @ Temperature Rise	Thermal Resistance @ Forced Air Flow	Package Type
219-263A	TO-263 SMD	Solderable	0.500"	1.020"	0.480"	2W @ 30°C	8°C/W @ 500 LFM	Bulk
	HEAT SINK ANODZD	Feet	(12.70mm)	(25.91mm)	(12.19mm)			

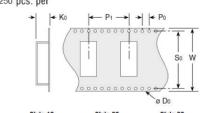
MECHANICAL DIMENSIONS





TAPE AND REEL INFORMATION

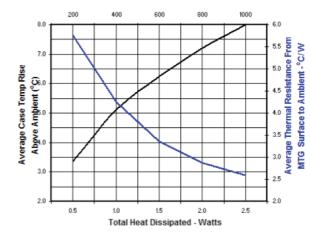
Reel diameter: 13.00" (330.00mm) 250 pcs. per



	Style 10	Style 20	Style 30	
Do	1.55mm	1.5mm	1.5mm	
Ko	10.5mm	12.20mm	11.50mm	
Po	4mm	4.0mm	4.0mm	
P ₁	24mm	24mm	24.0mm	
So	40.4mm	40.4mm	52.4mm	
W	44mm	44mm	56mm	

THERMAL RESISTANCE

Air Velocity - Feet Per Minute



TAPE DETAILS

HEAT SINK FOR TO-263 DEVICES

219-263A-TR



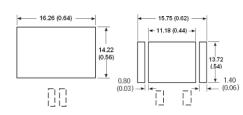
Innovation in SMT compatible heat sinks to meet the needs of newer higher power SMT semiconductors. The 219 Series heat sinks unique design (Patent Pending) combines the technology of automatically assembling the tin plated solderable wires/rods with that of extruded aluminum anodized heat sink body to configure these SMT heat sinks. Rods/wires named "Rollers" are mated mechanically to the heat sink body by forging to reduce the interface thermal resistance between the drains & heat dissipation body.

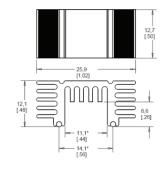
FEATURES AND BENEFITS

- · Increased thermal performance up to 30% over bright copper heat sinks from improved radiation of the black finish.
- · Increased surface areas by 3 times therefore thermal performance up to 300% over the aluminum stamped heat sinks on markets.
- Light weight aluminum construction allows faster pick and place assembly reducing the
- Radius mounted "Rollers" are designed for maximizing heat transfer from component and to avoid "bottle neck" heat transfer like the Aluminum stamped heat sinks.
- Available in bulk packaging or Tape & Reel.

Part Number	Description	Attachment	Length	Width	Height Off Base (Height Of Fin)	Power Dissipation @ Temperature Rise	Thermal Resistance @ Forced Air Flow	Package Type
219-263A-TR	TO-263 SMD HEAT SINK ANODZD	Solderable Feet	0.500" (12.70mm)	1.020" (25.91mm)	0.480" (12.19mm)	2W @ 30°C	8°C/W @ 500 LFM	Tape & Reel

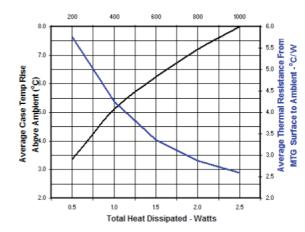
MECHANICAL DIMENSIONS





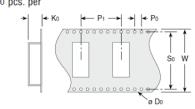
THERMAL RESISTANCE

Air Velocity - Feet Per Minute



TAPE AND REEL INFORMATION

Reel diameter: 13.00" (330.00mm) 250 pcs. per



	Style 10	Style 20	Style 30	
Do	1.55mm	1.5mm	1.5mm	
Ko	10.5mm	12.20mm	11.50mm	
Po	4mm	4.0mm	4.0mm	
P ₁	24mm	24mm	24.0mm	
So	40.4mm	40.4mm	52.4mm	
W	44mm	44mm	56mm	

wakefield-vette.com Contact us: (603) 635-2800