

Outdoor Cooler Series Thermoelectric Cooler Assembly

The AAX-260-24-55 is an Air-to-Air thermoelectric cooler assembly that uses impingement flow to transfer heat. It offers dependable compact performance by cooling objects via convection. Heat is absorbed and dissipated through high density heat exchangers equipped with air ducted shrouds and brand name fans. The heat pumping action occurs from custom designed thermoelectric modules that achieve a high coefficient of performance (COP) to minimize power consumption. This model has been designed to pass rigorous Telcordia test requirements conducted by our customers such as earthquake resistance, salt, fog, wind-driven rain, high temperature exposure, and dust contaminants. This is due to the selection of world class components such as brand fans with the highest degree of environmental protection and lifetime guaranteed waterproof connectors heavy duty anodization on the high-density heat sinks overheat protection and double environmental seals for the thermoelectric modules.

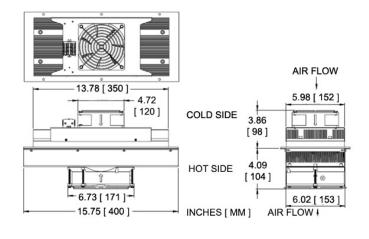


Features

- Wide operating temperature range from -40°C to +55°C
- Telcordia GR-487-CORE tested and verified by customers when integrated in telecom outdoor enclosures.
- Environmentally friendly solid-state operation
- · No compressor or CFC refrigerants
- Optional bi-polar thermostatic control

Applications

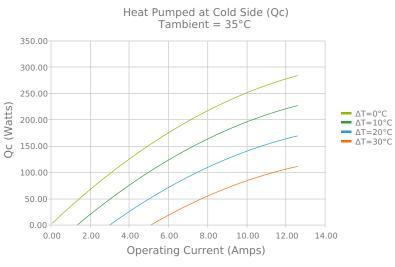
- Enclosure Cooling
- Cooling for Mobile Base Stations and Cell Towers
- Thermoelectric Cooling for Outdoor Kiosks
- Thermal Management Solutions for Beverage Cooling
- Energy Storage Systems

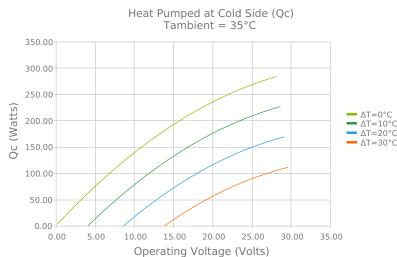






ELECTRICAL AND THERMAL PERFORMANCE

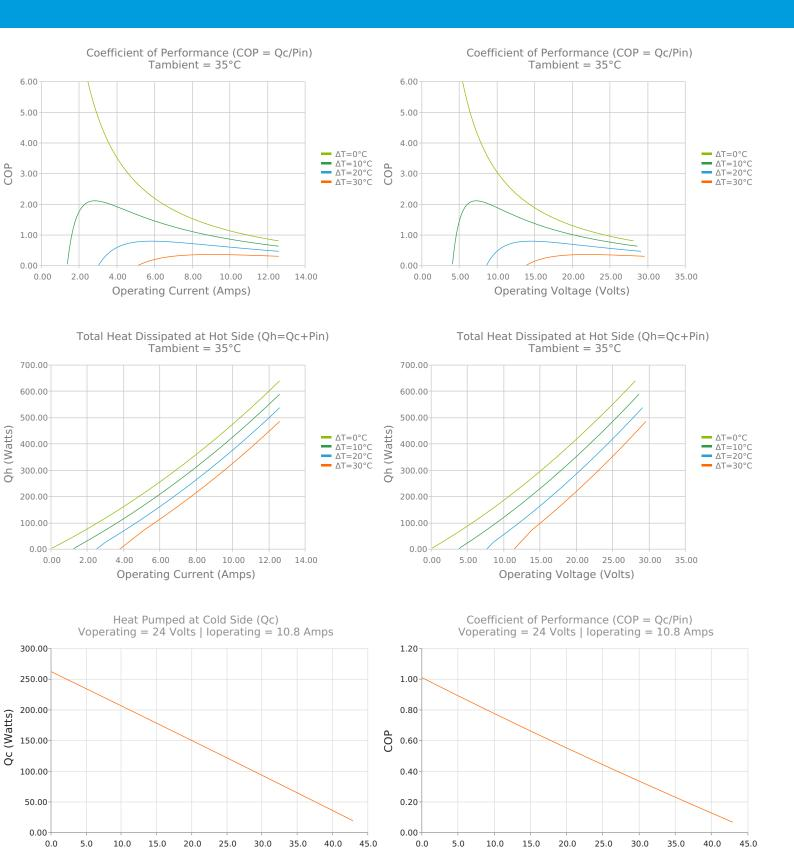




ΔT (°C)



ΔT (°C)





SPECIFICATIONS

Heat Transfer Mechanism, Cold Side

Heat Transfer Mechanism, Hot Side

Temperature Range (External Ambient)¹

Temperature Range (Internal Enclosure)

Supply Voltage

Current Draw

Power Supply

Performance Tolerance

Hi-Pot Testing

Fan MTBF

Heating²

Over-Temp Thermostat (Hot and Cold Side Heat Sink)

Sound Level (1 m distance)

Degree of Protection (Unit Internal Side)

Degree of Protection (Unit External Side)³

Weight

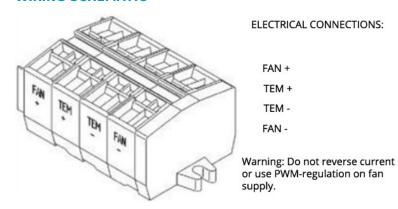
Panel Mounting

Air - Forced Convection
Air - Forced Convection
-40°C to 55°C
-20°C to 55°C
24.0 VDC nominal / 28.0 VDC maximum
11.0 A running / 12.7 A startup
264.0 Watts
10%
707 VDC
70000 hours
260 W
75°C ± 5°C (optional)
63 dBA
IP55
IP55
6.30 kg
Through (From External Side)



MOUNTING HOLE LOCATION 15.75 [400] 13.78 [350] 6X Ø 0.236 [6.0] Mounting Hole (on sheet metal) 5.91 [150] 5.91 [150] INCHES [MM]

WIRING SCHEMATIC



NOTES

¹Controller function shall not operate the external fan during heating mode.

 2 Heating capacity is rated at external temperature of -40°C, nominal voltage, and dT = -45°C.

³NEMA 4X requires an external shroud and is defined as the protection level for the enclosure.

Any information furnished by Laird and its agents, whether in specifications, data sheets, product catalogues or otherwise, is believed to be (but is not warranted as being) accurate and reliable, is provided for information only and does not form part of any contract with Laird. All specifications are subject to change without notice. Laird assumes no responsibility and disclaims all liability for losses or damages resulting from use of or reliance on this information. All Laird products are sold subject to the Laird Terms and Conditions of sale (including Laird's limited warranty) in effect from time to time, a copy of which will be furnished upon request.

© Copyright 2019-2024 Laird Thermal Systems, Inc. All rights reserved. Laird™, the Laird Ring Logo, and Laird Thermal Systems™ are trademarks or registered trademarks of Laird Limited or its subsidiaries.

Revision: 02 Date: 07-30-2024

Print Date: 07-30-2024