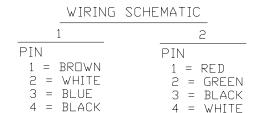


**SEE PAGE 2 FOR CONNECTOR DETAILS



FPM12A04IYYDF0Y

O1 = WIRING SCHEMATIC 1

O2 = WIRING SCHEMATIC 2

LENGTH

EX: 06 = 6 INCHES

12 = 12 INCHES

Full stainless steel variant successfully passes 96-hour salt spray testing per ASTM B117

NOTE: PACKAGED 10 PER BAG

RoHS COMPLIANT



THESE DRAWINGS AND SPECIFICATIONS ARE THE PROPERTY OF NorComp AND SHALL NOT BE REPRODUCED, COPIED OR USED AS THE BASIS FOR THE MANUFACTURE OR SALE OF A SHARE OF SALE OF SALE

DRAWN:

G. BROWN

DATE:

01/23/2019

UNITS = "as indicated" DO NOT SCALE FROM DRAWING



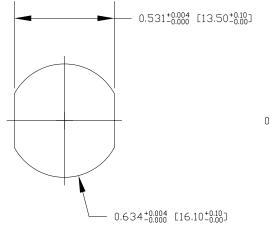
SCALE:	SHEET		OF	
NTS		1		2

FPM12A04IYYDF0Y

REV

5

DESCRIPTION: M12 4 POSITION STAINLESS STEEL FEMALE PIGTAIL



0.118 [3.00]

0.709 [18.00]

NUT

SPECIFICATIONS:

MATERIALS:

HOUSING: PBT, UL94 V-0, BLACK CONTACTS: 10μ"GOLD PLATED BRASS

NUT: 316 STAINLESS STEEL SHELL: 316 STAINLESS STEEL

ORING: EPDM, BLACK

ELECTRICAL:

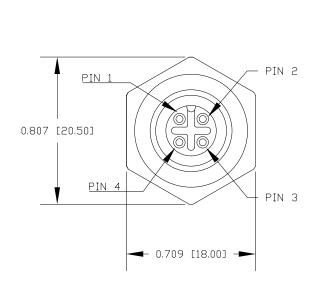
RATED CURRENT: 4A RATED VOLTAGE: 250V

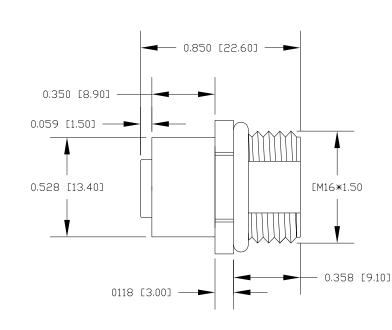
INSULATION RESISTANCE: 100 MOhms MIN. CONTACT RESISTANCE: 10 mOhms MAX.

ENVIRONMENT:

OPERATING TEMPERATURE: -40°C TO +85°C WATER PROOF: IP67 / IP68

RECOMMENDED PANEL CUT-OUT





RoHS COMPLIANT

区

THESE DRAWINGS AND SPECIFICATIONS ARE THE PROPERTY OF NorComp AND SHALL NOT BE REPRODUCED, COPIED OR USED AS THE BASIS FOR THE MANUFACTURE OR SALE OF APPARATUS WITHOUT WRITTEN PERMISSION.

DRAWN:

G. BROWN

DATE: 01/23/2019

UNITS = inch [mm]

DO NOT SCALE FROM DRAWING



SCALE:	SHEET		OF		REV
NTS		2		2	5

FPM12A04IYYDF0Y