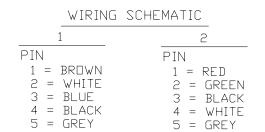
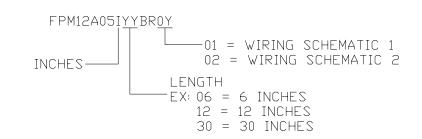


**SEE PAGE 2 FOR CONNECTOR DETAILS



NOTE: 6" AND 12" LENGTHS PACKAGED 10 PER BAG 30" LENGTH PACKAGED 10 PER BAG



Full stainless steel variant successfully passes 96-hour salt spray testing per ASTM B117

RoHS COMPLIANT



THESE DRAWINGS AND SPECIFICATIONS ARE THE PROPERTY OF NorComp AND SHALL NOT BE REPRODUCED, COPIED OR USED AS THE BASIS FOR THE MANUFACTURE OR SALE OF APPARATUS WITHOUT WRITTEN PERMISSION.

DRAWN: G. BROWN

DATE: 01/23/2019

UNITS = "as indicated" DO NOT SCALE FROM DRAWING

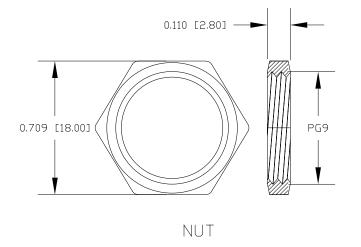


SCALE: SHEET OF REV NTS 1 2 5

FPM12A05IYYBR0Y

DESCRIPTION: M12 5 POSITION STAINLESS STEEL FEMALE PIGTAIL

 $0.531^{+0.004}_{-0.000}$ [13.50 $^{+0.10}_{-0.00}$] $0.602^{+0.004}_{-0.000}$ [15.30 $^{+0.10}_{-0.00}$]



SPECIFICATIONS:

MATERIALS:

HOUSING: PBT, UL94 V-0, BLACK CONTACTS: 10μ"GOLD PLATED BRASS

NUT: 316 STAINLESS STEEL SHELL: 316 STAINLESS STEEL

ORING: EPDM, BLACK

ELECTRICAL:

RATED CURRENT: 4A RATED VOLTAGE: 60V

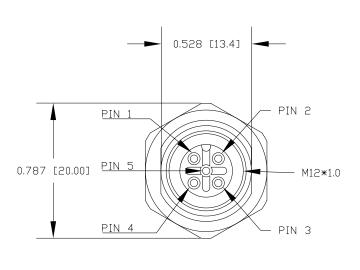
INSULATION RESISTANCE: 100 MOhms MIN.

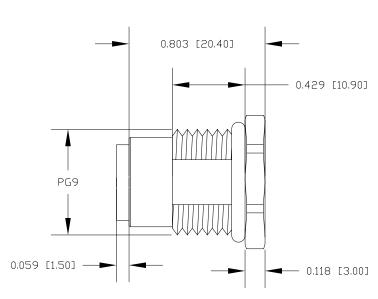
10 mOhms MAX. CONTACT RESISTANCE:

ENVIRONMENT:

-40°C TO +85°C **OPERATING TEMPERATURE:** WATER PROOF: IP67 / IP68

RECOMMENDED PANEL CUT-OUT







THE PROPERTY OF NorComp AND SHALL NOT BE REPRODUCED, COPIED OR USED AS THE BASIS FOR THE MANUFACTURE OR SALE OF APPARATUS WITHOUT WRITTEN PERMISSION. DRAWN:

G. BROWN

DATE: 01/23/2019 UNITS = inch [mm]

DO NOT SCALE FROM DRAWING



SCALE: SHEET **REV** OF NTS 2 2 5

DWG NO.

FPM12A05IYYBR0Y