



#### E502650

# **Features**

- Halogen Free Available Upon Request By Adding Suffix "-HF"
- Glass Passivated Chip Junction
- High Surge Forward Current Capability
- Epoxy Meets UL 94 V-0 Flammability Rating
- Lead Free Finish/RoHS Compliant (Note 1)("P" Suffix Designates RoHS Compliant. See Ordering Information)

# 10 Amp Bridge Rectifier 1000 Volts

# Maximum Ratings @ 25°C (Unless Otherwise Specified)

		Value		
Parameter	Symbol	GBU10MS	Unit	
Peak Repetitive Reverse Voltage	$V_{RRM}$			
Working Peak Reverse Voltage	$V_{RWM}$	1000	V	
DC Blocking Voltage	$V_R$			
RMS Reverse Voltage	V <sub>RMS</sub>	700	V	
Average Rectified Forward Current	I <sub>F(AV)</sub>	10 (T <sub>C</sub> =110°C,With Heatsink) 3.2 (T <sub>A</sub> =25°C,Without Heatsink)	Α	
Non-Repetitive Peak Surge Current @ 8.3ms Half Sine Wave	1	175	Α	
Non-Repetitive Peak Surge Current @ 1ms Square Wave	I <sub>FSM</sub>	350	A	
I²t Rating for Fusing @1ms≤t≤8.3ms	I <sup>2</sup> t	127		
Dielectric strength @Terminals to Case, AC 1 Minute	V <sub>dis</sub>	2.5	KV	

# 

DIMENSIONS					
DIM INCH		HES	MM		NOTE
DIIVI	MIN	MAX	MIN	MAX	NOTE
Α	0.860	0.880	21.80	22.30	
В	0.720	0.740	18.30	18.80	
С	0.130	0.142	3.30	3.60	
D	0.690	0.717	17.50	18.20	
Е	0.030	0.039	0.76	1.00	
F	0.018	0.024	0.46	0.60	
G	0.290	0.310	7.40	7.90	
Н	0.140	0.160	3.50	4.10	
I	0.065	0.085	1.65	2.16	
J	0.060	0.096	1.52	2.45	
K	0.077	0.098	1.95	2.50	
L	0.040	0.050	1.02	1.27	
M	0.190	0.210	4.83	5.33	
N	N 7.0° TYPICAL				

# **Internal Structure**

Simplified Outline	Graphic Symbol		
MCC <b>91</b> GBU 10MS - AC +			

Note: 1. High Temperature Solder Exemption Applied, see EU Directive Annex 7a.



# Thermal characteristics

Symbol	Parameter	Conditions	Min	Тур	Max	Unit
T <sub>J</sub>	Operating Junction Temperature Range		-55		150	°C
T <sub>stg</sub>	Storage Temperature Range		-55		150	°C
Rth <sub>(J-C)</sub>	Thermal Resistance from Junction to Case	Note 1		2		°C/W
Rth <sub>(J-A)</sub>	Thermal Resistance from Junction to Ambient	Without Heatsink		25		°C/W

Note:

# **Mechanical Data**

Recommended Mounting Torque: 5in·lbs

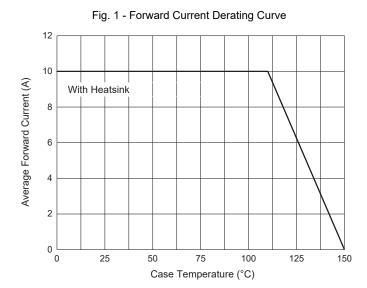
# Electrical Characteristics @ 25°C Unless Otherwise Specified(Per Diode)

Parameter	Symbol	Test Conditions	Min	Тур	Max	Unit
Forward Voltage	V <sub>F</sub>	I <sub>F</sub> =5A;T <sub>J</sub> =25°C			1.0	V
Reverse Current	I <sub>R</sub>	at Rated $V_R;T_J=25^{\circ}C$ at Rated $V_R;T_J=125^{\circ}C$			5 100	uA
Junction Capacitance	СЈ	V <sub>R</sub> =4V;f=1MHz;T <sub>J</sub> =25°C		50		pF

<sup>1.</sup>Device mounted on 75mm x 45mm x 5.5mm Aluminum Plate Heatsink.

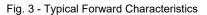


# **Curve Characteristics**



. Current 225 200 Peak Forward Surge Current (A) 175 150 125 100 75 50 25 8.3 ms Single Half Sine-Wave 0 10 100 Number of Cycles at 60 Hz

Fig. 2 - Maximum Non-Repetitive Peak Forward Surge



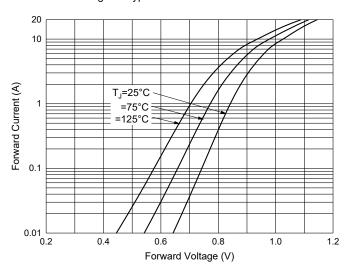


Fig. 4 - Typical Reverse Leakage Characteristics

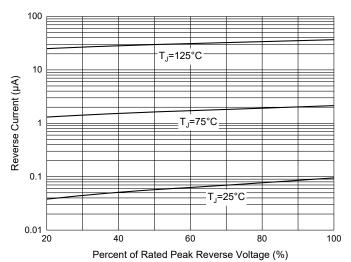
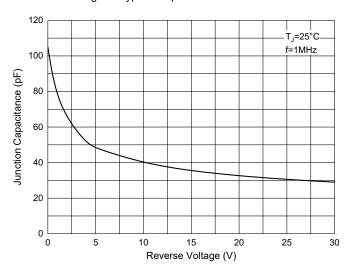


Fig. 5 - Typical Capacitance Characteristics





# **Ordering Information**

Device	Packing
GBU10MS-BP	Bulk:20pcs/Tube,1Kpcs/Box,2Kpcs/Carton

Note: Adding "-HF" Suffix For Halogen Free, eg. GBU10MS-BP-HF

#### \*\*\*IMPORTANT NOTICE\*\*\*

**Micro Commercial Components Corp**. reserves the right to make changes without further notice to any product herein to make corrections, modifications, enhancements, improvements, or other changes. **Micro Commercial Components Corp**. does not assume any liability arising out of the application or use of any product described herein; neither does it convey any license under its patent rights, nor the rights of others. The user of products in such applications shall assume all risks of such use and will agree to hold **Micro Commercial Components Corp**, and all the companies whose products are represented on our website, harmless against all damages. **Micro Commercial Components Corp**, products are sold subject to the general terms and conditions of commercial sale, as published at

https://www.mccsemi.com/Home/TermsAndConditions.

### \*\*\*LIFE SUPPORT\*\*\*

MCC's products are not authorized for use as critical components in life support devices or systems without the express written approval of Micro Commercial Components Corporation.

#### \*\*\*CUSTOMER AWARENESS\*\*\*

Counterfeiting of semiconductor parts is a growing problem in the industry. Micro Commercial Components (MCC) is taking strong measures to protect ourselves and our customers from the proliferation of counterfeit parts. MCC strongly encourages customers to purchase MCC parts either directly from MCC or from Authorized MCC Distributors who are listed by country on our web page cited below. Products customers buy either from MCC directly or from Authorized MCC Distributors are genuine parts, have full traceability, meet MCC's quality standards for handling and storage. MCC will not provide any warranty coverage or other assistance for parts bought from Unauthorized Sources. MCC is committed to combat this global problem and encourage our customers to do their part in stopping this practice by buying direct or from authorized distributors.