

Surface Mount Schottky Barrier Rectifier

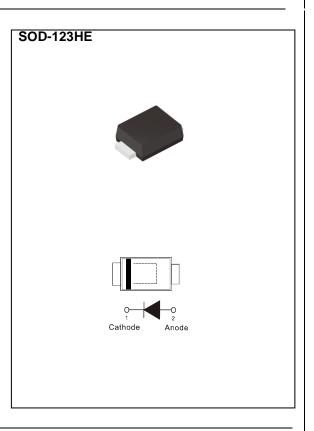
Voltage 60 V Current 3 A

Features

- Plastic package has Underwriters Laboratory Flammability Classification 94V-O
- For surface mounted applications in order to optimize board space
- Low power loss, high efficiency
- High surge current capability
- Acquire quality system certificate: TS16949
- AEC-Q101 qualified
- Lead free in compliance with EU RoHS 2011/65/EU directive
- Green molding compound as per IEC61249 Std. . (Halogen Free)

Mechanical Data

- Case: SOD-123HE Package
- Terminals: Solderable per MIL-STD-750, Method 2026
- Polarity: Color band denotes cathode end
- Approx. Weight: 0.0006 ounces, 0.0184 grams



Maximum Ratings and Thermal Characteristics (T_A = 25 °C unless otherwise noted)

PARAMETER	SYMBOL	LIMIT	UNITS
Maximum Repetitive Peak Reverse Voltage	V _{RRM}	60	V
Maximum Rms Voltage	V _{RMS}	42	V
Maximum Dc Blocking Voltage	V _{DC}	60	V
Maximum Average Forward Current	I _{F(AV)}	3	Α
Peak Forward Surge Current: 8.3 ms Single Half Sine- Wave Superimposed On Rated Load	I _{FSM}	80	А
Typical Junction Capacitance Measured at 1 MHZ And Applied $V_R = 4 V$	Сл	125	pF
	$R_{\theta JA}$	105	
Typical Thermal Resistance ^(Note 2)	R _{eJC}	20	°C/W
	$R_{ heta JL}$	20	
Operating Junction Temperature Range	TJ	-55~150	°C
Storage Temperature Range	T _{STG}	-55~150	°C



Electrical Characteristics (T_A = 25 °C unless otherwise noted)

PARAMETER	SYMBOL	TEST CONDITION	MIN.	TYP.	MAX.	UNITS
Forward Voltage ^(Note 1)		I _F = 1 A, T _J = 25 °C	-	0.43	-	V
	.,	I _F = 3 A, T _J = 25 °C	-	ı	0.65	
	VF	I _F = 1 A, T _J = 125 °C	-	0.36	-	
		I _F = 3 A, T _J = 125 °C	-	0.56	-	
Reverse Current ^(Note 3)		V _R = 48 V, T _J = 25 °C	-	9	-	uA
	I_R	V _R = 60 V, T _J = 25 °C	-	1	100	
		V _R = 60 V, T _J = 125 °C	-	7	-	mA

NOTES:

- 1. Pulse Test with PW =300usec, 1% Duty Cycle.
- 2. Mounted on 50cm² FR-4 PCB Board.
- 3. Short duration pulse test used to minimize self-heating effect.

June 18,2020 SS3060HE-AU-REV.14S Page 2



RATING AND CHARACTERISTIC CURVES

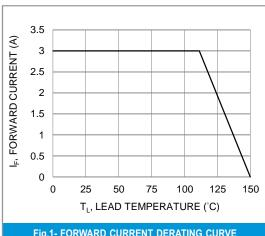


Fig.1- FORWARD CURRENT DERATING CURVE

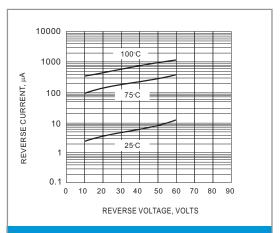


Fig.2- TYPICAL REVERSE CHARACTERISTICS

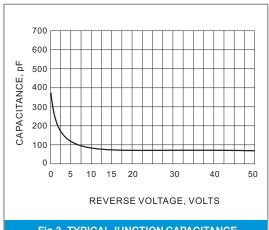
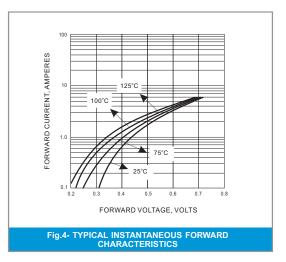


Fig.3-TYPICAL JUNCTION CAPACITANCE



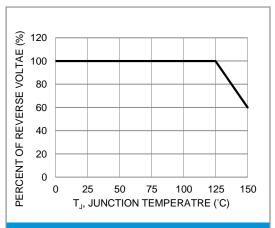


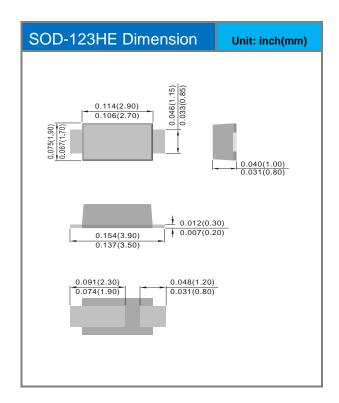
Fig.5- OPERATING TEMPERATURE DERATING CURVE

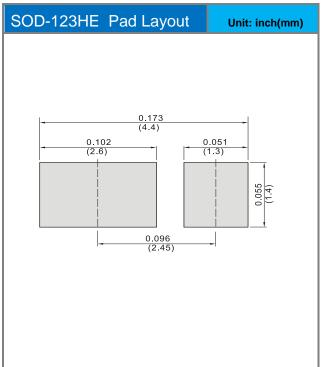


Product and Packing Information

Part No.	Package Type	Packing Type	Marking
SS3060HE-AU	SOD-123HE	3K / 7" Reel	ED

Packaging Information & Mounting Pad Layout







Disclaimer

- Reproducing and modifying information of the document is prohibited without permission from Panjit International Inc..
- Panjit International Inc. reserves the rights to make changes of the content herein the document anytime without notification. Please refer to our website for the latest document.
- Panjit International Inc. disclaims any and all liability arising out of the application or use of any product including damages incidentally and consequentially occurred.
- Panjit International Inc. does not assume any and all implied warranties, including warranties of fitness for particular purpose, non-infringement and merchantability.
- Applications shown on the herein document are examples of standard use and operation. Customers are
 responsible in comprehending the suitable use in particular applications. Panjit International Inc. makes no
 representation or warranty that such applications will be suitable for the specified use without further testing or
 modification.
- The products shown herein are not designed and authorized for equipments relating to human life and for any applications concerning life-saving or life-sustaining, such as medical instruments, aerospace machinery et cetera. Customers using or selling these products for use in such applications do so at their own risk and agree to fully indemnify Panjit International Inc. for any damages resulting from such improper use or sale.
- Since Panjit uses lot number as the tracking base, please provide the lot number for tracking when complaining.

June 18,2020 SS3060HE-AU-REV.14S Page 5