

#### Features

- Halogen Free Available Upon Request By Adding Suffix "-HF"
- Glass Passivated Chip Junction

**AI**.

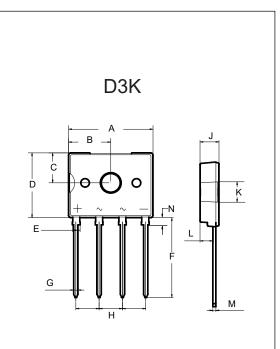
- High Surge Forward Current Capability
- Epoxy Meets UL 94 V-0 Flammability Rating
- Lead Free Finish/RoHS Compliant (Note 1)("P" Suffix Designates RoHS Compliant. See Ordering Information)

## Maximum Ratings @ 25°C (Unless Otherwise Specified)

E502650

		Value							
Parameter	Symbol	UD4K B05	UD4K B10	UD4K B20	UD4K B40	UD4K B60	UD4K B80	UD4K B100	Unit
Peak Repetitive Reverse Voltage	$V_{RRM}$								
Working Peak Reverse Voltage	$V_{RWM}$	50	100	200	400	600	800	1000	V
DC Blocking Voltage	$V_{R}$								
RMS Reverse Voltage	V <sub>RMS</sub>	35	70	140	280	420	560	700	V
Average Rectified Forward Current @ $T_c$ =140°C	I <sub>F(AV)</sub>				4				А
Non-Repetitive Peak Surge Current @ 8.3ms Half Sine Wave	1				130				А
Non-Repetitive Peak Surge Current @ 1ms Square Wave	I <sub>FSM</sub>	250						A	
I²t Rating for Fusing @1ms≤t≤8.3ms	l <sup>2</sup> t	70			A²s				
Dielectric strength @Terminals to Case, AC 1 Minute	$V_{dis}$				2				ΚV

# 4 Amp Bridge Rectifier 50 to 1000 Volts



DIMENSIONS

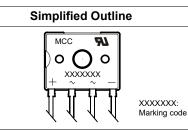
NOTE

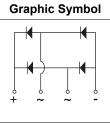
	DIM	INC	HES	M	М	
		MIN	MAX	MIN	MAX	
	Α	0.524	0.563	13.30	14.30	
	В	0.252	0.291	6.40	7.40	
	С	0.177	0.217	4.50	5.50	
	D	0.406	0.445	10.30	11.30	
	E	0.041	0.057	1.05	1.45	
	F	0.516	0.531	13.10	13.50	
	G	0.024	0.033	0.60	0.85	
	Н	0.146	0.154	3.70	3.90	
	J	0.102	0.142	2.60	3.60	
	K	0.122	0.134	3.10	3.40	
	L	0.079	0.087	2.00	2.20	
nbol	М	0.016	0.024	0.40	0.60	
	Ν	0.035	0.059	0.90	1.50	

#### Marking code

Part Number	Marking code
UD4KB05	UD4KB05
UD4KB10	UD4KB10
UD4KB20	UD4KB20
UD4KB40	UD4KB40
UD4KB60	UD4KB60
UD4KB80	UD4KB80
UD4KB100	UD4KB100

#### **Internal Structure**





Note: 1. High Temperature Solder Exemption Applied, see EU Directive Annex 7a.



## **Thermal characteristics**

Symbol	Parameter	Conditions	Min	Тур	Max	Unit
TJ	Operating Junction Temperature Range		-55		150	°C
T <sub>stg</sub>	Storage Temperature Range		-55		150	°C
Rth <sub>(J-C)</sub>	Thermal Resistance from Junction to Case	Note 1		1.5		°C/W
Rth <sub>(J-A)</sub>	Thermal Resistance from Junction to Ambient	Without Heatsink		55		°C/W

Note:

1.Device mounted on 75mm x 45mm x 5.5mm Aluminum Plate Heatsink.

#### **Mechanical Data**

Recommended Mounting Torque: 0.5 N•m

# Electrical Characteristics @ 25°C Unless Otherwise Specified

Parameter	Symbol	Test Conditions	Min	Тур	Max	Unit
Forward Voltage	V <sub>F</sub>	I <sub>F</sub> =2A;T <sub>J</sub> =25°C			1.0	V
Reverse Current	I <sub>R</sub>	at Rated V <sub>R</sub> ;T <sub>J</sub> =25°C at Rated V <sub>R</sub> ;T <sub>J</sub> =125°C			5 100	uA
Junction Capacitance	CJ	V <sub>R</sub> =4V;f=1MHz;T <sub>J</sub> =25°C		40		pF





# **Curve Characteristics**



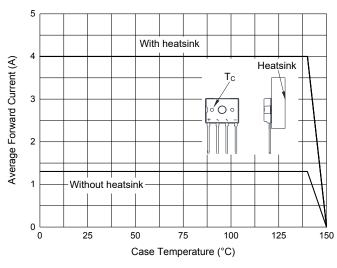


Fig. 3 - Typical Forward Characteristics

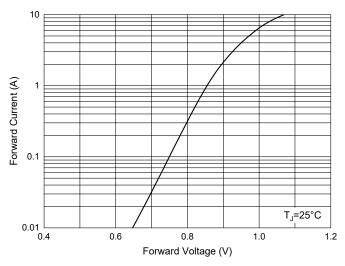
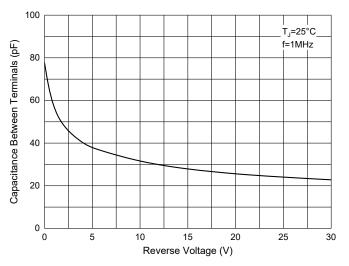


Fig. 5 - Typical Capacitance Characteristics



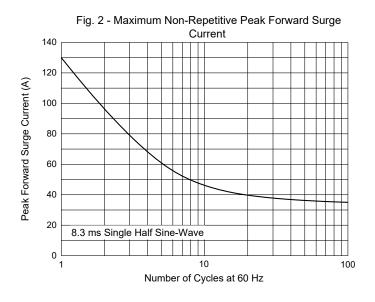
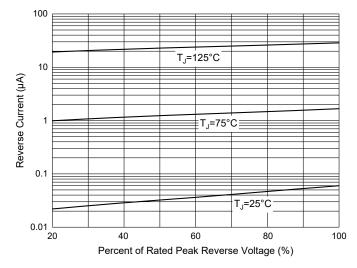


Fig. 4 - Typical Reverse Leakage Characteristics





#### **Ordering Information**

Device	Packing
Part Number-BP	Bulk:25pcs/Tube,1500pcs/Box,6Kpcs/Carton

Note : Adding "-HF" Suffix For Halogen Free, eg. Part Number-BP-HF

#### \*\*\*IMPORTANT NOTICE\*\*\*

*Micro Commercial Components Corp*. reserves the right to make changes without further notice to any product herein to make corrections, modifications, enhancements, improvements, or other changes. *Micro Commercial Components Corp*. does not assume any liability arising out of the application or use of any product described herein; neither does it convey any license under its patent rights, nor the rights of others. The user of products in such applications shall assume all risks of such use and will agree to hold *Micro Commercial Components Corp*. and all the companies whose products are represented on our website, harmless against all damages. *Micro Commercial Components Corp*. products are sold subject to the general terms and conditions of commercial sale, as published at

https://www.mccsemi.com/Home/TermsAndConditions.

#### \*\*\*LIFE SUPPORT\*\*\*

MCC's products are not authorized for use as critical components in life support devices or systems without the express written approval of Micro Commercial Components Corporation.

#### \*\*\*CUSTOMER AWARENESS\*\*\*

Counterfeiting of semiconductor parts is a growing problem in the industry. Micro Commercial Components (MCC) is taking strong measures to protect ourselves and our customers from the proliferation of counterfeit parts. MCC strongly encourages customers to purchase MCC parts either directly from MCC or from Authorized MCC Distributors who are listed by country on our web page cited below. Products customers buy either from MCC directly or from Authorized MCC Distributors are genuine parts, have full traceability, meet MCC's quality standards for handling and storage. **MCC will not provide any warranty coverage or other assistance for parts bought from Unauthorized Sources**. MCC is committed to combat this global problem and encourage our customers to do their part in stopping this practice by buying direct or from authorized distributors.