Industrial Automation Solutions Sensors and Field Transmitters

TI's sensor solutions speed the design cycle with the right devices, software, tools and support.




Monitoring and maintaining process variables at the appropriate levels is extremely critical in industrial automation and process control. A sensor in the industrial environment is either continuously or periodically measuring vital parameters such as temperature, pressure, flow, etc. The primary challenge of sensing in industrial environments is conditioning low signal levels in the presence of high noise and high surge voltage.

This warrants for extremely low noise, low drift, precision programmable gain amplifiers and instrumentation amplifiers with an appropriate common-mode voltage. The rate of change of the measured signal is usually not very rapid and hence high-resolution precision deltasigma converters are widely used in industrial sensors. Low power consumption is another key requirement for industrial sensors as many of them are powered off the traditional 4–20 mA loop. Digital connectivity features such as PROFIBUS, IO-Link, and wireless connectivity are increasing in popularity as they provide continuous monitoring, fault diagnostics and reduce start up times, greatly improving productivity and efficiency of the automation loop.



Texas Instruments (TI) has a broad portfolio of products catering to industrial sensing, ranging from best-in-class precision amplifiers and data converters to interface products, power products and high-performance microprocessors. TI's cutting-edge semiconductor manufacturing processes provide industrial designers with products that meet the highest standards and that are optimized for industrial environments and extended product life cycles.



What's inside:

Field Transmitter: Temperature Sensor

Field Transmitter: Pressure Sensor

Flowmeters:

- Electromagnetic
- Coriolis

Electronic Weigh Scale

www.ti.com/automation



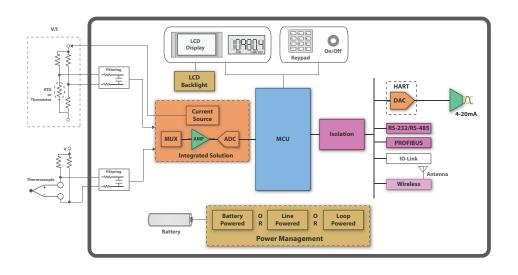
Field Transmitter: Temperature Sensor

Features and Benefits

- · Highly integrated solution
 - Dual matched-current DACs
 - Low-drift internal reference
 - Low-noise PGA, temperature sensor, burnout detection
- 24 bits, no missing codes, single-cycle settling, up to 2 kSPS
- 50-/60-Hz rejection

Temperature sensors are used to measure temperature and have a wide range of uses in industrial and commercial applications. Temperature measurements are commonly made by using a resistance temperature detector (RTD), thermistor or thermocouple.

RTDs have wire winding or thin-film serpentine elements that exhibit changes in resistance with changes in temperature. Thermistors, typically made of ceramic or polymer material, also exhibit significant changes in resistance with changes in temperature. Thermocouples consist of two dissimilar metal wires welded together to form two junctions. Temperature differences between the junctions cause a thermoelectric potential (i.e., a voltage) between the two wires. Holding the reference junction at a known temperature and measuring this voltage permits the temperature of the sensing junction to be deduced. A constant and linear excitation source is a critical aspect of RTD/thermistor sensing, while cold junction compensation is the key to a good temperature measurement with thermocouples. With its high integration, excellent resolution and accuracy, the **ADS1248** offers a single-chip solution to all of these types of temperature measurements. The **ADS1118** is a lower-cost solution which has the basic core needed for any temperature measurement and an extremely accurate on-chip temperature sensor that is perfect for accurate cold junction compensation.



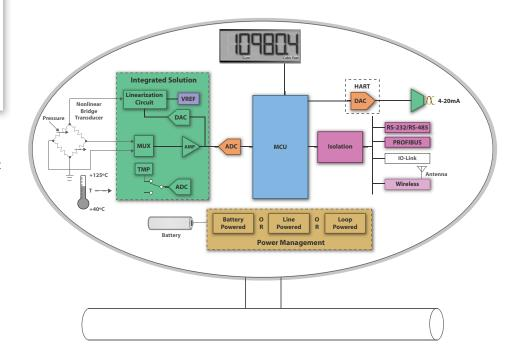
Field Transmitter: Pressure Sensor

Features and Benefits

- Bridge excitation and sensor signal conditioning
- Sensor error compensation: span, offset and temperature drifts
- · Sensor linearization circuitry
- Digital calibration via one- or two-wire serial interface
- · Low, time-stable total adjusted error

Pressure sensors convert a physical value – weight, tire pressure, level, force or flow – into a differential signal in the range of millivolts per volt and use metal thick-film, ceramic thin-film, or piezoresistive technologies, to name a few. The majority of designers use the cost-effective piezosensors that can sense 25 mbar to 25 bar. However, these sensors are very nonlinear and temperature-dependent and have a large offset and large offset drift. They also require attention to electronic calibration and compensation. TI's **PGA309** sensor conditioner is an ideal choice in combination with low-cost piezoresistive or ceramic thin-film pressure sensors. It is a

complete signal conditioner for bridge sensors with versatile features that enable linearization, temperature compensation and digital calibration.



Flowmeters: Electromagnetic/Coriolis

Features and Benefits

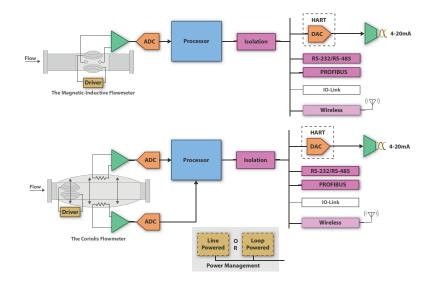
- Multiple channels and simultaneous sampling for measuring multiple process variables at the same time
- Excellent AC and DC performance
- Selectable operating modes: High speed, high resolution, low power

The **electromagnetic flowmeter** consists of a nonferromagnetic tube wrapped with a magnetic coil. Electrodes in the tube's inner isolated surface are in contact with a conductive liquid that flows through the tube. The coils around the pipe generate a magnetic field within the tube. The magnetic field inducts a voltage in the liquid that is proportional to the speed of the liquid in the tube. This voltage is measured via the electrodes. Because the measured voltage is very low, precise low-noise signal conditioning is required.

Coriolis flowmeter is a popular flowmeter that directly measures mass flow rate. Applying a strong magnetic field to a pipe through which fluid is flowing makes the pipe oscillate at a particular resonant frequency. When the fluid starts flowing through the pipe, it is subject to Coriolis force. The oscillatory motion of the pipe superimposes on the linear motion of the fluid, exerting twisting forces on the pipe. This twisting is due to Coriolis acceleration acting in opposite directions on either side of the pipe and to the fluid's resistance to the vertical motion. Sensor electrodes placed on both the inlet and outlet sides pick up the phase difference caused by this motion. This phase shift due to the twisting forces is a direct measurement of mass flow rate.

Low-noise instrumentation amplifiers followed by precision ADCs is typical of the signal-chain path. Precision DACs or PWM drivers are used to excite the field coils. Multiple-channel ADCs with simultaneous sampling architectures make it possible to take multiple measurements such as temperature, phase, density, etc. at the same time.

TI's **ADS1274**, which is a 24-bit, 4-channel, simultaneous-sampling delta-sigma converter with up to 144 kSPS, is the perfect front end for flowmeters requiring multiple measurements (Coriolis). The **ADS1259** is a high-linearity, lowdrift, 24-bit, delta-sigma converter commonly used in electromagnetic flowmeters.



Electronic Weigh Scale

Features and Benefits

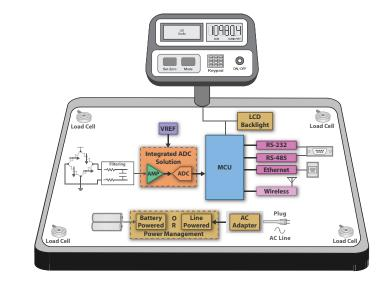
- Complete front-end solution for weigh scales
- · Very low-noise PGA
- Only 17-nV input-referred noise with gain of 128
- 23.5 effective bits with gain of 1
- Excellent 50-/60-Hz rejection: 100 dB (min)

Electronic weigh scales, which are found in many industrial applications, use a load cell as the primary transducer. Load-cell designs can be distinguished according to the type of output signal they generate – pneumatic, hydraulic or electric. Strain-gauge load cells convert the load acting on them into electrical signals in the range of millivolts per volt. A major challenge in designing weigh scales is that they must sample multiple load cells while producing extremely low input referred noise.

Another important factor is the analog circuitry's long-term stability with regard to offset drift and gain. Here the accuracy of the amplified input signal, either single-ended or differential, must be guaranteed over years of operation. Hence the signal chain has to handle the small signals accurately in the presence of noise in addition to conditioning for offset, drift, temperature dependency and other factors.

TI's **ADS1232** is designed as a highly integrated delta-sigma ADC for low-level, high-precision measurements, especially for weigh-scale

applications. The device consists of a low-drift, low-noise instrumentation amplifier (selectable gain) and a high-order, chopper-stabilized modulator followed by a digital filter in a monolithic device. This is a single-chip solution that can be directly interfaced as a front end to a load-cell bridge output.



Industrial Automation Solutions Sensors and Field Transmitters portfolio at a glance

Power Management

Industrial field transmitters could be powered in one of three ways: loop, line or battery.

Texas Instruments (TI) offers a complete line of high-performance power management products designed for industrial applications. The devices shown are well-suited for powering sensors that may require low noise and high efficiency in both line- and loop-powered (4–20 mA) topologies. Many TI DC/DC converters feature current-mode control with fast dynamic response and a pulse skipping eco-mode with **low quiescent current** which **saves energy at light loads**. Battery-powered transmitters can be designed using TI's low-power Buck and Buck-Boost converters.

Processor and Connectivity

The MSP430[™] MCU, with its integrated analog peripherals, is the perfect platform for designers looking to implement calibration routines, compensation algorithms, etc. The computing power and rich peripherals set accented by **ultralow power** consumption, makes the **MSP430 MCU** the universal choice for sensor design.

For flowmeter applications which require more signal processing than offered by a standard MCU, the **C5000™** platform of DSPs is the optimal solution. The C5000 DSP has an FFT accelerator core that enables computing FFTs in a matter of seconds while drawing very little current. The ultra-low-power architecture of the C5000 DSP

offers superior signal-processing power while still being able to be powered off the 4–20-mA loop.

Traditional analog (**4–20 mA**) interface remains the popular choice for industrial control and sensor applications. The other popular protocols include **HART, PROFIBUS** and **IO-Link**. TI's IO-Link interface products have integrated regulators and diagnostic outputs. In addition, wireless options based on **IEEE 802.15.4** protocols are becoming more prevalent. TI is committed to provide solutions for both traditional and emerging industrial interfaces.

Function	Features	Part Number	EVM/Demo
High-Precision Instrumentation Amplifier	Micropower (50 μ A), zero drift, low offset voltage (25 μ V max), low offset drift 0.1 μ V/°C), rail-to-rail output instrumentation amplifier	INA333	
Complete Pressure/ Bridge Sensor Conditioner	Amplification, bridge excitation, digital calibration (for span, offset and temperature drift), linearization, temperature compensation	PGA309	PGA309EVM-USB
Single-Chip Temperature - Measurement Front End	High integration, low-noise PGA, 24-bit ADC, internal reference, dual-current DACs, temperature sensor, burnout detection	ADS1248	ADS1248EVM/ ADS1248EVM-PDK
Integrated Single-Chip Temperature Measurement Front End	High accuracy on-chip temp sensor for CJC. World's smallest 16-bit ADC as of 2011Q3. Integrated PGA for better utilization of dynamic range. Low power.	ADS1118	ADS1118EVM
Weigh-Scale Front End	High integration, 24-bit precision ADC, on-board PGA, temperature sensor	ADS1232	ADS1232EVM
Flowmeter Signal Acquisition	Quad-channel simultaneous sampling, 144 kSPS, 24-bit ADC	ADS1274	ADS1274EVM/ ADS1274EVM-PDK
DAC	12-bit, single-channel, 80 $\mu\text{A},$ 1.8-V to 5.5-V DAC in SC-70 package, can be used to drive HART signal	DAC7311	DAC7311EVM
Ultra-Low Power MCU	Ultra-low power, industrial feature set, 5V tol. I/O, high-resolution timer, stand-by in LPM3: 1.1 μ A	MSP430F51x2	MSP-TS430RSB40
Ultra-Low Power MCU	Ultra-low power, universal memory, ADC10, active mode: 107 µA/MHz at 8 MHz	MSP430FR5739	MSP-EXP430FR5739
IO-Link MCU	Ultra-low power, 32-KB Flash, 1-KB RAM, IO-Link stack V1.1 (TMG)	MSP430F2274	MSP-FET430U38
Low-Power DSP	Industry's lowest-powered DSP, energy-efficient FFT hardware accelerator, standby mode <0.15 mW, active mode < 0.15 mW/MHz, dynamic voltage a frequency scaling	TMS320C5515	TMDXEVM5515
4–20-mA Transmitter	Low I_q , $V_{regulator}$, V_{ref} for sensor excitation, low span and non-linearity error	XTR115	XTR115EVM
PROFIBUS	4-KV peak-isolated PROFIBUS transceiver with low bus capacitance and bus-pin ESD protection	IS01176	IS01176EVM
IO-Link PHY	10-Link device node PHY with overcurrent/overvoltage/overtemperature protection, small footprint 4 mm \times 4 mm QFN-20 package, internal voltage regulator	SN65HVD101	
RS-485	4-KV peak-isolated, 5-V, full-duplex RS-485 transceiver	IS03080	IS0485EVM
Wireless Transceiver	2.4-GHz 802.15.4/ZigBee [®] RF transceiver, excellent link budget (103 dBm), 400-m line of sight, extended temperature (–40 to +125°C)	CC2520	CC2520DK
Linear Regulator	-3-V to -36-V input, -200-mA, ultra-low noise, high PSRR, low-dropout linear regulator	TPS7A3001	TPS7A30-49EVM-567
Linear Regulator	100-V input, 50-mA, single-output low-dropout linear regulator	TPS7A4001	TPS7A4001EVM-709
Isolated Regulator	0.95-V to 6-V Input, 2-W isolated DC/DC converter with integrated FETs	TPS55010	TPS55010EVM-009
Isolated Regulator	5-/12-/24-V input, 1-W isolated regulated DC/DC converter modules	DCR01	
DC/DC Converter	4.5- to 60-V input, 50-mA synchronous buck converter	TPS54062	TPS54062EVM-695
DC/DC Converter	3.5- to 60-V input, 1.5-A DC/DC converter with light load efficiency and low $\rm I_q$	TPS54160	TPS54160EVM-230

Important Notice: The products and services of Texas Instruments Incorporated and its subsidiaries described herein are sold subject to TI's standard terms and conditions of sale. Customers are advised to obtain the most current and complete information about TI products and services before placing orders. TI assumes no liability for applications assistance, customer's applications or product designs, software performance, or infringement of patents. The publication of information regarding any other company's products or services does not constitute TI's approval, warranty or endorsement thereof.

The platform bar, C5000 and MSP430 are trademarks of Texas Instruments. ZigBee is a registered trademark of the ZigBee Alliance. All other trademarks are the property of their respective owners. © 2011 Texas Instruments Incorporated

