



SPDT Latching Electro-Mechanical Relay Switch From DC to 26.5 GHz, 20 Watts with Self Cut Off, Diodes, SMA

The FMSW6098 is an SPDT Electromechanical Relay Switch that operates over a wide frequency band from DC to 26.5 GHz and has a rating of 20 Watts input power (CW). Rated for 1M life cycles for high reliability operation, this design uses a Latching Actuator with a break before make configuration, self cut off circuitry and suppression diodes. The switch exhibits exceptional electrical performance specified from 0.2 dB max for insertion loss and 80 dB min for isolation, and guaranteed over -25°C to +85°C. The assembly requires an operating voltage of +12Vdc and is certified as RoHS compliant. External connectors include solder terminals and SMA female connectors.

Electrical Specifications

Switch Type Actuator Type Switching Sequence Actuator Options Polarity SPDT, Reflective Latching Break Before Make Self Cut Off, Diodes Positive Common

Description	Min	Тур	Max	Units
Frequency Range	DC		26.5	GHz
Impedance		50		Ohms
Operating Voltage		12		Volts
ctuating Current @ 12 Volts		200		mA
VSWR			1.5:1	
Insertion Loss			0.5	dB
Isolation	50			dB
Input Power (CW)			20	Watts

Performance by Frequency

(at 26.5 GHz)

Description	F1	F2	F3	F4	F5	Units
Frequency Range	DC - 4	4 - 8	8 - 12	12 - 18	18 - 26.5	GHz
VSWR, Max	1.25:1	1.25:1	1.3:1	1.35:1	1.5:1	
Insertion Loss, Max	0.2	0.25	0.3	0.4	0.5	dB
Isolation, Min	80	75	70	60	50	dB

Mechanical Specifications

Size

Length Width/Diameter Height Weight Body Material and Plating

Package Type

Operating Life Switching Time 1.83 in [46.48 mm] 1.27 in [32.26 mm] 0.5 in [12.7 mm]

0.139 lbs [63.05 g]

Aluminum

Connectorized Module

1,000,000 Cycles 20 ms Max



Features:

- Single Pole Double Throw Relay Switch
- DC to 26.5 GHz Frequency Range
- 1M Cycle Operating Life Min
- Latching Actuator
- Self Cut Off, Suppression Diodes
- Insertion Loss 0.5 dB max
- · Isolation 50 dB min
- 20 Watts Avg Power Max
- Switching Sequence Break Before Make

Applications:

- Test & Measurement
- Communications System
- Instrumentation

Fairview Microwave 1130 Junction Dr. #100 Allen, TX 75013

Tel: 1-800-715-4396 / (972) 649-6678

Fax: (972) 649-6689 www.fairviewmicrowave.com sales@fairviewmicrowave.com





Connectors

RF Connector Type

RF Connector Contact Material & Plating Beryllium Copper, Gold RF Connector Body Material & Plating

Control Connector

SMA Female

Passivated Stainless Steel

Solder Pin

Environmental Specifications Temperature

Operating Range **ESD Sensitivity**

-25 to +85 deg C

ESD Sensitive Material. Transport material in Approved ESD bags. Handle in


approved ESD Workstation.



Environmental Specification Notes: Designed to Meet MIL-DTL-3928

Compliance Certifications (visit www.FairviewMicrowave.com for current document)

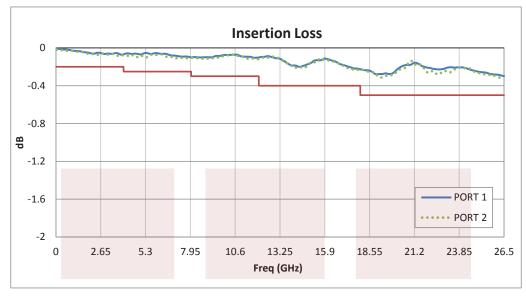
RoHS Compliant

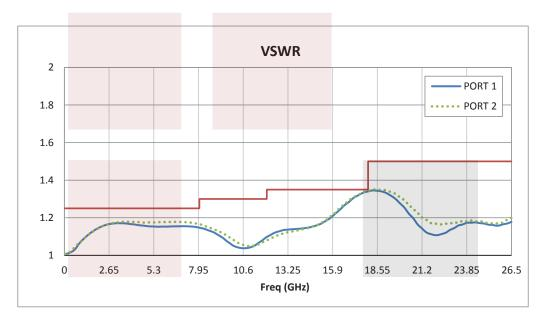






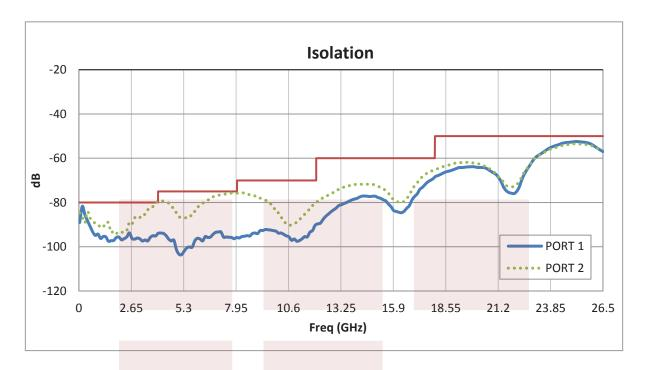
Typical Performance Data











SPDT Latching Electro-Mechanical Relay Switch From DC to 26.5 GHz, 20 Watts with Self Cut Off, Diodes, SMA from Fairview Microwave is in-stock and available to ship same-day. All of our RF/microwave products are available off-the-shelf from our ISO 9001:2008 certified facilities in Allen, Texas. Fairview Microwave is RF on-demand.

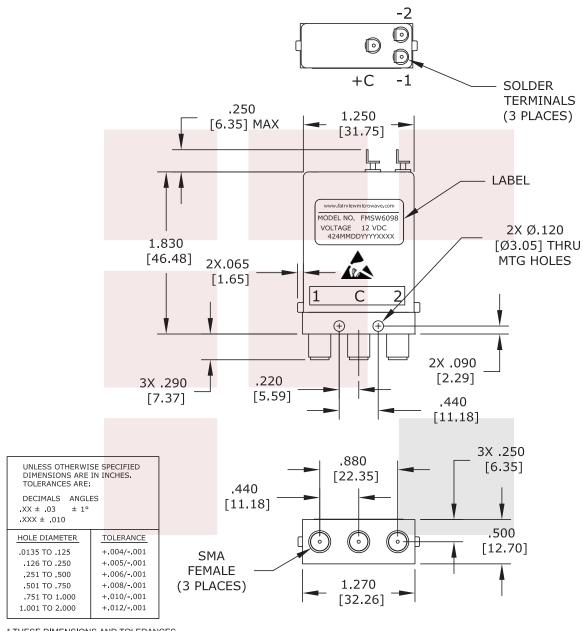
For additional information on this product, please click the following link: SPDT Latching Electro-Mechanical Relay Switch From DC to 26.5 GHz, 20 Watts with Self Cut Off, Diodes, SMA FMSW6098

URL: http://www.fairviewmicrowave.com/spdt-latching-electro-mechanical-relay-switch-self-cut-off-fmsw6098-p.aspx

The information contained in this document is accurate to the best of our knowledge and representative of the part described herein. It may be necessary to make modifications to the part and/or the documentation of the part, in order to implement improvements. Fairview Microwave reserves the right to make such changes as required. Unless otherwise stated, all specifications are nominal. Fairview Microwave does not make any representation or warranty regarding the suitability of the part described herein for any particular purpose, and Fairview Microwave does not assume any liability arising out of the use of any part or documentation.





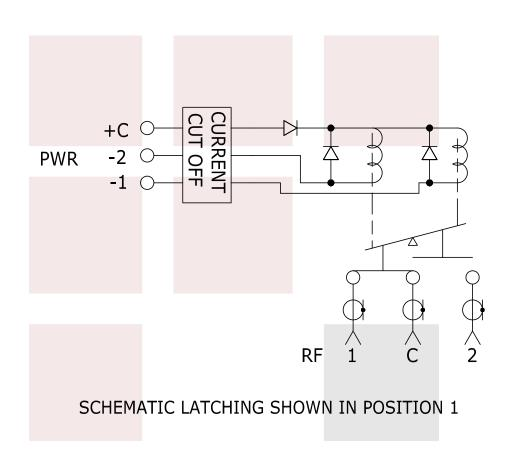


^{*} THESE DIMENSIONS AND TOLERANCES SUPERSEDE NOTE #1 ON TITLE BLOCK.

FAIRVIEW MICROWAVE INC. ALLEN, TX 75013 WWW.FAIRVIEWMICROWAVE.COM	NOTES: 1. UNLESS OTHERWISE SPECIFIED ALL DIMENSIONS ARE NOMINAL. 2. ALL SPECIFICATIONS ARE SUBJECT TO CHANGE WITHOUT NOTICE AT ANY TIME. 3. DIMENSIONS ARE IN INCHES [mm].					
SPDT Latching Electro-Mechanical Relay Switch From DC to 26.5 GHz, 20 Watts with Self Cut Off, Diodes, SMA	DWG NO FMSW6098			CAGE CODE 3FKR5		
	CAD FILE 030915	SHEET	SCALE	N/A	SIZE A	200







FAIRVIEW MICROWAVE INC. ALLEN, TX 75013 WWW.FAIRVIEWMICROWAVE.COM	NOTES: 1. UNLESS OTHERWISE SPECIFIED ALL DIMENSIONS ARE NOMINAL. 2. ALL SPECIFICATIONS ARE SUBJECT TO CHANGE WITHOUT NOTICE AT ANY TIME. 3. DIMENSIONS ARE IN INCHES [mm].					
ππιε SPDT Latching Electro-Mechanical Relay Switch From	DWG NO FMSW6098			CAGE CODE 3FKR5		
DC to 26.5 GHz, 20 Watts with Self Cut Off, Diodes, SMA	CAD FILE 030915	SHEET	SCALE	N/A	SIZE A	200