


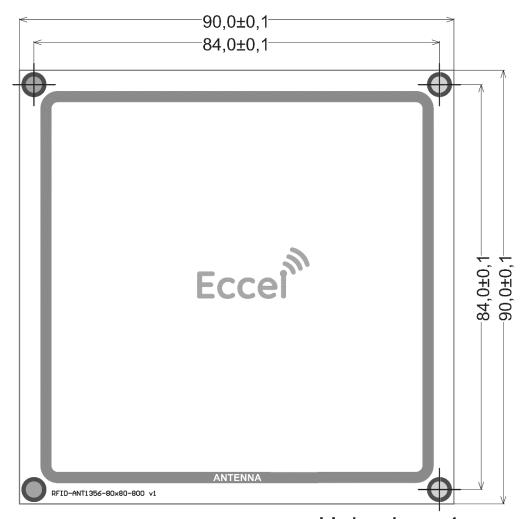
RFID-ANT1356-80x80-800 v1 Datasheet v1.0 7/25/2018





Standard specifications:

Operating Temperature Range	-40°C to + 85°C
Storage Temperature Range	-40°C to + 85°C
Operating frequency [MHz]	13.56
Dimensions W x D x H [mm]	80 x 80 x 1.8
Cable length XXX [mm]	800



Hole size x4 Ø 3.4 mm Outer diameter Ø 5.0 mm

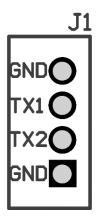


Performance

Test conditions: Tested with ECCEL Technology RFID B1-1, Vcc = 3.3 V, T_{amb}= 25°C.

Read range with all types of tags is up to **110 mm**. It depends on the tag size and tag manufacturer. The tests were performed using MIFARE Classic® ISO cards, MIFARE Ultralight® ISO cards and NTAG2xx® ISO cards.

Pinout



TX1 – Antenna TX1 TX2 – Antenna TX2 GND – Ground

PCB antenna products can be customized as per application requirements. Parameters such as the dimensions or shape of the coil or its inductance can be altered. Antennas are provided with 2-conductor shielded cable, in lengths of 300 mm or 800mm, and terminated with a 4-pin connector JST PHR-4(RS Stock No. 820-1478). We also ship a suitable 4-way socket JST B4B-PH-K-S(LF)(SN) (RS Stock No. 820-1434) with each of our antennas to give users an "out of the box" complete bill of materials.



MIFARE, MIFARE Ultralight, MIFARE Classic are trademarks of NXP B.V.

No responsibility is taken for the method of integration or final use of the antenna

More information about the antenna and other products can be found at the Internet site:

http://www.eccel.co.uk

or alternatively contact ECCEL Technology (IB Technology) by e-mail at:

sales@eccel.co.uk

 $\textbf{ECCEL TECHNOLOGY LTD (T/A IB Technology)}, \ \ \textbf{198 Station Road, Glenfield}, \ \text{Leicestershire}, \ \text{LE3 8GT}, \ \text{UK}$

TELEPHONE N.: +44 (0)1296 821358, EMAIL: sales@eccel.co.uk, www.eccel.co.uk, VAT No: GB 928 2439 07, Registered in England: 5614911

Directors: D J Turner, GA Spinks, C R Stevens