1-1414147-0 V ACTIVE

Power Relay F

TE Internal #: 1-1414147-0

General Purpose Power Relay, DC, Monostable, 1 Form A (NO), 70 A Contact Rating, 12 VDC Coil Voltage, 12 VDC Contact Voltage,

Power Relay F

View on TE.com >



Relays & Contactors > Electromechanical Relays



Relay & Contactor Type: General Purpose Power Relay

Current Type: DC

Coil Magnetic System: Monostable

Contact Arrangement: 1 Form A (NO)

Contact Current Rating: 70 A

Features

Product Type Features

Relay & Contactor Type	General Purpose Power Relay
Configuration Features	
Coil Special Features	Rp 680Ω
Contact Arrangement	1 Form A (NO)
Electrical Characteristics	
Contact Switching Load (Min)	1000mA @ 5VDC
Contact Limiting Short-Time Current	300 A
Contact Limiting Making Current	240 A
Coil Resistance	90 Ω
Contact Limiting Continuous Current	70 A
Contact Limiting Breaking Current	70 A
Insulation Initial Dielectric Between Open Contacts	500 Vrms
Contact Current Rating	70 A
Coil Voltage Rating	12 VDC
Contact Voltage Rating	12 VDC
Coil Power Rating DC	1.6 W
Insulation Initial Dielectric Between Contacts & Coil	500 Vrms



Product Weight	38 g[1.3 oz]
Enclosure Type	Dust Protected
Contact Features	
Contact Material	Silver Alloy
Termination Features	
Main Termination & Connection Type	Quick Connect Terminals
Coil Termination & Connection Type	Quick Connect Terminals
Mechanical Attachment	
Product Mount Type	Socket Mount
Dimensions	
Product Width	25.9 mm[1.031 in]
Product Length	25.9 mm[1.031 in]
Product Height	24.9 mm[.98 in]
Usage Conditions	
Environmental Category of Protection	RTI
Environmental Ambient Temperature (Max)	125 °C[257 °F]
Operation/Application	
Current Type	DC
Coil Magnetic System	Monostable
Other	
Contact Current Class	>50 A
Coil Power Rating Class	1.5 W
Environmental Ambient Temperature Class	105 – 125 °C
Height Class (Mechanical)	25 – 30 mm
Length Class (Mechanical)	25 – 30 mm
Width Class (Mechanical)	25 – 30 mm

Product Compliance

For compliance documentation, visit the product page on TE.com>

EU RoHS Directive 2011/65/EU	Compliant
EU ELV Directive 2000/53/EC	Compliant
China RoHS 2 Directive MIIT Order No 32, 2016	No Restricted Materials Above Threshold

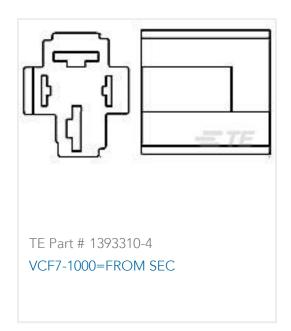


EU REACH Regulation (EC) No. 1907/2006	Current ECHA Candidate List: JAN 2025 (247) Candidate List Declared Against: JAN 2024 (240) Does not contain REACH SVHC
Halogen Content	Low Halogen - Br, Cl, F, I < 900 ppm per homogenous material. Also BFR/CFR/PVC Free
Solder Process Capability	Not applicable for solder process capability


Product Compliance Disclaimer


This information is provided based on reasonable inquiry of our suppliers and represents our current actual knowledge based on the information they provided. This information is subject to change. The part numbers that TE has identified as EU RoHS compliant have a maximum concentration of 0.1% by weight in homogenous materials for lead, hexavalent chromium, mercury, PBB, PBDE, DBP, BBP, DEHP, DIBP, and 0.01% for cadmium, or qualify for an exemption to these limits as defined in the Annexes of Directive 2011/65/EU (RoHS2). Finished electrical and electronic equipment products will be CE marked as required by Directive 2011/65/EU. Components may not be CE marked. Additionally, the part numbers that TE has identified as EU ELV compliant have a maximum concentration of 0.1% by weight in homogenous materials for lead, hexavalent chromium, and mercury, and 0.01% for cadmium, or qualify for an exemption to these limits as defined in the Annexes of Directive 2000/53/EC (ELV). Regarding the REACH Regulation, the information TE provides on SVHC in articles for this part number is based on the latest European Chemicals Agency (ECHA) 'Guidance on requirements for substances in articles' posted at this URL: https://echa.europa.eu/guidance-documents/guidance-on-reach

Compatible Parts



Also in the Series | Power Relay F









Customers Also Bought

04/13/2025 01:49AM | Page 3























Documents

CAD Files

3D PDF

3D

Customer View Model

ENG_CVM_CVM_1-1414147-0_A.2d_dxf.zip

English

Customer View Model

ENG_CVM_CVM_1-1414147-0_A.3d_igs.zip

English

Customer View Model

ENG_CVM_CVM_1-1414147-0_A.3d_stp.zip

English

By downloading the CAD file I accept and agree to the **Terms and Conditions** of use

Datasheets & Catalog Pages

Automotive Relay Application Notes

English

Power Relay F7, Maxi ISO, Plug-In

English

General Purpose Power Relay, DC, Monostable, 1 Form A (NO), 70 A Contact Rating, 12 VDC Coil Voltage, 12 VDC Contact Voltage, Power Relay F



Product Specifications

Definitions General Purpose Relays

English