# 1-1761185-3 ACTIVE

#### **AMPLIMITE**

TE Internal #: 1-1761185-3

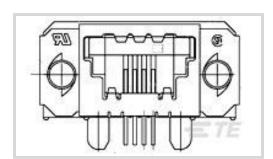
Receptacle, Cable-to-Board, 8 Position, 1.27 mm [.05 in] Centerline,

Printed Circuit Board, Signal, Board Mount, SDL Connectors

View on TE.com >



Connectors > Audio & Video Connectors > SDL Connectors



Connector & Housing Type: Receptacle

Connector System: Cable-to-Board

Number of Positions: 8

Centerline (Pitch): 1.27 mm [ .05 in ]

Connector & Contact Terminates To: Printed Circuit Board

# **Features**

## **Product Type Features**

Grounding Options	PCB and Panel Ground
Receptacle Configuration	Standard
Connector & Housing Type	Receptacle
Connector System	Cable-to-Board
Connector & Contact Terminates To	Printed Circuit Board
Configuration Features	
Number of Positions	8

# **Body Features**

Shield Plating Material	Tin over Copper
Shield Material	Brass

### **Contact Features**

Contact Mating Area Plating Material	Gold (Au)
Contact Base Material	Phosphor Bronze
	50 μin
Contact Current Rating (Max)	1.5 A

#### Mechanical Attachment

PCB Mount Retention Type	Mounting Hole
Polarization Code	A



PCB Mount Retention	With
Connector Mounting Type	Board Mount
Housing Features	
Housing Color	Black
Housing Material	Polyester GF
Mating Entry Location	Side
Centerline (Pitch)	1.27 mm[.05 in]
Usage Conditions	
Operating Temperature Range	-20 - 80 °C[-4 - 176 °F]
Operation/Application	
Circuit Application	Signal
Industry Standards	
UL Flammability Rating	UL 94V-0

# **Product Compliance**

For compliance documentation, visit the product page on TE.com>

EU RoHS Directive 2011/65/EU	Compliant
EU ELV Directive 2000/53/EC	Compliant
China RoHS 2 Directive MIIT Order No 32, 2016	No Restricted Materials Above Threshold
EU REACH Regulation (EC) No. 1907/2006	Current ECHA Candidate List: JAN 2025 (247) Candidate List Declared Against: JAN 2025 (247) Does not contain REACH SVHC
Halogen Content	Not Low Halogen - contains Br or Cl > 900 ppm.
Solder Process Capability	Wave solder capable to 265°C

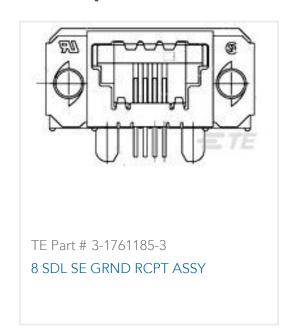
### Product Compliance Disclaimer

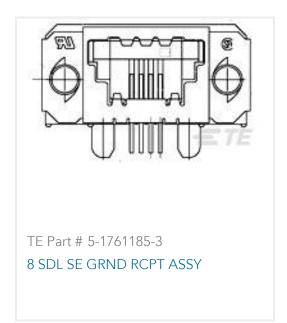
This information is provided based on reasonable inquiry of our suppliers and represents our current actual knowledge based on the information they provided. This information is subject to change. The part numbers that TE has identified as EU RoHS compliant have a maximum concentration of 0.1% by weight in homogenous materials for lead, hexavalent chromium, mercury, PBB, PBDE, DBP, BBP, DEHP, DIBP, and 0.01% for cadmium, or qualify for an exemption to these limits as defined in the Annexes of Directive 2011/65/EU (RoHS2). Finished electrical and electronic equipment products will be CE marked as required by Directive 2011/65/EU. Components may not be CE marked. Additionally, the part numbers that TE has identified as EU ELV compliant have a maximum concentration of 0.1% by weight in homogenous materials for lead, hexavalent chromium, and mercury, and 0.01% for cadmium, or qualify for an exemption to these limits as defined in the Annexes of Directive 2000/53/EC (ELV). Regarding the REACH Regulation, the information TE provides



on SVHC in articles for this part number is based on the latest European Chemicals Agency (ECHA) 'Guidance on requirements for substances in articles' posted at this URL: https://echa.europa.eu/guidance-documents/guidance-on-reach

# Compatible Parts






# Customers Also Bought















## **Documents**

**Product Drawings** 

8 SDL SE GRND RCPT ASSY

English

**CAD Files** 

3D PDF

3D

**Customer View Model** 

ENG\_CVM\_CVM\_1-1761185-3\_A.2d\_dxf.zip

English

**Customer View Model** 

ENG\_CVM\_CVM\_1-1761185-3\_A.3d\_igs.zip



English

**Customer View Model** 

ENG\_CVM\_CVM\_1-1761185-3\_A.3d\_stp.zip

English

By downloading the CAD file I accept and agree to the **Terms and Conditions** of use.

**Product Specifications** 

**Application Specification** 

English

**Instruction Sheets** 

Instruction Sheet (U.S.)

English