

#### FPC

TE Internal #: 1-2328724-5 .3 mm Centerline, Right Angle, Surface Mount, Front Flip-Lock Actuator, Gold Flash, 15 Position, FPC Connectors View on TE.com >



Connectors > PCB Connectors > Wire-to-Board Connectors > FFC, FPC & Ribbon Connectors > FPC Connectors



Centerline (Pitch): .3 mm

Mating Retention Type: Zero Insertion Force (ZIF)

PCB Mount Orientation: Right Angle

Contact Mating Location: Bottom

Termination Method to PCB: Surface Mount

# Features

#### Product Type Features

PCB Connector Type	PCB Mount Receptacle
Connector & Contact Terminates To	Printed Circuit Board
Connector Product Type	Connector Assembly
Connector System	Wire-to-Board
FPC Actuator Type	Front Flip-Lock
Configuration Features	
Compatible With Wire & Cable Type	FFC, FPC
Number of Rows	1
PCB Mount Orientation	Right Angle
Number of Positions	15
Electrical Characteristics	
Operating Voltage	30 VDC
Body Features	
Primary Product Color	Natural

# 1-2328724-5

.3 mm Centerline, Right Angle, Surface Mount, Front Flip-Lock Actuator, Gold Flash, 15 Position, FPC Connectors



Actuator Color	Black
Contact Features	
Contact Current Rating (Max)	.5 A
Contact Shape & Form	Standard Flat
Contact Layout	Inline
Contact Base Material	Copper Alloy
PCB Contact Termination Area Plating Material	Gold
Contact Type	Socket
Contact Mating Location	Bottom
Contact Mating Area Plating Material	Gold Flash
ermination Features	
Termination Method to PCB	Surface Mount
Mechanical Attachment	
Mating Alignment	With
Mating Retention Type	Zero Insertion Force (ZIF)
Housing Features	
Housing Material	LCP

#### .3 mm

.2 mm[.008 in]

1 mm[.039 in]

-40 - 85 °C[-40 - 185 °F]

#### Dimensions

Accepts	Flex	Cable	Thickness
---------	------	-------	-----------

Connector Height

# Usage Conditions

Operating Temperature Range

## Packaging Features

Packaging Method

Tape & Reel

# Product Compliance

For compliance documentation, visit the product page on TE.com>

EU RoHS Directive 2011/65/EU	Compliant
EU ELV Directive 2000/53/EC	Compliant
China RoHS 2 Directive MIIT Order No 32, 2016	No Restricted Materials Above Threshold
EU REACH Regulation (EC) No. 1907/2006	

# 1-2328724-5

.3 mm Centerline, Right Angle, Surface Mount, Front Flip-Lock Actuator, Gold Flash, 15 Position, FPC Connectors



Current ECHA Candidate List: JAN 2025 (247)Candidate List Declared Against: JUNE 2024 (241) Does not contain REACH SVHC

Low Halogen - Br, Cl, F, I < 900 ppm per homogenous material. Also BFR/CFR/PVC Free

Halogen Content


#### Solder Process Capability

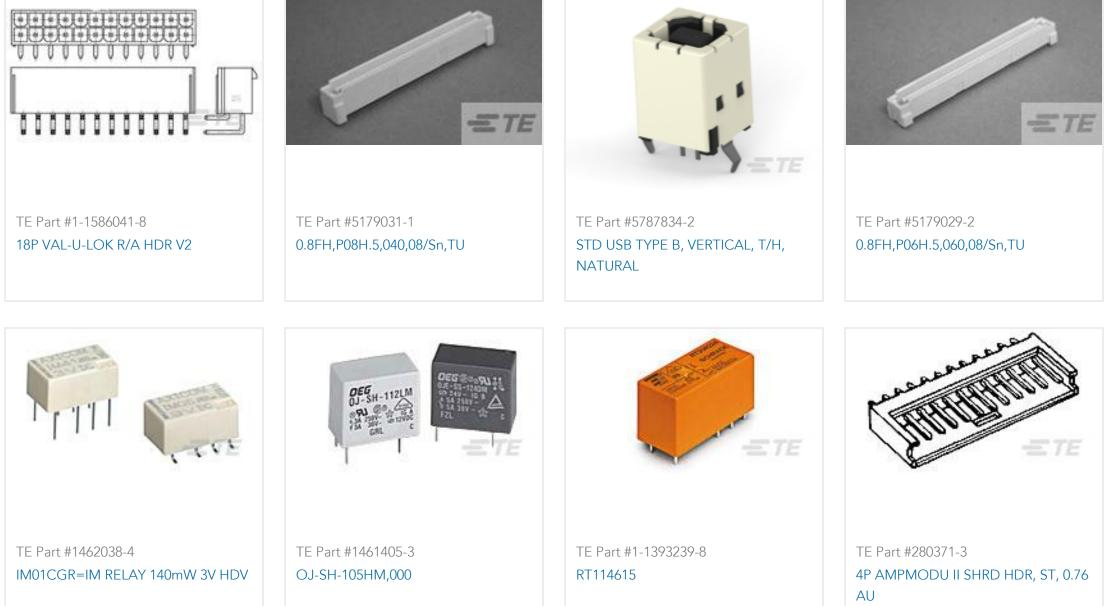
Not reviewed for solder process capability

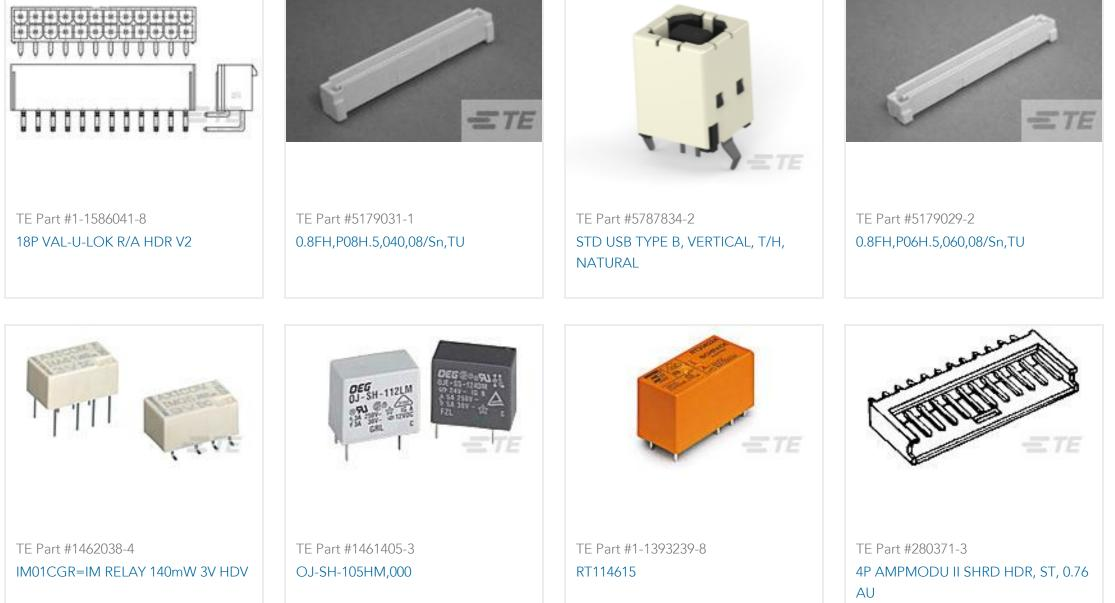
#### Product Compliance Disclaimer

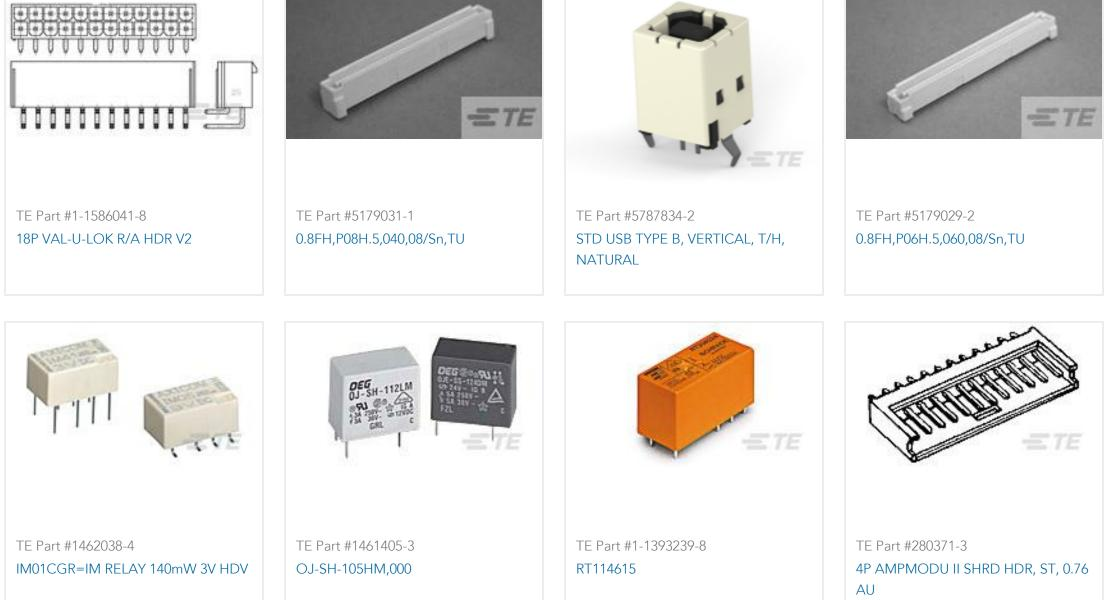
This information is provided based on reasonable inquiry of our suppliers and represents our current actual knowledge based on the information they provided. This information is subject to change. The part numbers that TE has identified as EU RoHS compliant have a maximum concentration of 0.1% by weight in homogenous materials for lead, hexavalent chromium, mercury, PBB, PBDE, DBP, BBP, DEHP, DIBP, and 0.01% for cadmium, or qualify for an exemption to these limits as defined in the Annexes of Directive 2011/65/EU (RoHS2). Finished electrical and electronic equipment products will be CE marked as required by Directive 2011/65/EU. Components may not be CE marked. Additionally, the part numbers that TE has identified as EU ELV compliant have a maximum concentration of 0.1% by weight in homogenous materials for lead, hexavalent chromium, and mercury, and 0.01% for cadmium, or qualify for an exemption to these limits as defined in the Annexes of Directive 2000/53/EC (ELV). Regarding the REACH Regulation, the information TE provides on SVHC in articles for this part number is based on the latest European Chemicals Agency (ECHA) 'Guidance on requirements for substances in articles' posted at this URL: https://echa.europa.eu/guidance-documents/guidance-onreach

# **Customers Also Bought**









# 1-2328724-5

.3 mm Centerline, Right Angle, Surface Mount, Front Flip-Lock Actuator, Gold Flash, 15 Position, FPC Connectors





# Documents

# Product Drawings 15PIN 0.3MMP FPC CONNECTOR, FRONT FLIP

English

#### **CAD** Files

3D PDF

3D

**Customer View Model** 

ENG\_CVM\_CVM\_1-2328724-5\_A.2d\_dxf.zip

English

Customer View Model

ENG\_CVM\_CVM\_1-2328724-5\_A.3d\_igs.zip

English

Customer View Model

## ENG\_CVM\_CVM\_1-2328724-5\_A.3d\_stp.zip

English

By downloading the CAD file I accept and agree to the **Terms and Conditions** of use.

Datasheets & Catalog Pages 1-1773959-7-FPC-Connectors-CN

English

**Product Specifications** 

Product Specification

English