

PIDG

TE Internal #: 130516

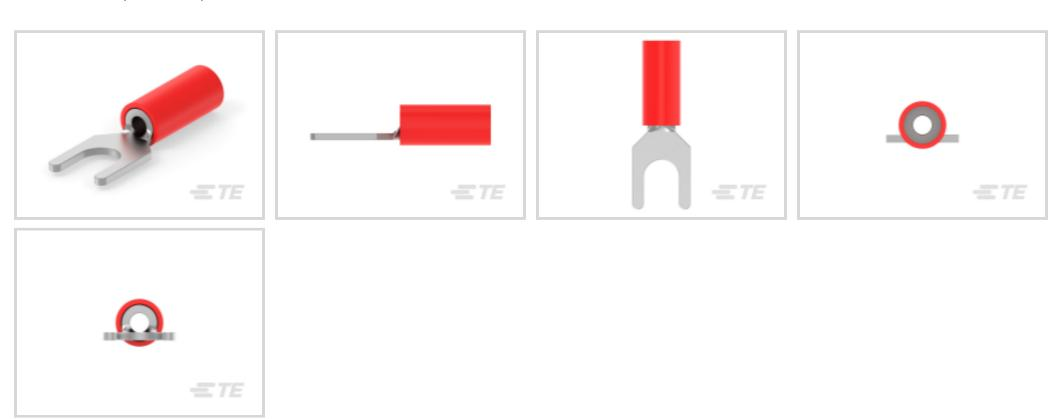
Spade Tongue Terminal, 22 – 16 AWG, #8 / M4 Stud, 4.3 mm [.169 in] Stud Diameter, Closed Barrel, Straight, Tin Plating, Partially

Insulated, PIDG

View on TE.com >



Terminals & Splices > Spade Terminals



Spade Terminal Type: Spade Tongue Terminal

Wire Size: **509 – 3260 CMA**

Stud Size: #8, M4

Features

Product Type Features

Troduct Type readures		
Stud Size	#8, M4	
Sealable	No	
Wire Insulation Support Retention Type	Insulation Support	
Electrical Characteristics		
Voltage Rating	300 V	
Body Features		
Insulation Sleeve Color	Red	
Stripe Color	Red	
Contact Features		
Spade Terminal Type	Spade Tongue Terminal	
Barrel Type	Closed	
Terminal Orientation	Straight	
Terminal Plating Material	Tin	
Mechanical Attachment		

With

Wire Insulation Support



Dimensions

Wire Size	509 – 3260 CMA
Stud Diameter	4.3 mm[.169 in]
Tongue Thickness	.79 mm[.031 in]
Product Length	20.8 mm[.819 in]
Compatible Insulation Diameter (Max)	3.18 mm[.125 in]
Compatible Insulation Diameter Range	1.98 – 3.18 mm[.078 – .125 in]

Usage Conditions

Insulation Option	Partially Insulated
	. a. c.aya.a.a.a

Operation/Application

Compatible With Wire Base Material	Copper
Compatible With Wire Plating Material	Tin

Industry Standards

Government Qualified Terminal	No
-------------------------------	----

Packaging Features

Packaging Quantity	1000
Packaging Method	Loose Piece

Product Compliance

For compliance documentation, visit the product page on TE.com>

EU RoHS Directive 2011/65/EU	Compliant
EU ELV Directive 2000/53/EC	Compliant
China RoHS 2 Directive MIIT Order No 32, 2016	No Restricted Materials Above Threshold
EU REACH Regulation (EC) No. 1907/2006	Current ECHA Candidate List: JAN 2025 (247) Candidate List Declared Against: JAN 2025 (247) Does not contain REACH SVHC
Halogen Content	Low Halogen - Br, Cl, F, I < 900 ppm per homogenous material. Also BFR/CFR/PVC Free
Solder Process Capability	Not applicable for solder process capability

Product Compliance Disclaimer

This information is provided based on reasonable inquiry of our suppliers and represents our current actual knowledge based on the information they provided. This information is subject to change. The part numbers that TE has identified as




EU RoHS compliant have a maximum concentration of 0.1% by weight in homogenous materials for lead, hexavalent chromium, mercury, PBB, PBDE, DBP, BBP, DEHP, DIBP, and 0.01% for cadmium, or qualify for an exemption to these limits as defined in the Annexes of Directive 2011/65/EU (RoHS2). Finished electrical and electronic equipment products will be CE marked as required by Directive 2011/65/EU. Components may not be CE marked. Additionally, the part numbers that TE has identified as EU ELV compliant have a maximum concentration of 0.1% by weight in homogenous materials for lead, hexavalent chromium, and mercury, and 0.01% for cadmium, or qualify for an exemption to these limits as defined in the Annexes of Directive 2000/53/EC (ELV). Regarding the REACH Regulation, the information TE provides on SVHC in articles for this part number is based on the latest European Chemicals Agency (ECHA) 'Guidance on requirements for substances in articles' posted at this URL: https://echa.europa.eu/guidance-documents/guidance-on-reach

Also in the Series | PIDG



Compression Connectors(17)



Crimp Wire Pins, Tabs & Ferrules(41)




Hand Crimping Tools(2)



Knife Disconnects(11)



Ring Terminals(588)



Spade Terminals(228)



Special Purpose Terminals(1)



Splices(41)

Customers Also Bought



TE Part #1SNG626151R0000 EP-SGL-PG11-LGR-B



TE Part #2-552008-1 KIT, COVER, 180, 50 POS

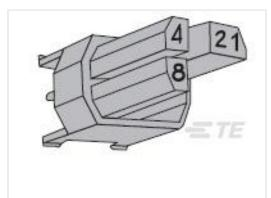


TE Part #53401-1 TERMINAL,PIDG PVF2 R 26-24 4





TE Part #1-1478904-0 SMA STR PLG DS RG405 GSS



TE Part #2-100525-0 Z-PACK M.CODING KEY



TE Part #201389-1 JACKSCREW-FEMALE -SPEC





TE Part #3-1617022-3 FW5A1201G04 = SUPERCEDES 3SBK1 TE Part #YCTJ-R06V001000000
TOOL REMOVAL

Documents

Product Drawings

PIDG SPADE

English

CAD Files

3D PDF

3D

Customer View Model

ENG_CVM_CVM_130516_H.2d_dxf.zip

English

Customer View Model

ENG_CVM_CVM_130516_H.3d_igs.zip

English

Customer View Model

ENG_CVM_CVM_130516_H.3d_stp.zip

English

By downloading the CAD file I accept and agree to the $\pmb{\mathsf{Terms}}$ and $\pmb{\mathsf{Conditions}}$ of use.

Instruction Sheets

Instruction Sheet (U.S.)

English