

SIAMEZE

TE Internal #: 1601140-1


Wire-to-Wire, 22 – 18 AWG Lead Wire, .32 – .82 mm² Lead Wire, Insulation Displacement (IDC), Unplated Plating, SIAMEZE, Magnet

Wire Terminals

View on TE.com >



Terminals & Splices > Magnet Wire Terminals



Magnet Wire Terminal Type: Wire-to-Wire

Compatible With Discrete Wire Type

Lead Wire Size: 22 – 18 AWG

Termination Method to Wire & Cable: Insulation Displacement (IDC)

Stock Thickness (Magnet Wire Side): .64 mm [.025 in]

Features

Product Type Features

Contact Features				
Magnet Wire Terminal Type	Wire-to-Wire			
Terminal Plating Material	Unplated			
Terminal Orientation	Straight			
Termination Features				

Solid, Stranded

6.35 mm[.25 in]

Insulation Displacement (IDC)

Termination Method to Wire & Cable

Dimensions	
Terminal Height	6.35 mm[.25 in]
Lead Wire Size	22 – 18 AWG
Stock Thickness (Magnet Wire Side)	.64 mm[.025 in]

Usage Conditions

Product Length

Insulation Option	Uninsulated	



Operation/Application

Compatible With Wire Base Material	Copper
Packaging Features	
Packaging Method	Reel

Product Compliance

For compliance documentation, visit the product page on TE.com>

EU RoHS Directive 2011/65/EU	Compliant
EU ELV Directive 2000/53/EC	Compliant
China RoHS 2 Directive MIIT Order No 32, 2016	No Restricted Materials Above Threshold
EU REACH Regulation (EC) No. 1907/2006	Current ECHA Candidate List: JAN 2025 (247) Candidate List Declared Against: JAN 2025 (247) Does not contain REACH SVHC
Halogen Content	Low Halogen - Br, Cl, F, I < 900 ppm per homogenous material. Also BFR/CFR/PVC Free
Solder Process Capability	Not applicable for solder process capability

Product Compliance Disclaimer

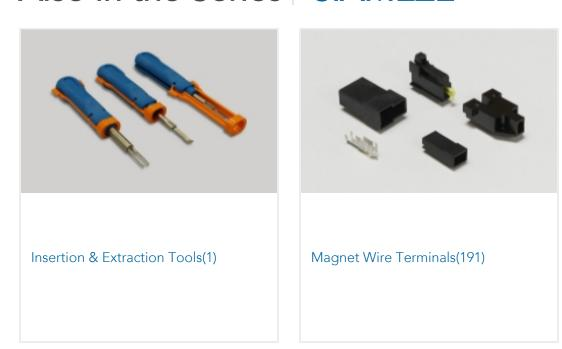
This information is provided based on reasonable inquiry of our suppliers and represents our current actual knowledge based on the information they provided. This information is subject to change. The part numbers that TE has identified as EU RoHS compliant have a maximum concentration of 0.1% by weight in homogenous materials for lead, hexavalent chromium, mercury, PBB, PBDE, DBP, BBP, DEHP, DIBP, and 0.01% for cadmium, or qualify for an exemption to these limits as defined in the Annexes of Directive 2011/65/EU (RoHS2). Finished electrical and electronic equipment products will be CE marked as required by Directive 2011/65/EU. Components may not be CE marked. Additionally, the part numbers that TE has identified as EU ELV compliant have a maximum concentration of 0.1% by weight in homogenous materials for lead, hexavalent chromium, and mercury, and 0.01% for cadmium, or qualify for an exemption to these limits as defined in the Annexes of Directive 2000/53/EC (ELV). Regarding the REACH Regulation, the information TE provides on SVHC in articles for this part number is based on the latest European Chemicals Agency (ECHA) 'Guidance on requirements for substances in articles' posted at this URL: https://echa.europa.eu/guidance-documents/guidance-on-reach

Compatible Parts

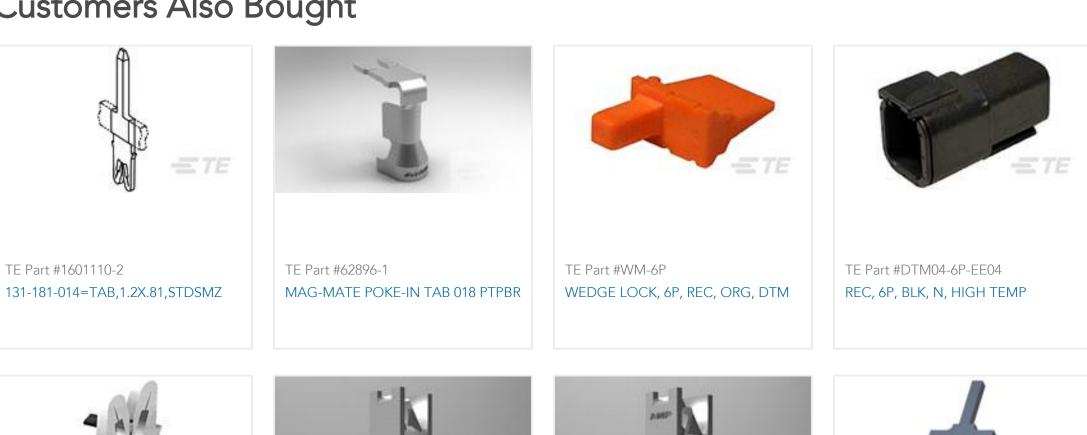




Also in the Series | SIAMEZE



Customers Also Bought















Documents

Product Drawings 153-001-000=LEADLOK2,SMZ

English

153-001-000=LEADLOK2,SMZ

English

CAD Files



Customer View Model

ENG_CVM_CVM_1601140-1_F.2d_dxf.zip

English

3D PDF

3D

Customer View Model

ENG_CVM_CVM_1601140-1_F.3d_igs.zip

English

Customer View Model

ENG_CVM_CVM_1601140-1_F.3d_stp.zip

English

By downloading the CAD file I accept and agree to the **Terms and Conditions** of use.

Datasheets & Catalog Pages

1654742_HOUSEHOLD_APPLIANCES_RAST5

English

Magnet Wire Terminals & Splices

English

1-1773702-7 _IDC_Magnet_Wire

English

Product Specifications

Application Specification

English