PIDG

TE Internal #: 2-31894-2

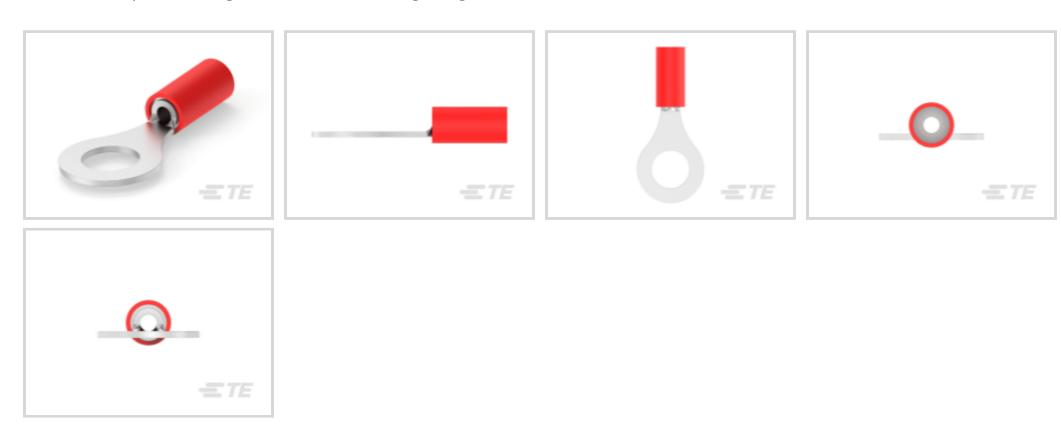
Closed Ring Tongue Terminal, 22 AWG, 1/4 / M6 Stud, 6.73 mm [. 265 in] Stud Diameter, Closed Barrel, Straight, Tin Plating, Partially

Insulated

View on TE.com >



Terminals & Splices > Ring Terminals > PIDG Ring Tongue Terminals



Ring Terminal Product Type: Closed Ring Tongue Terminal

Wire Size: **509 – 3260 CMA**

Stud Size: 1/4, M6

All PIDG Ring Tongue Terminals (410)

Features

Product Type Features	
Ring Terminal Product Type	Closed Ring Tongue Terminal
Stud Size	1/4, M6
Sealable	No
Wire Insulation Support Retention Type	Insulation Support
Configuration Features	
Number of Holes	1
Electrical Characteristics	
Voltage Rating	300 V
Body Features	
Product Weight	1.48 g
Contact Features	
Barrel Type	Closed
Terminal Orientation	Straight



Terminal Plating Material	Tin
Mechanical Attachment	
Wire Insulation Support	With
Dimensions	
Wire Size	509 – 3260 CMA
Stud Diameter	6.73 mm[.265 in]
Tongue Thickness	.79 mm[.031 in]
Product Length	27.38 mm[1.078 in]
Compatible Insulation Diameter (Max)	3.56 mm[.14 in]
Compatible Insulation Diameter Range	2.67 – 3.56 mm[.105 – .14 in]
Usage Conditions	
Insulation Option	Partially Insulated
	. d. c.ayea.acea
Operation/Application	
Operation/Application Compatible With Wire Base Material	Copper
Compatible With Wire Base Material	Copper
Compatible With Wire Base Material Compatible With Wire Plating Material	Copper
Compatible With Wire Base Material Compatible With Wire Plating Material Industry Standards	Copper Tin
Compatible With Wire Base Material Compatible With Wire Plating Material Industry Standards Government Qualified Terminal	Copper Tin

Product Compliance

For compliance documentation, visit the product page on TE.com>

EU RoHS Directive 2011/65/EU	Compliant
EU ELV Directive 2000/53/EC	Compliant
China RoHS 2 Directive MIIT Order No 32, 2016	No Restricted Materials Above Threshold
EU REACH Regulation (EC) No. 1907/2006	Current ECHA Candidate List: JAN 2025 (247) Candidate List Declared Against: JAN 2025 (247) Does not contain REACH SVHC
Halogen Content	Low Halogen - Br, Cl, F, I < 900 ppm per homogenous material. Also BFR/CFR/PVC Free



Solder Process Capability

Not applicable for solder process capability

Product Compliance Disclaimer

This information is provided based on reasonable inquiry of our suppliers and represents our current actual knowledge based on the information they provided. This information is subject to change. The part numbers that TE has identified as EU RoHS compliant have a maximum concentration of 0.1% by weight in homogenous materials for lead, hexavalent chromium, mercury, PBB, PBDE, DBP, BBP, DEHP, DIBP, and 0.01% for cadmium, or qualify for an exemption to these limits as defined in the Annexes of Directive 2011/65/EU (RoHS2). Finished electrical and electronic equipment products will be CE marked as required by Directive 2011/65/EU. Components may not be CE marked. Additionally, the part numbers that TE has identified as EU ELV compliant have a maximum concentration of 0.1% by weight in homogenous materials for lead, hexavalent chromium, and mercury, and 0.01% for cadmium, or qualify for an exemption to these limits as defined in the Annexes of Directive 2000/53/EC (ELV). Regarding the REACH Regulation, the information TE provides on SVHC in articles for this part number is based on the latest European Chemicals Agency (ECHA) 'Guidance on requirements for substances in articles' posted at this URL: https://echa.europa.eu/guidance-documents/guidance-on-reach

Compatible Parts







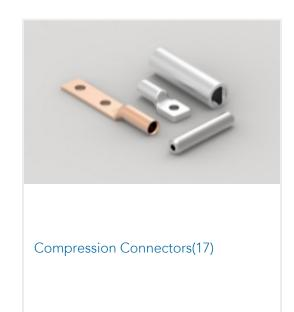
DIES PIDG 22-16 DIE SET





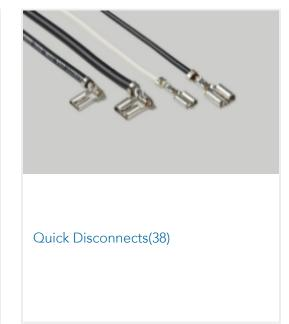


Also in the Series | PIDG



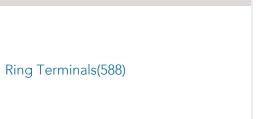















Spade Terminals(228)





Customers Also Bought



TE Part #1-1775317-0 HPI.,2.5MM PITCH,V/T,SMT TYPE,10 POS



TE Part #1986692-9 STR PLUG SPRING TYPE RH 9P, 3.50 mm








TE Part #8-1625999-4 HSC100 75R 5%



TE Part #63971-1 250 FASTON TAB TPBR







TE Part #085193P002 ES1000-NO.4-B7-X-75MM



Documents

Product Drawings

PIDG 22-16 22-18MIL R 1/4;TAPE

English

CAD Files

Customer View Model

ENG_CVM_CVM_2-31894-2_AE.2d_dxf.zip

English

3D PDF



3D

Customer View Model

ENG_CVM_CVM_2-31894-2_AE.3d_igs.zip

English

Customer View Model

ENG_CVM_CVM_2-31894-2_AE.3d_stp.zip

English

By downloading the CAD file I accept and agree to the **Terms and Conditions** of use.

Instruction Sheets

Instruction Sheet (U.S.)

English

Agency Approvals

UL Report

English