

MULTI-BEAM | MULTI-BEAM HD

TE Internal #: 2204426-1

PCB Mount Receptacle, Vertical, Board-to-Board, 23 Position, 2 mm

/ 6 mm [.079 in / .236 in] Centerline, Fully Shrouded, Gold (Au),

MULTI-BEAM HD

View on TE.com >



Connectors > PCB Connectors > PCB Headers & Receptacles











PCB Connector Type: PCB Mount Receptacle

PCB Mount Orientation: Vertical
Connector System: Board-to-Board

Number of Positions: 23

Number of Rows: 5

Features

Product Type Features

Mixed & Hybrid Header	Yes	
Connector Shape	Rectangular	
PCB Connector Type	PCB Mount Receptacle	
Connector System	Board-to-Board	
Header Type	Fully Shrouded	
Sealable	No	
Connector & Contact Terminates To	Printed Circuit Board	
Connector Product Type	Connector Assembly	
Configuration Features		
Number of Columns	11	
Number of Loaded Positions	23	
Number of Signal Positions	15	
Number of Power Positions	8	
PCB Mount Orientation	Vertical	



Number of Positions	23
Number of Rows	5
Electrical Characteristics	
Operating Voltage	60 VDC, 200 VDC
Body Features	
Primary Product Color	Black
Contact Features	
Contact Underplating Material	Nickel
Contact Underplating Material Thickness	1.27 μm[50 μin]
Contact Mating Area Plating Material Thickness	.076 μm[3 μin]
PCB Contact Termination Area Plating Material Thickness	2.54 – 5.08 μm[100 – 200 μin]
Contact Layout	Matrix
Contact Base Material	Copper Alloy
PCB Contact Termination Area Plating Material	Tin
Contact Mating Area Plating Material	Gold (Au)
Contact Type	Receptacle
Contact Current Rating (Max)	3.5 A, 78 A
Termination Features	
Termination Post & Tail Length	3.2 mm[.126 in]
Termination Method to PCB	Through Hole - Press-Fit
Mechanical Attachment	
Mating Alignment Type	Guide Post
PCB Mount Alignment Type	Hold-Down
PCB Mount Retention	Without
PCB Mount Alignment	With
Connector Mounting Type	Board Mount
Mating Alignment	With
Housing Features	
Housing Material	High Temperature Thermoplastic Glass- Filled
Centerline (Pitch)	2 mm, 6 mm[.079 in][.236 in]
Dimensions	



Row-to-Row Spacing	2 mm[.079 in]	
Connector Width	18.3 mm[.72 in]	
PCB Thickness (Recommended)	1.5 mm[.059 in]	
Connector Height	11.4 mm[.45 in]	
Connector Length	55.9 mm[2.2 in]	
Usage Conditions		
Operating Temperature (Max)	125 °C[257 °F]	
Operating Temperature Range	-40 – 125 °C[-40 – 257 °F]	

Operation/Application

	Circuit Application	Power & Signal
Ī	Industry Standards	

Industry Standards

UL Rating	Recognized
Glow Wire Rating	High Temperature Part - Not Glow Wire
UL Flammability Rating	UL 94V-0

Packaging Features

Packaging Quantity	21
Packaging Method	Tray

Product Compliance

For compliance documentation, visit the product page on TE.com>

EU RoHS Directive 2011/65/EU	Compliant
EU ELV Directive 2000/53/EC	Compliant
China RoHS 2 Directive MIIT Order No 32, 2016	No Restricted Materials Above Threshold
EU REACH Regulation (EC) No. 1907/2006	Current ECHA Candidate List: JAN 2025 (247) Candidate List Declared Against: JAN 2025 (247) Does not contain REACH SVHC
Halogen Content	Low Halogen - Br, Cl, F, I < 900 ppm per homogenous material. Also BFR/CFR/PVC Free
Solder Process Capability	Not reviewed for solder process capability

Product Compliance Disclaimer

This information is provided based on reasonable inquiry of our suppliers and represents our current actual knowledge based on the information they provided. This information is subject to change. The part numbers that TE has identified as




EU RoHS compliant have a maximum concentration of 0.1% by weight in homogenous materials for lead, hexavalent chromium, mercury, PBB, PBDE, DBP, BBP, DEHP, DIBP, and 0.01% for cadmium, or qualify for an exemption to these limits as defined in the Annexes of Directive 2011/65/EU (RoHS2). Finished electrical and electronic equipment products will be CE marked as required by Directive 2011/65/EU. Components may not be CE marked. Additionally, the part numbers that TE has identified as EU ELV compliant have a maximum concentration of 0.1% by weight in homogenous materials for lead, hexavalent chromium, and mercury, and 0.01% for cadmium, or qualify for an exemption to these limits as defined in the Annexes of Directive 2000/53/EC (ELV). Regarding the REACH Regulation, the information TE provides on SVHC in articles for this part number is based on the latest European Chemicals Agency (ECHA) 'Guidance on requirements for substances in articles' posted at this URL: https://echa.europa.eu/guidance-documents/guidance-on-reach

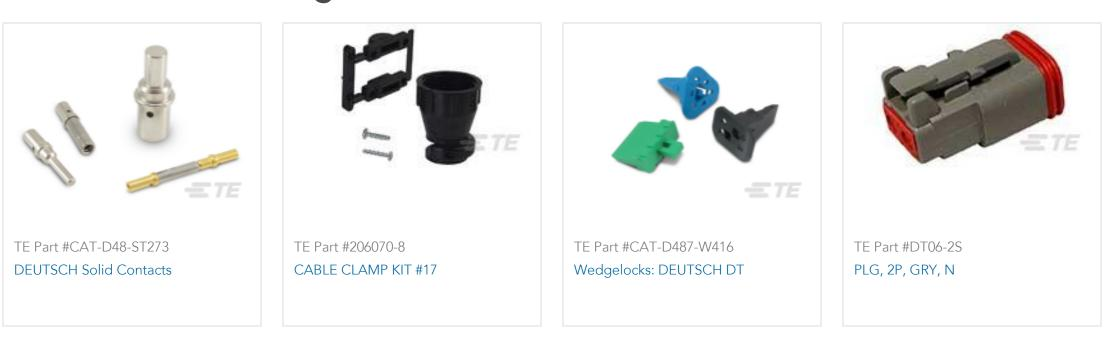
Compatible Parts



Also in the Series | MULTI-BEAM HD



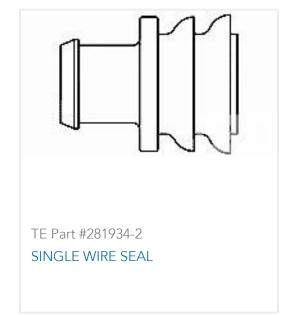
Customers Also Bought











Documents

Product Drawings

MULTI-BEAM HD VERTICAL REC. 15S+4P+4P

English

CAD Files

3D PDF

3D

Customer View Model

ENG_CVM_CVM_2204426-1_A.2d_dxf.zip

English

Customer View Model

ENG_CVM_CVM_2204426-1_A.3d_igs.zip

English

Customer View Model

ENG_CVM_CVM_2204426-1_A.3d_stp.zip

English

By downloading the CAD file I accept and agree to the **Terms and Conditions** of use.

Product Specifications

Application Specification

English

Agency Approvals

UL

English