Potter & Brumfield | Potter & Brumfield JWD Series


TE Internal #: 3-1393771-8

TE Internal Description: JWS-117-6=RELAY PER PRINT -DSS

View on TE.com >





Relays & Contactors > Electromechanical Relays











Relay & Contactor Type: Reed Relay

Current Type: **DC**

Coil Magnetic System: Monostable

Contact Arrangement: 2 Form C DPDT-CO

Contact Current Rating: .05 A

Features

Product Type Features

Relay & Contactor Type	Reed Relay
Configuration Features	
Relay Options	RF Rated
Contact Number of Poles	1
Coil Special Features	Coil Suppression Diode, UL Coil Insulation
Contact Arrangement	2 Form C DPDT-CO
Electrical Characteristics	
Contact Limiting Short-Time Current	.5 A
Contact Limiting Making Current	.5 A
Contact Limiting Continuous Current	.5 A
Contact Limiting Breaking Current	.5 A
Insulation Initial Dielectric Between Open Contacts	250 Vrms
Contact Switching Voltage (Max)	100 VDC
Contact Switching Load (Min)	10mA @ .01V
Coil Resistance	500 Ω



Insulation Initial Resistance	1000 ΜΩ
Contact Current Rating	.05 A
Coil Voltage Rating	5 VDC
Contact Voltage Rating	20 VDC
Coil Power Rating DC	.05 W
Insulation Initial Dielectric Between Contacts & Coil	500 Vrms
Signal Characteristics	
Isolation (HF Parameter)	-18dB @ 900MHz, -30dB @ 100MHz
Insertion Loss (HF Parameter)	12dB @ 100MHz, -1.9dB @ 900MHz
Body Features	
Product Weight	2.3 g[.0811 oz]
Enclosure Type	Flux Resistant Automatic Solder Capable & Washable
Contact Features	
Contact Material	Ruthenium
Termination Features	
Main Termination & Connection Type	Solder Pins
Coil Termination & Connection Type	Solder Pins
Mechanical Attachment	
Product Mount Type	Board Mount
Dimensions	
Product Width	6.6 mm[.26 in]
Product Length	20.32 mm[.8 in]
Product Height	7.8 mm[.307 in]
Usage Conditions	
Operating Temperature Range	-35 – 85 °C
Environmental Category of Protection	RTIII
Environmental Ambient Temperature (Max)	85 °C[85 °F]
Operation/Application	
Solder Process	Wave Solder Capable
Performance Type	High Sensitive
Current Type	DC



Coil Magnetic System	Monostable
Packaging Features	
Packaging Method	Box & Tray, Tray
Other	
Coil Power Rating Class	0 – .1 W
Contact Current Class	0 – 2 A
Environmental Ambient Temperature Class	70 – 85 °C
Height Class (Mechanical)	7 – 8 mm
Length Class (Mechanical)	20 – 25 mm
Width Class (Mechanical)	6 – 8 mm

Product Compliance

For compliance documentation, visit the product page on TE.com>

EU RoHS Directive 2011/65/EU	Compliant with Exemptions
EU ELV Directive 2000/53/EC	Not Yet Reviewed
China RoHS 2 Directive MIIT Order No 32, 2016	Restricted Materials Above Threshold
EU REACH Regulation (EC) No. 1907/2006	Current ECHA Candidate List: JAN 2025 (247) Candidate List Declared Against: JUN 2020 (209) Does not contain REACH SVHC
Halogen Content	BFR/CFR/PVC Free, but Br/Cl >900 ppm in other sources.
Solder Process Capability	Wave solder capable to 260°C

Product Compliance Disclaimer

This information is provided based on reasonable inquiry of our suppliers and represents our current actual knowledge based on the information they provided. This information is subject to change. The part numbers that TE has identified as EU RoHS compliant have a maximum concentration of 0.1% by weight in homogenous materials for lead, hexavalent chromium, mercury, PBB, PBDE, DBP, BBP, DEHP, DIBP, and 0.01% for cadmium, or qualify for an exemption to these limits as defined in the Annexes of Directive 2011/65/EU (RoHS2). Finished electrical and electronic equipment products will be CE marked as required by Directive 2011/65/EU. Components may not be CE marked. Additionally, the part numbers that TE has identified as EU ELV compliant have a maximum concentration of 0.1% by weight in homogenous materials for lead, hexavalent chromium, and mercury, and 0.01% for cadmium, or qualify for an exemption to these limits as defined in the Annexes of Directive 2000/53/EC (ELV). Regarding the REACH Regulation, the information TE provides on SVHC in articles for this part number is based on the latest European Chemicals Agency (ECHA) 'Guidance on requirements for substances in articles' posted at this URL: https://echa.europa.eu/guidance-documents/guidance-on-reach

Compatible Parts





Also in the Series

Customers Also Bought



















Documents

CAD Files

3D PDF

3D

Customer View Model ENG_CVM_CVM_3-1393771-8_O.2d_dxf.zip

English



Customer View Model

ENG_CVM_CVM_3-1393771-8_O.3d_igs.zip

English

Customer View Model

ENG_CVM_CVM_3-1393771-8_O.3d_stp.zip

English

By downloading the CAD file I accept and agree to the **Terms and Conditions** of use.

Datasheets & Catalog Pages

JWD/JWS Dual In-Line Package & Single In-Line Package Dry Reed Relays

English

Product Specifications

Definitions General Purpose Relays

English