


SPLICE

TE Internal #: 40552 Pigtail Splice / Thru Splice, Serrated, 3300 – 9000 CMA, Brass, 3 Serration, 3.86 mm [.152 in] Length, Reel, Open Barrel, SPLICE View on TE.com >

connectivity

Terminals & Splices > Splices



Splice Type: Pigtail Splice, Thru Splice

Sealable: No

Splice Features: Serrated

Wire Size: 3300 – 9000 CMA

Contact Base Material: Brass

Features

Product Type Features

Splice Type	Pigtail Splice, Thru Splice
Sealable	No
Compatible With Discrete Wire Type	Solid, Stranded
Wire Insulation Support Retention Type	Non-Insulation Support
Configuration Features	
Number of Serrations	3
Compatible With Wire & Cable Type	Discrete Wire
Body Features	
Product Weight	.229 g
Splice Features	Serrated
Contact Features	
Contact Base Material	Brass
Barrel Type	Open
Mechanical Attachment	

40552

Pigtail Splice / Thru Splice, Serrated, 3300 – 9000 CMA, Brass, 3 Serration, 3.86 mm [. 152 in] Length, Reel, Open Barrel, SPLICE



Wire Insulation Support	Without
Dimensions	
Wire Size	3300 – 9000 CMA
Terminal Material Thickness	.51 mm[.02 in]
Product Length	3.86 mm[.152 in]
Usage Conditions	
Insulation Option	Uninsulated
Operating Temperature Range	-40 - 110 °C[-40 - 230 °F]
Operation/Application	
Compatible With Wire Base Material	Copper
Industry Standards	
Government Qualified Splice	No
Packaging Features	
Packaging Quantity	30000
Packaging Method	Reel

Product Compliance

For compliance documentation, visit the product page on TE.com>

EU RoHS Directive 2011/65/EU	Compliant
EU ELV Directive 2000/53/EC	Compliant
China RoHS 2 Directive MIIT Order No 32, 2016	No Restricted Materials Above Threshold
EU REACH Regulation (EC) No. 1907/2006	Current ECHA Candidate List: JAN 2025 (247) Candidate List Declared Against: JAN 2025 (247) Does not contain REACH SVHC
Halogen Content	Low Halogen - Br, Cl, F, I < 900 ppm per homogenous material. Also BFR/CFR/PVC Free
Solder Process Capability	Not applicable for solder process capability

Product Compliance Disclaimer

This information is provided based on reasonable inquiry of our suppliers and represents our current actual knowledge based on the information they provided. This information is subject to change. The part numbers that TE has identified as EU RoHS compliant have a maximum concentration of 0.1% by weight in homogenous materials for lead, hexavalent chromium, mercury, PBB, PBDE, DBP, BBP, DEHP, DIBP, and 0.01% for cadmium, or qualify for an exemption to these limits as defined in the Annexes of Directive 2011/65/EU (RoHS2). Finished electrical and electronic equipment products will be CE marked as required by Directive 2011/65/EU. Components may not be CE marked. Additionally, the part

Pigtail Splice / Thru Splice, Serrated, 3300 – 9000 CMA, Brass, 3 Serration, 3.86 mm [. 152 in] Length, Reel, Open Barrel, SPLICE



numbers that TE has identified as EU ELV compliant have a maximum concentration of 0.1% by weight in homogenous materials for lead, hexavalent chromium, and mercury, and 0.01% for cadmium, or qualify for an exemption to these limits as defined in the Annexes of Directive 2000/53/EC (ELV). Regarding the REACH Regulation, the information TE provides on SVHC in articles for this part number is based on the latest European Chemicals Agency (ECHA) 'Guidance on requirements for substances in articles' posted at this URL: https://echa.europa.eu/guidance-documents/guidance-onreach

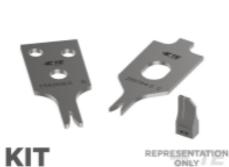
Compatible Parts



TE Part # 4150059-1 OCEAN-2.0-APPLICATOR-E-140F-SEM



TE Part # 4150059-2 OCEAN-2.0-APPLICATOR-E-140F-SEA



KIT

TE Part # 7-4150059-7 OCEAN_2.0_SPARE_PART_KIT-140F



TE Part # 160660-2 SPLICE 22-18 AWG .013 TPBR




TE Part # 140723-2 SPLICE 22-16 AWG .02 TPBR

Also in the Series | SPLICE



Customers Also Bought



40552

Pigtail Splice / Thru Splice, Serrated, 3300 – 9000 CMA, Brass, 3 Serration, 3.86 mm [. 152 in] Length, Reel, Open Barrel, SPLICE







Documents

Product Drawings SPLICE 3300 TO 9000 CMA TPBR

English

CAD Files 3D PDF

3D

Customer View Model ENG_CVM_CVM_40552_BB_c-40552-bb.2d_dxf.zip

English

Customer View Model

ENG_CVM_CVM_40552_BB_c-40552-bb.3d_igs.zip

English

Customer View Model

ENG_CVM_CVM_40552_BB_c-40552-bb.3d_stp.zip

English

By downloading the CAD file I accept and agree to the **Terms and Conditions** of use.

Product Specifications Application Specification

English

Agency Approvals CSA Certificate

English