

TE Internal #: 41711

Closed Ring Tongue Terminal, 22 – 18 AWG, M6 Stud, 6.73 mm [.

265 in] Stud Diameter, Open Barrel, Straight, Tin Plating,

Uninsulated

View on TE.com >



Terminals & Splices > Ring Terminals











Ring Terminal Product Type: Closed Ring Tongue Terminal

Wire Size: **642 – 1624 CMA**

Stud Size: M6

Features

Product Type Features

Shape Description	Circular/Oval
Ring Terminal Product Type	Closed Ring Tongue Terminal
Stud Size	M6
Sealable	No
Compatible With Discrete Wire Type	Stranded
Wire Insulation Support Retention Type	Insulation Support
Configuration Features	
Number of Holes	1
Body Features	
Product Weight	.917 g
Contact Features	
Contact Base Material	Brass
Barrel Type	Open
Terminal Orientation	Straight
Terminal Plating Material	Tin

Nickel

Contact Underplating Material



Mechanical Attachment

Wire Insulation Support	With
Dimensions	
	.07 in
Wire Size	642 – 1624 CMA
Stud Diameter	6.73 mm[.265 in]
Tongue Thickness	.76 mm[.03 in]
Product Length	24.89 mm[.98 in]
Barrel Inside Diameter	1.01 mm, 1.9 mm[.04 in][.075 in]
Compatible Insulation Diameter (Max)	2.79 mm[.11 in]
Compatible Insulation Diameter Range	1.78 – 2.79 mm[.07 – .11 in]
Usage Conditions	
Insulation Option	Uninsulated
Operating Temperature Range	-40 - 110 °C[-40 - 230 °F]
Operating Temperature Range Operation/Application	-40 - 110 °C[-40 - 230 °F]
	-40 – 110 °C[-40 – 230 °F] Copper
Operation/Application	
Operation/Application Compatible With Wire Base Material	
Operation/Application Compatible With Wire Base Material Industry Standards	Copper
Operation/Application Compatible With Wire Base Material Industry Standards Government Qualified Terminal	Copper

Product Compliance

For compliance documentation, visit the product page on TE.com>

EU RoHS Directive 2011/65/EU	Compliant
EU ELV Directive 2000/53/EC	Compliant
China RoHS 2 Directive MIIT Order No 32, 2016	No Restricted Materials Above Threshold
EU REACH Regulation (EC) No. 1907/2006	Current ECHA Candidate List: JAN 2025 (247) Candidate List Declared Against: JAN 2025 (247) Does not contain REACH SVHC
Halogen Content	Low Halogen - Br, Cl, F, I < 900 ppm per homogenous material. Also BFR/CFR/PVC



Free

Solder Process Capability

Not applicable for solder process capability

Product Compliance Disclaimer

This information is provided based on reasonable inquiry of our suppliers and represents our current actual knowledge based on the information they provided. This information is subject to change. The part numbers that TE has identified as EU RoHS compliant have a maximum concentration of 0.1% by weight in homogenous materials for lead, hexavalent chromium, mercury, PBB, PBDE, DBP, BBP, DEHP, DIBP, and 0.01% for cadmium, or qualify for an exemption to these limits as defined in the Annexes of Directive 2011/65/EU (RoHS2). Finished electrical and electronic equipment products will be CE marked as required by Directive 2011/65/EU. Components may not be CE marked. Additionally, the part numbers that TE has identified as EU ELV compliant have a maximum concentration of 0.1% by weight in homogenous materials for lead, hexavalent chromium, and mercury, and 0.01% for cadmium, or qualify for an exemption to these limits as defined in the Annexes of Directive 2000/53/EC (ELV). Regarding the REACH Regulation, the information TE provides on SVHC in articles for this part number is based on the latest European Chemicals Agency (ECHA) 'Guidance on requirements for substances in articles' posted at this URL: https://echa.europa.eu/guidance-documents/guidance-on-reach

Compatible Parts



TE Part # 160548-2 RING TONGUE 22-20 AWG .0120 X . 290 PTPBR







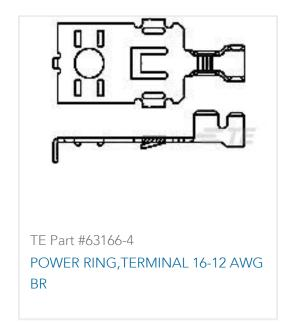


Customers Also Bought

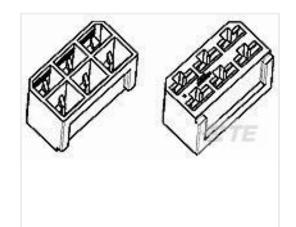








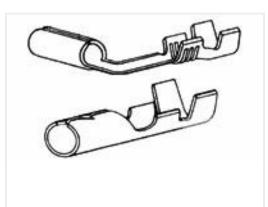




TE Part #1-480281-0 FF 250 REC HSG 6P NYLON BLACK



TE Part #794714-1 06P UMNL CAP HSG NATL,PAN MNT



TE Part #42142-2 SHUR PLUG TERMINAL 18-14 AWG BR





TE Part #61397-1 RING TERMINAL CRIMP 18-14 AWG TPBR TE Part #CV08194001 VERSAFLEX-FR-UL-1/4-09-SP

Documents

Product Drawings

RING TERMINAL 22-18 AWG TPBR

English

CAD Files

3D PDF

3D

Customer View Model

ENG_CVM_CVM_41711_AA_c-41711-aa.2d_dxf.zip

English

Customer View Model

ENG_CVM_CVM_41711_AA_c-41711-aa.3d_igs.zip

English

Customer View Model

ENG_CVM_CVM_41711_AA_c-41711-aa.3d_stp.zip

English

By downloading the CAD file I accept and agree to the **Terms and Conditions** of use.

Product Specifications

Application Specification

English

Agency Approvals

UL Report

English