TE Internal #: 42863-2

Closed Ring Tongue Terminal, 12 – 10 AWG, #8 / M4 Stud, 4.34

mm [.17 in] Stud Diameter, Open Barrel, Straight, Tin Plating,

Uninsulated

View on TE.com >



Terminals & Splices > Ring Terminals











Ring Terminal Product Type: Closed Ring Tongue Terminal

Wire Size: **6529 – 10382 CMA** 

Stud Size: #8, M4

## **Features**

#### **Product Type Features**

Product Type Features	
Shape Description	Circular/Oval
Ring Terminal Product Type	Closed Ring Tongue Terminal
Stud Size	#8, M4
Sealable	No
Compatible With Discrete Wire Type	Stranded
Wire Insulation Support Retention Type	Insulation Support
Configuration Features	
Number of Holes	1
Body Features	
Product Weight	1.896 g
Contact Features	
Contact Base Material	Brass
Barrel Type	Open
Terminal Orientation	Straight
Terminal Plating Material	Tin

None

Contact Underplating Material



### Mechanical Attachment

Wire Insulation Support	With
Dimensions	
	.17 in
Wire Size	6529 – 10382 CMA
Stud Diameter	4.34 mm[.17 in]
Tongue Thickness	1.02 mm[.04 in]
Product Length	23.37 mm[.92 in]
Barrel Inside Diameter	2.54 mm, 4.82 mm[.1 in][.19 in]
Compatible Insulation Diameter (Max)	5.33 mm[.21 in]
Compatible Insulation Diameter Range	4.32 – 5.33 mm[.17 – .21 in]
Usage Conditions	
Insulation Option	Uninsulated
Operation/Application	
Compatible With Wire Base Material	Copper
Industry Standards	
Government Qualified Terminal	No
Packaging Features	
Packaging Quantity	3000
Packaging Method	Strip/Reel

## **Product Compliance**

For compliance documentation, visit the product page on TE.com>

EU RoHS Directive 2011/65/EU	Compliant
EU ELV Directive 2000/53/EC	Compliant
China RoHS 2 Directive MIIT Order No 32, 2016	No Restricted Materials Above Threshold
EU REACH Regulation (EC) No. 1907/2006	Current ECHA Candidate List: JAN 2025 (247) Candidate List Declared Against: JAN 2025 (247) Does not contain REACH SVHC
Halogen Content	Low Halogen - Br, Cl, F, I < 900 ppm per homogenous material. Also BFR/CFR/PVC Free



### Solder Process Capability

### Not applicable for solder process capability

#### Product Compliance Disclaimer

This information is provided based on reasonable inquiry of our suppliers and represents our current actual knowledge based on the information they provided. This information is subject to change. The part numbers that TE has identified as EU RoHS compliant have a maximum concentration of 0.1% by weight in homogenous materials for lead, hexavalent chromium, mercury, PBB, PBDE, DBP, BBP, DEHP, DIBP, and 0.01% for cadmium, or qualify for an exemption to these limits as defined in the Annexes of Directive 2011/65/EU (RoHS2). Finished electrical and electronic equipment products will be CE marked as required by Directive 2011/65/EU. Components may not be CE marked. Additionally, the part numbers that TE has identified as EU ELV compliant have a maximum concentration of 0.1% by weight in homogenous materials for lead, hexavalent chromium, and mercury, and 0.01% for cadmium, or qualify for an exemption to these limits as defined in the Annexes of Directive 2000/53/EC (ELV). Regarding the REACH Regulation, the information TE provides on SVHC in articles for this part number is based on the latest European Chemicals Agency (ECHA) 'Guidance on requirements for substances in articles' posted at this URL: https://echa.europa.eu/guidance-documents/guidance-onreach

# Compatible Parts




TE Part # 2150286-2 OCEAN\_2.0\_Applicator-E-180F300F-



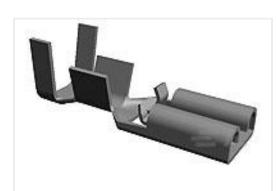
TE Part # 61844-1 RING TERMINAL 12-10 AWG .0395X. 650 TPCU




TE Part # 7-2150286-7 OCEAN\_2.0\_Applicator-E-180F300F



# Customers Also Bought



TE Part #1217113-1 PL 187 TERMINAL RECEPTACLE 22-18 AWG BR



TE Part #9-2176370-4 RQ 0603 4K02 0.1% 10PPM 5K RL



















TE Part #2400593-1 8POS,0.64 SERIES,REC HSG ASSY, UNSLD

### **Documents**

### **Product Drawings**

RING CRIMP 12-10 AWG TPBR

English

#### **CAD Files**

3D PDF

3D

**Customer View Model** 

ENG\_CVM\_CVM\_42863-2\_L\_c-42863-2-l.2d\_dxf.zip

English

**Customer View Model** 

ENG\_CVM\_CVM\_42863-2\_L\_c-42863-2-l.3d\_igs.zip

English

**Customer View Model** 

ENG\_CVM\_CVM\_42863-2\_L\_c-42863-2-l.3d\_stp.zip

English

By downloading the CAD file I accept and agree to the **Terms and Conditions** of use.

## **Product Specifications**

**Engineering Report** 

English

## Agency Approvals

**UL Report** 

English