

### Z-PACK | Z-PACK Future Bus+

TE Internal #: 5223008-2

60 Position Backplane Connector Housing, Board-to-Board, 5 Row,

12 Column, Housing for Female Terminals, Sealable, Z-PACK

Future Bus+

View on TE.com >





Connectors > PCB Connectors > Backplane Connectors > Backplane Connector Housings











Number of Positions: 60

Connector System: Board-to-Board

Row-to-Row Spacing: 2 mm

Number of Rows: 5

Number of Columns: 12

### **Features**

## **Product Type Features**

Connector System	Board-to-Board
Connector & Housing Type	Housing for Female Terminals
Sealable	Yes
Connector & Contact Terminates To	Printed Circuit Board
Configuration Features	
Number of Positions	60
Number of Rows	5
Number of Columns	12
Contact Features	
Contact Current Rating (Max)	1 A
Mechanical Attachment	
Connector Mounting Type	Board Mount

**Housing Features** 



Centerline (Pitch)	2 mm
Dimensions	
Row-to-Row Spacing	2 mm
Usage Conditions	
Operating Temperature Range	-67 – 257 °C[-67 – 257 °F]
Operation/Application	
Circuit Application	Signal

# **Product Compliance**

For compliance documentation, visit the product page on TE.com>

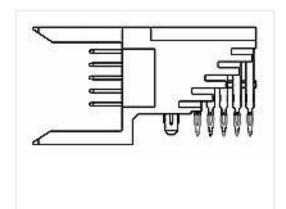
EU RoHS Directive 2011/65/EU	Compliant
EU ELV Directive 2000/53/EC	Compliant
China RoHS 2 Directive MIIT Order No 32, 2016	No Restricted Materials Above Threshold
EU REACH Regulation (EC) No. 1907/2006	Current ECHA Candidate List: JAN 2025 (247) Candidate List Declared Against: JAN 2025 (247) Does not contain REACH SVHC
Halogen Content	Low Halogen - Br, Cl, F, I < 900 ppm per homogenous material. Also BFR/CFR/PVC Free
Solder Process Capability	Not applicable for solder process capability

### Product Compliance Disclaimer

This information is provided based on reasonable inquiry of our suppliers and represents our current actual knowledge based on the information they provided. This information is subject to change. The part numbers that TE has identified as EU RoHS compliant have a maximum concentration of 0.1% by weight in homogenous materials for lead, hexavalent chromium, mercury, PBB, PBDE, DBP, BBP, DEHP, DIBP, and 0.01% for cadmium, or qualify for an exemption to these limits as defined in the Annexes of Directive 2011/65/EU (RoHS2). Finished electrical and electronic equipment products will be CE marked as required by Directive 2011/65/EU. Components may not be CE marked. Additionally, the part numbers that TE has identified as EU ELV compliant have a maximum concentration of 0.1% by weight in homogenous materials for lead, hexavalent chromium, and mercury, and 0.01% for cadmium, or qualify for an exemption to these limits as defined in the Annexes of Directive 2000/53/EC (ELV). Regarding the REACH Regulation, the information TE provides on SVHC in articles for this part number is based on the latest European Chemicals Agency (ECHA) 'Guidance on requirements for substances in articles' posted at this URL: https://echa.europa.eu/guidance-documents/guidance-on-reach

# Compatible Parts

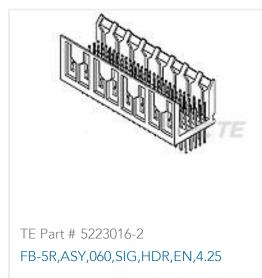




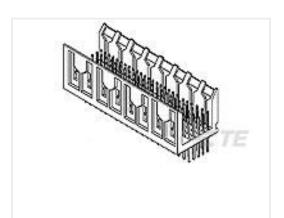
TE Part # 5223524-2 2MMFB,5R,ASY,060,SIG,HDR,EN



TE Part # 5223002-2 FB-5R,ASY,060,SIG,HDR,EN,4.25







TE Part # 5223010-2 FB-FR,ASY,060,SIG,HDR,SL,4.25




# Also in the Series | Z-PACK Future Bus+






Receptacles(14)

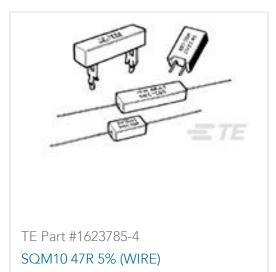






# Customers Also Bought





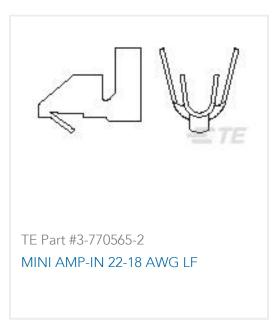


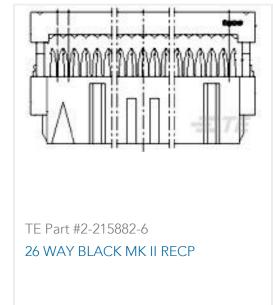
















### **Documents**

## **Product Drawings**

FB-5R,ASY,060,SIG,REC,EN,3.55

English

#### **CAD Files**

3D PDF

3D

**Customer View Model** 

ENG\_CVM\_CVM\_5223008-2\_B.2d\_dxf.zip

English

**Customer View Model** 

ENG\_CVM\_CVM\_5223008-2\_B.3d\_igs.zip

English

**Customer View Model** 

ENG\_CVM\_CVM\_5223008-2\_B.3d\_stp.zip

English

By downloading the CAD file I accept and agree to the **Terms and Conditions** of use.

# **Product Specifications**

**Application Specification** 

English

# **Agency Approvals**

**UL Report** 

English