TE Internal #: 5406514-2

Single Port, 1 x 1, Low Profile, RJ Type Jacks & Plugs, Jack, Inverted

- Latch Up, Right Angle, Cat 3, Surface Mount, Side Entry, RJ25

Connectors


View on TE.com >




Connectors > Modular Jacks & Plugs > RJ25 Connectors











Port Configuration: Single Port
Port Matrix Configuration: 1 x 1

Connector Profile: Low

Modular Jacks & Plugs Products: RJ Type Jacks & Plugs

Connector Contact Density: Standard

## **Features**

# Product Type Features

Grounding Options	None
Connector & Contact Terminates To	Printed Circuit Board
Connector Product Type	Connector Assembly
Connector System	Cable-to-Board
Modular Jacks & Plugs Products	RJ Type Jacks & Plugs
Modular Connector Style	Jack

# **Configuration Features**

Number of Positions	6
Port Configuration	Single Port
Port Matrix Configuration	1 x 1
Connector Contact Density	Standard
PCB Mount Orientation	Right Angle
Number of Loaded Positions	6

# **Body Features**



Connector Profile	Low
Modular Jack Latch Orientation	Inverted - Latch Up
	inverted - Laten op
Contact Features	
Contact Underplating Material	Nickel
Contact Base Material	Copper Alloy
Contact Mating Area Plating Material	Gold (Au)
Contact Current Rating (Max)	1.5 A
PCB Contact Termination Area Plating Material	Tin
Termination Features	
Termination Method to PCB	Surface Mount
Mechanical Attachment	
Mating Alignment	Without
Connector Mounting Type	Board Mount
Panel Mount Feature	With
Housing Features	
Mating Entry Location	Side
Housing Color	Gray
Housing Material	High Temperature Thermoplastic
Centerline (Pitch)	1.02 mm[.04 in]
Dimensions	
Connector Height	12.95 mm[.51 in]
PCB Thickness (Recommended)	1.6 mm[.063 in]
Usage Conditions	
Operating Temperature Range	-40 – 70 °C[-40 – 158 °F]
Operation/Application	
Circuit Application	Signal
Shielded	No
Industry Standards	
Performance Category	Cat 3
UL Flammability Rating	UL 94V-0
Packaging Features	



Packaging Method	Tape Mounted on Reel
Packaging Quantity	200

## **Product Compliance**

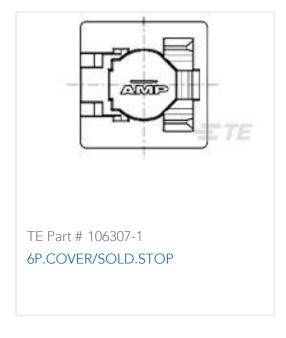
For compliance documentation, visit the product page on TE.com>

EU RoHS Directive 2011/65/EU	Compliant
EU ELV Directive 2000/53/EC	Compliant
China RoHS 2 Directive MIIT Order No 32, 2016	No Restricted Materials Above Threshold
EU REACH Regulation (EC) No. 1907/2006	Current ECHA Candidate List: JAN 2025 (247) Candidate List Declared Against: JAN 2025 (247) Does not contain REACH SVHC
Halogen Content	Not Low Halogen - contains Br or Cl > 900 ppm.
Solder Process Capability	Reflow solder capable to 245°C

#### Product Compliance Disclaimer

This information is provided based on reasonable inquiry of our suppliers and represents our current actual knowledge based on the information they provided. This information is subject to change. The part numbers that TE has identified as EU RoHS compliant have a maximum concentration of 0.1% by weight in homogenous materials for lead, hexavalent chromium, mercury, PBB, PBDE, DBP, BBP, DEHP, DIBP, and 0.01% for cadmium, or qualify for an exemption to these limits as defined in the Annexes of Directive 2011/65/EU (RoHS2). Finished electrical and electronic equipment products will be CE marked as required by Directive 2011/65/EU. Components may not be CE marked. Additionally, the part numbers that TE has identified as EU ELV compliant have a maximum concentration of 0.1% by weight in homogenous materials for lead, hexavalent chromium, and mercury, and 0.01% for cadmium, or qualify for an exemption to these limits as defined in the Annexes of Directive 2000/53/EC (ELV). Regarding the REACH Regulation, the information TE provides on SVHC in articles for this part number is based on the latest European Chemicals Agency (ECHA) 'Guidance on requirements for substances in articles' posted at this URL: https://echa.europa.eu/guidance-documents/guidance-on-reach

# **Compatible Parts**



# **Customers Also Bought**



















TE Part #2267759-2 03 MTE HDR SRRA SMT.100CL w /kapton dot

### **Documents**

### **Product Drawings**

MJ,RJ11,SMT,6/6,GRAY,13"REEL

English

### **CAD Files**

**Customer View Model** 

ENG\_CVM\_CVM\_5406514-2\_C.2d\_dxf.zip

English

3D PDF

3D

**Customer View Model** 

ENG\_CVM\_CVM\_5406514-2\_C.3d\_igs.zip

English

**Customer View Model** 

ENG\_CVM\_CVM\_5406514-2\_C.3d\_stp.zip

English

By downloading the CAD file I accept and agree to the  $\pmb{\mathsf{Terms}}$  and  $\pmb{\mathsf{Conditions}}$  of use.

Datasheets & Catalog Pages



# 82066 - Modular Jacks and MRJ21 Product catalog - Single Port Modular Jacks section

English

**Product Specifications** 

**Application Specification** 

English

**Application Specification** 

English

Agency Approvals

**UL Report** 

English