


#### Micro-MaTch | Micro-MaTch Industrial

TE Internal #: 8-215079-6 Board-to-Board / Wire-to-Board, 16 Position, 1.27 mm [.05 in] Centerline, Vertical, Micro-MaTch Industrial, Ribbon Cable Connectors

#### View on TE.com >



Female-on-Board Connector, Top Entry



Connector System: Board-to-Board, Wire-to-Board Number of Positions: 16 Centerline (Pitch): 1.27 mm [.05 in ] PCB Mount Retention: With PCB Mount Retention Type: Kinked Solder Tails

### All Female-on-Board Connector, Top Entry (67)

## Features

### **Product Type Features**

Connector Product Type



Connector Assembly

Ribbon Cable Connector Type	Female-on-Board	
Ribbon Cable Connector Header Type	Shrouded	
Connector System	Board-to-Board, Wire-to-Board	
Connector & Housing Type	Receptacle	
Connector & Contact Terminates To	Printed Circuit Board	
Configuration Features		
Number of Positions	16	
PCB Mount Orientation	Vertical	
Number of Rows	2	
Electrical Characteristics		
Operating Voltage	100 VDC	
Insulation Resistance	1000 MΩ	
Body Features		
Daisy Chain	Without	
Primary Product Color	Red	

Board-to-Board / Wire-to-Board, 16 Position, 1.27 mm [.05 in] Centerline, Vertical, Micro-MaTch Industrial, Ribbon Cable Connectors



Connector Profile	Standard	
Contact Features		
Contact Underplating Material	Nickel	
PCB Contact Termination Area Plating Material Finish	Matte	
Contact Mating Area Plating Material Thickness	3 – 5 μm[118.11 – 196.85 μin]	
Contact Shape & Form	Dual Beam	
PCB Contact Termination Area Plating Material Thickness	3 – 5 μm[118.11 – 196.85 μin]	
Contact Mating Area Plating Material	Tin (Sn)	
Contact Base Material	Phosphor Bronze	
PCB Contact Termination Area Plating Material	Tin	
Contact Type	Socket	
Contact Current Rating (Max)	1 A	
Termination Features		
Rectangular Termination Post & Tail Width	.5 mm[.02 in]	
Rectangular Termination Post & Tail Thickness	.25 mm[.01 in]	
Termination Post & Tail Length	3.1 mm[.122 in]	
Termination Method to PCB	Through Hole - Solder	

## Mechanical Attachment

Contact Retention Type Within Housing	Press-Fit	
Mating Alignment	With	
PCB Mount Alignment	Without	
PCB Mount Retention	With	
PCB Mount Retention Type	Kinked Solder Tails	
Mating Retention	With	
Mating Retention Type	Contact Friction	
Connector Mounting Type	Board Mount	
Housing Features		
Mating Entry Location	Тор	
Housing Material	PBT GF	
Centerline (Pitch)	1.27 mm[.05 in]	
Dimensions		
PCB Thickness (Recommended)	1.6 mm[.062 in]	

Board-to-Board / Wire-to-Board, 16 Position, 1.27 mm [.05 in] Centerline, Vertical, Micro-MaTch Industrial, Ribbon Cable Connectors



Connector Height	4 mm[.16 in]	
Connector Length	22.4 mm[.881 in]	
Row-to-Row Spacing	2 mm[.059 in]	
Usage Conditions		
Operating Temperature Range	-40 – 105 °C[-40 – 221 °F]	
Operation/Application		
Solder Process Feature	Board Standoff	
Circuit Application	Signal	
Industry Standards		
Compatible With Agency/Standards Products	UL	
UL Rating	Recognized	
UL Flammability Rating	UL 94V-0	
Compatible With Approved Standards Products	UL E28476	
Packaging Features		
Packaging Quantity	250	
Packaging Method	Box & Carton	

## Product Compliance

#### For compliance documentation, visit the product page on TE.com>

EU RoHS Directive 2011/65/EU	Compliant	
EU ELV Directive 2000/53/EC	Compliant	
China RoHS 2 Directive MIIT Order No 32, 2016	No Restricted Materials Above Threshold	
EU REACH Regulation (EC) No. 1907/2006	Current ECHA Candidate List: JAN 2025 (247) Candidate List Declared Against: JAN 2025 (247) Does not contain REACH SVHC	
Halogen Content	Not Low Halogen - contains Br or Cl > 900 ppm.	
Solder Process Capability	Wave solder capable to 265°C	

#### Product Compliance Disclaimer

This information is provided based on reasonable inquiry of our suppliers and represents our current actual knowledge based on the information they provided. This information is subject to change. The part numbers that TE has identified as EU RoHS compliant have a maximum concentration of 0.1% by weight in homogenous materials for lead, hexavalent chromium, mercury, PBB, PBDE, DBP, BBP, DEHP, DIBP, and 0.01% for cadmium, or qualify for an exemption to these limits as defined in the Annexes of Directive 2011/65/EU (RoHS2). Finished electrical and electronic equipment products

Board-to-Board / Wire-to-Board, 16 Position, 1.27 mm [.05 in] Centerline, Vertical, Micro-MaTch Industrial, Ribbon Cable Connectors



will be CE marked as required by Directive 2011/65/EU. Components may not be CE marked. Additionally, the part numbers that TE has identified as EU ELV compliant have a maximum concentration of 0.1% by weight in homogenous materials for lead, hexavalent chromium, and mercury, and 0.01% for cadmium, or qualify for an exemption to these limits as defined in the Annexes of Directive 2000/53/EC (ELV). Regarding the REACH Regulation, the information TE provides on SVHC in articles for this part number is based on the latest European Chemicals Agency (ECHA) 'Guidance on requirements for substances in articles' posted at this URL: https://echa.europa.eu/guidance-documents/guidance-onreach

# **Compatible Parts**






TE Part # 1-338095-6 MICRO-MATCH COSI HSG

# Also in the Series | Micro-MaTch Industrial

	A Carton of the second of the		
Board-In Connectors(20)	Connector Contacts(4)	Insertion & Extraction Tools(1)	Pluggable I/O Cable Assemblies(52)




## **Customers Also Bought**

**&** For support call+1 800 522 6752

Board-to-Board / Wire-to-Board, 16 Position, 1.27 mm [.05 in] Centerline, Vertical, Micro-MaTch Industrial, Ribbon Cable Connectors







## Documents

Product Drawings MICRO-MATCH FOB.16P

English

CAD Files

3D PDF

3D

Customer View Model

ENG\_CVM\_CVM\_8-215079-6\_T.2d\_dxf.zip

English

Customer View Model ENG\_CVM\_CVM\_8-215079-6\_T.3d\_igs.zip

English

Customer View Model

ENG\_CVM\_CVM\_8-215079-6\_T.3d\_stp.zip

English

By downloading the CAD file I accept and agree to the **Terms and Conditions** of use.

Datasheets & Catalog Pages

**C** For support call+1 800 522 6752

Board-to-Board / Wire-to-Board, 16 Position, 1.27 mm [.05 in] Centerline, Vertical, Micro-MaTch Industrial, Ribbon Cable Connectors



Micro-MaTch Catalog

English

Ribbon Cable Interconnect Solutions

English

Centerline Micro-Match Connector Series

English

Product Specifications

**Product Specification** 

English

Agency Approvals UL Report

English